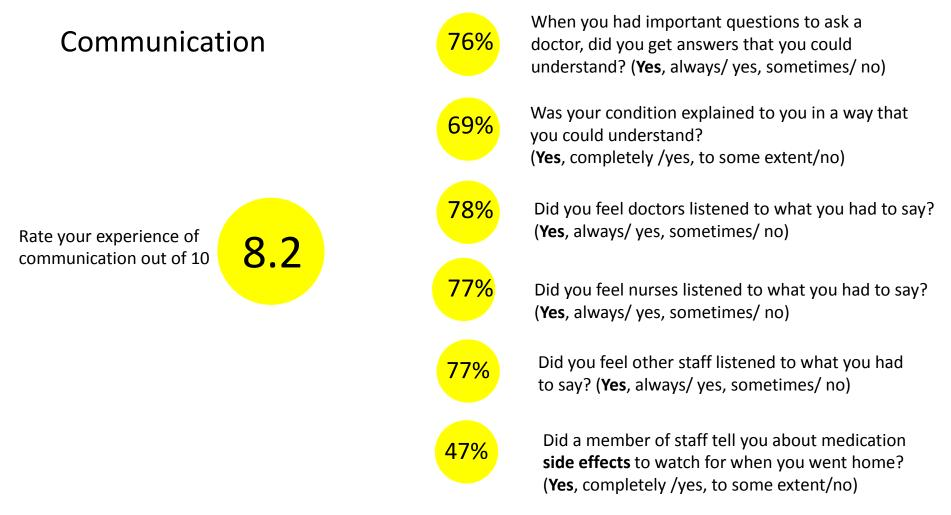
Patient experience results

Response rate 24%



Response rate 24%

Percentage in highest category*

<mark>66%</mark>

Were you involved as much as you wanted to be in decisions about your care and treatment? (Yes, definitely /yes, to some extent/no)

Rate your experience of partnership out of 10

Partnership





Did the hospital staff include your family/whanau or someone close to you in discussions about your care? (Yes, always/ yes, sometimes/ no)

Response rate 24%

Percentage in highest category*



Were you given conflicting information by different staff members, e.g. one staff member would tell you one thing and then another would tell you something different? (No/yes, sometimes/yes, always)

Rate your experience of coordination out of 10

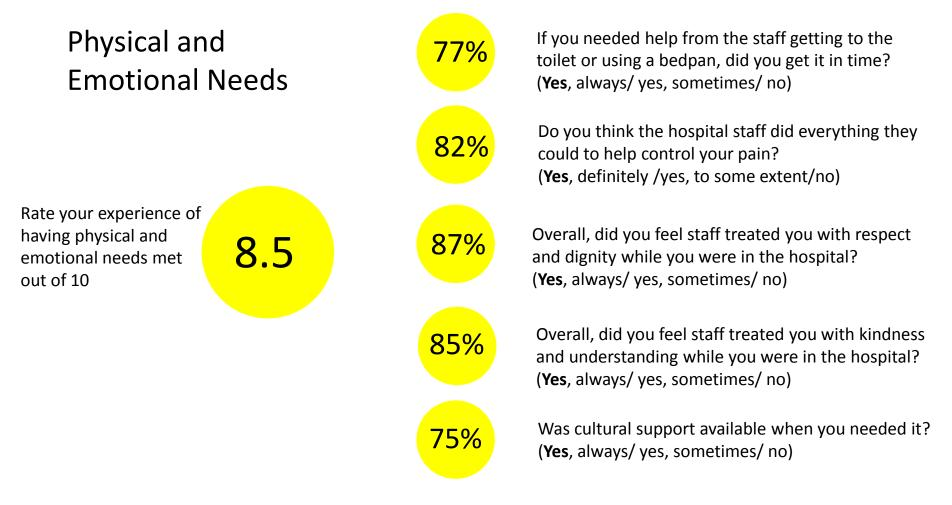
Coordination





Do you feel you received enough information from the hospital on how to manage your condition after your discharge? (Yes, definitely /yes, to some extent/no)

Response rate 24%



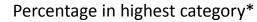
Response rate 24%

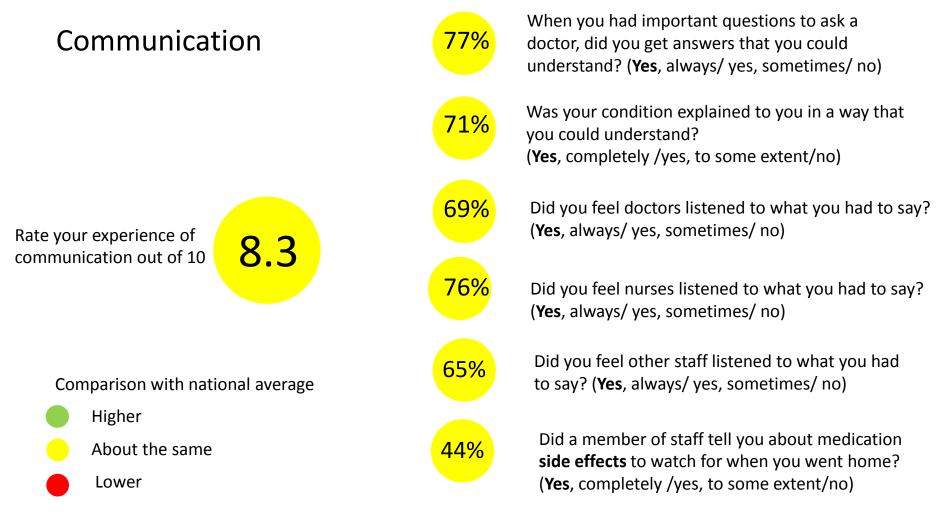
Percentage in highest category*

Additional questions



Response rate 16%





Response rate 16 %

Percentage in highest category*

63%

Were you involved as much as you wanted to be in decisions about your care and treatment? (Yes, definitely /yes, to some extent/no)

Rate your experience of partnership out of 10

Partnership



Comparison with national average

Higher

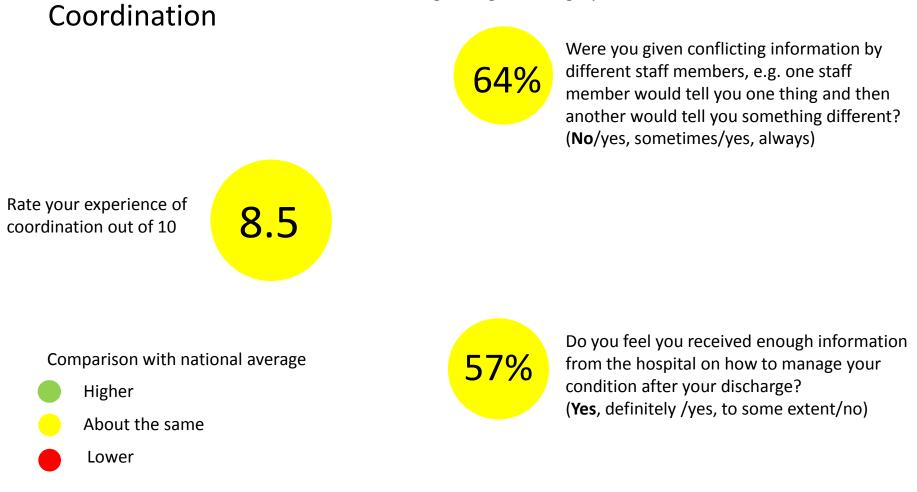
About the same

Lower

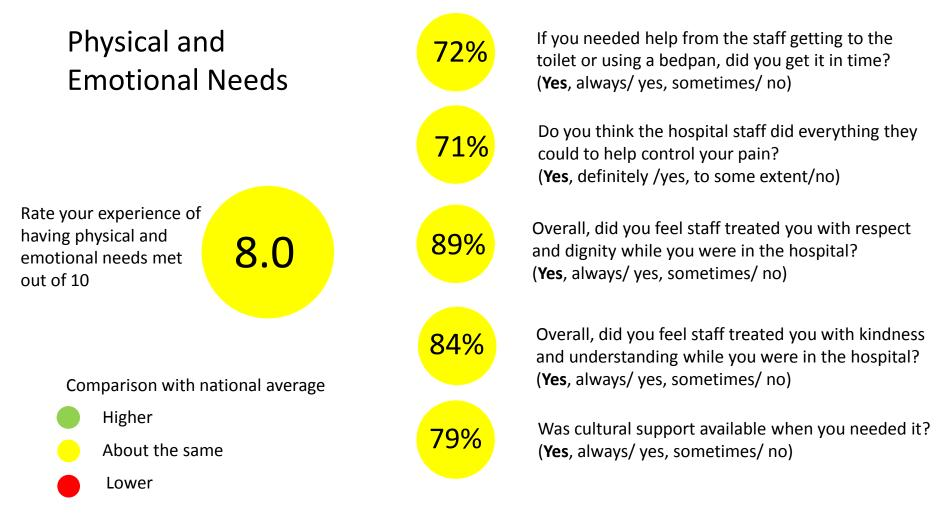


Did the hospital staff include your family/whanau or someone close to you in discussions about your care? (Yes, always/ yes, sometimes/ no)


Response rate 16 %



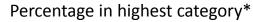
Response rate 16%

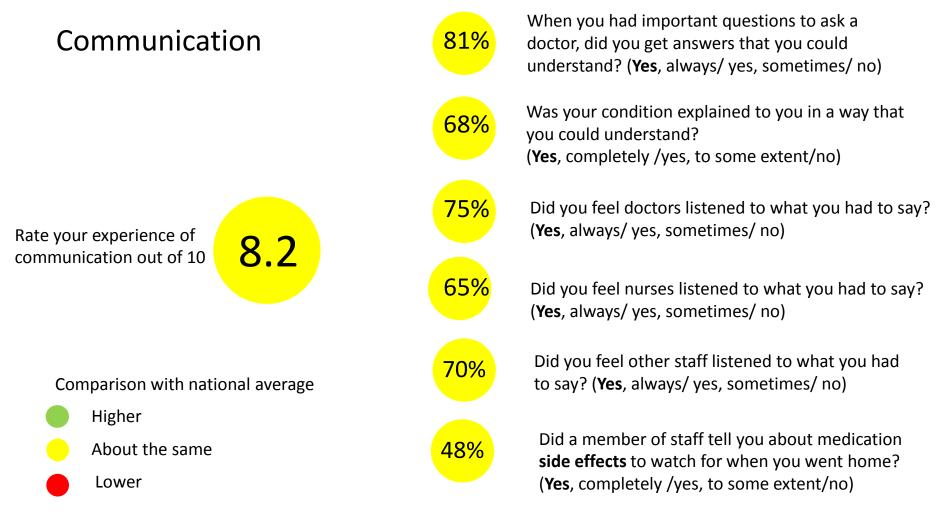


Response rate 16 %



Response rate 20%





Response rate 20%

Percentage in highest category*

<mark>59%</mark>

Were you involved as much as you wanted to be in decisions about your care and treatment? (Yes, definitely /yes, to some extent/no)

Rate your experience of partnership out of 10

Partnership



Comparison with national average

Higher

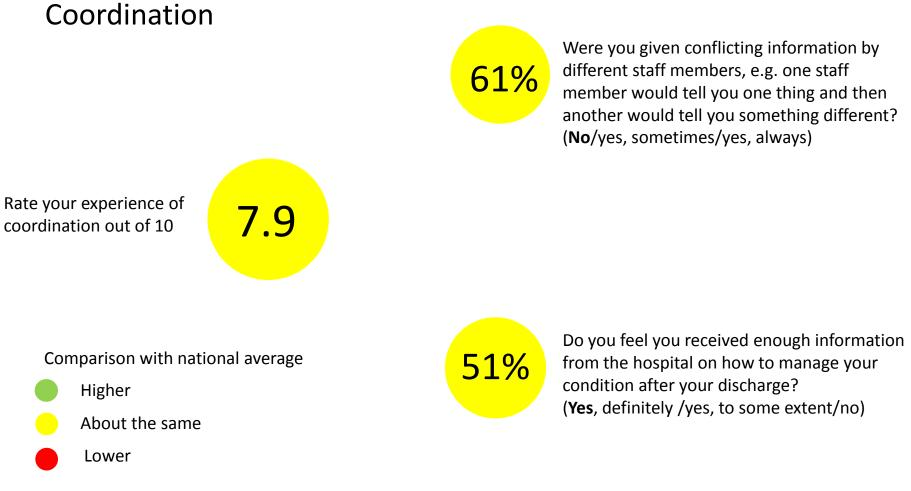
About the same

Lower

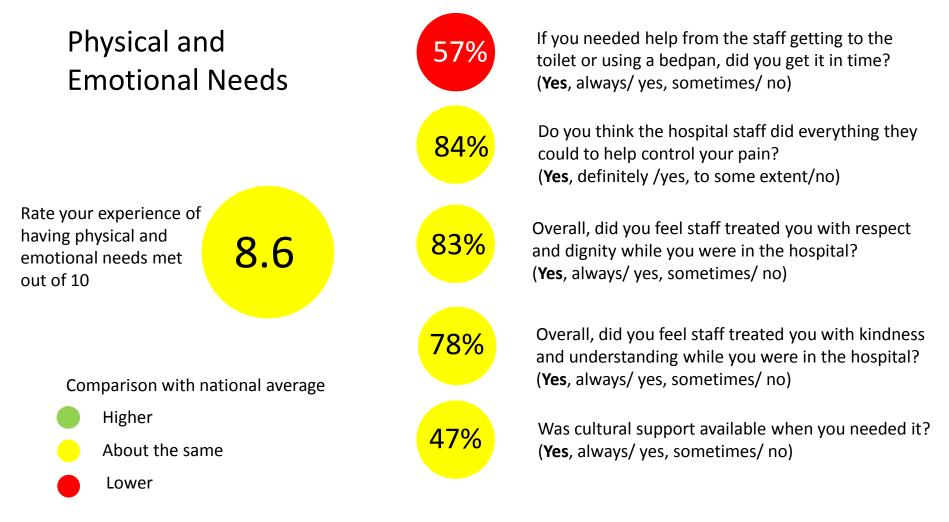


Did the hospital staff include your family/whanau or someone close to you in discussions about your care? (Yes, always/ yes, sometimes/ no)


Response rate 20%



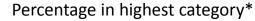
Response rate 20%

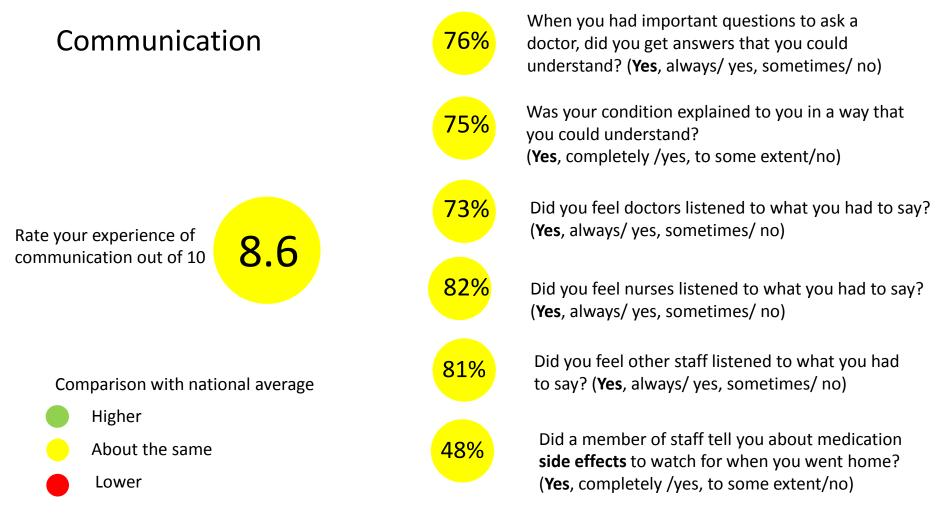


Response rate 20%

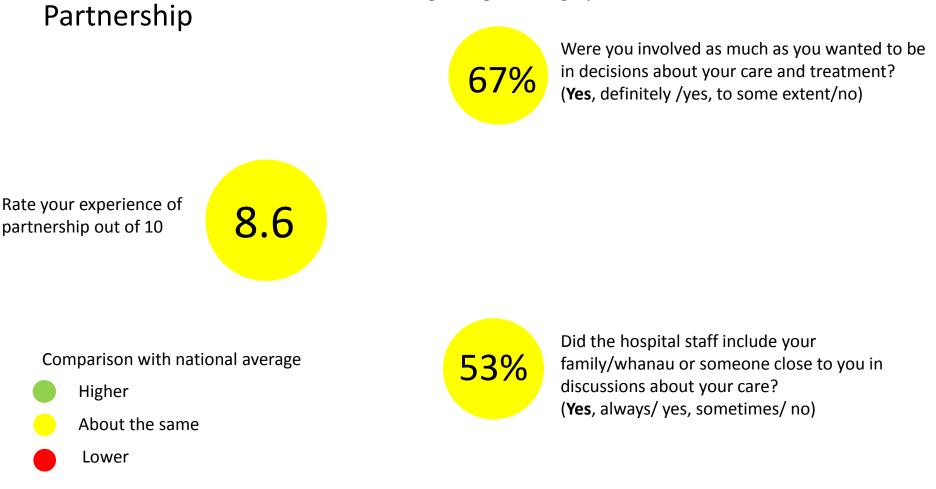


Response rate 20%





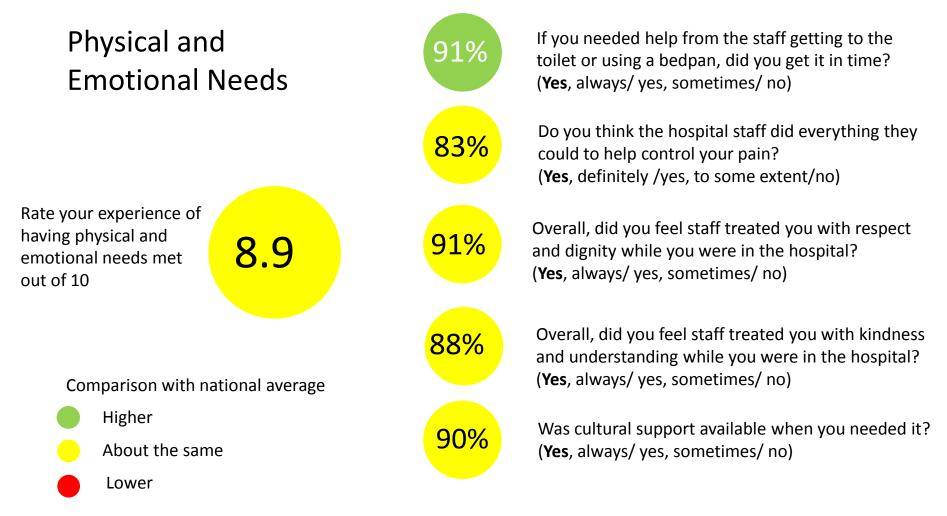
Response rate 20%



Response rate 20%



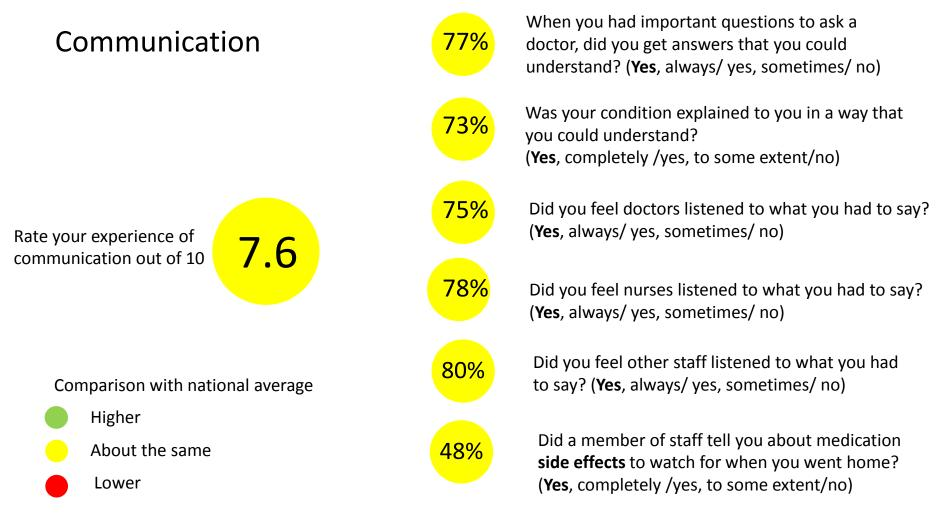
Response rate 20%



Response rate 20%

| Additional questions | 83% | Before the operation did staff explain the risks and benefits in a way you could understand? (Yes, completely /yes, to some extent/no) |
|----------------------------------|------|--|
| | 67% | Did staff tell you how the operation went in a way you could understand? (Yes, completely /yes, to some extent/no) |
| | 81% | Did you have confidence and trust in the doctors treating you? (Yes, always/ yes, sometimes/ no) |
| | 90% | Did you have confidence and trust in the nurses treating you? (Yes, always/ yes, sometimes/ no) |
| Comparison with national average | | |
| Higher | 88% | Did you have confidence and trust in the other |
| About the same | 0070 | members of the team treating you? (Yes, always/ yes, sometimes/ no) |
| Lower | | |

Response rate 15%



Response rate 15%

Percentage in highest category*

<mark>60%</mark>

Were you involved as much as you wanted to be in decisions about your care and treatment? (Yes, definitely /yes, to some extent/no)

Rate your experience of partnership out of 10

Partnership



Comparison with national average

Higher

About the same

Lower



Did the hospital staff include your family/whanau or someone close to you in discussions about your care? (Yes, always/ yes, sometimes/ no)

Response rate 15%

Percentage in highest category*



Were you given conflicting information by different staff members, e.g. one staff member would tell you one thing and then another would tell you something different? (No/yes, sometimes/yes, always)

Rate your experience of coordination out of 10

Coordination



Comparison with national average

Higher

About the same

Lower



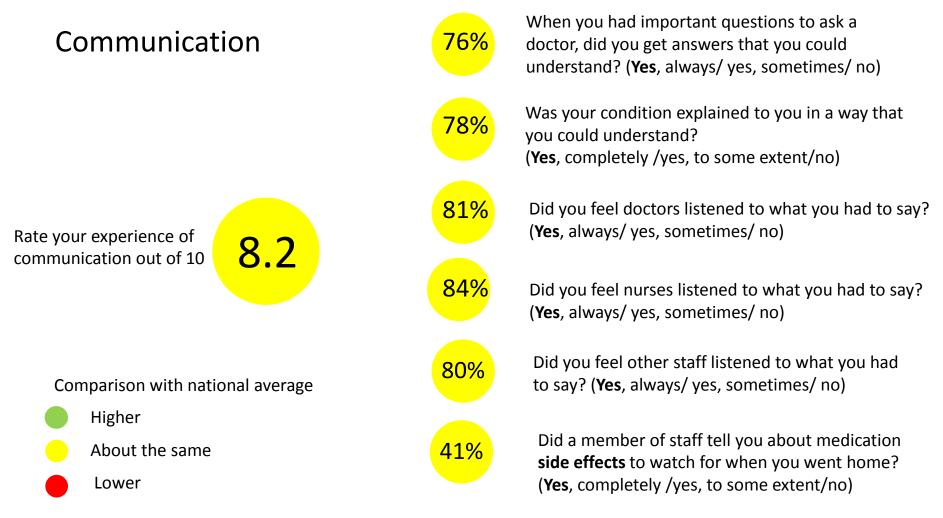
Do you feel you received enough information from the hospital on how to manage your condition after your discharge? (Yes, definitely /yes, to some extent/no)

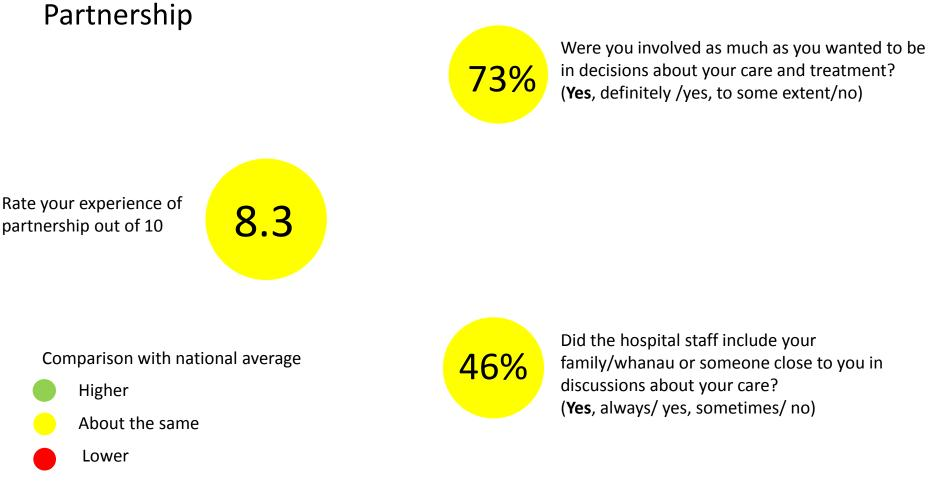
Response rate 15%

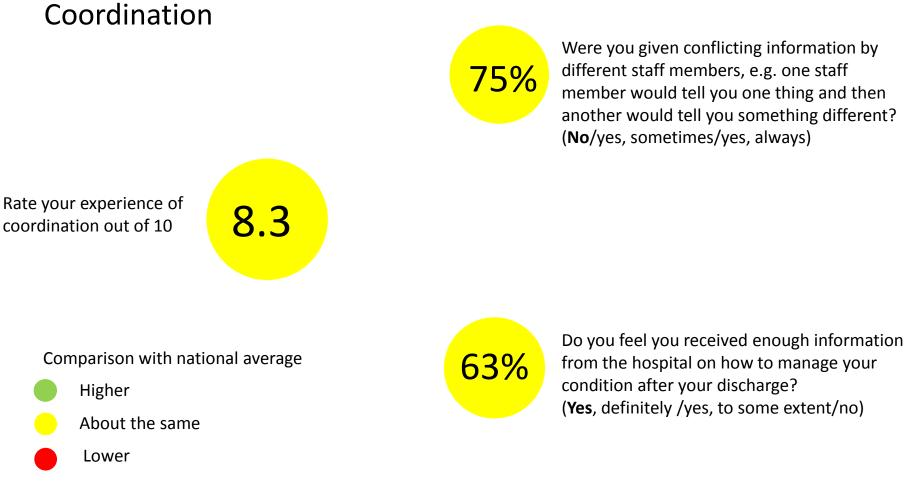


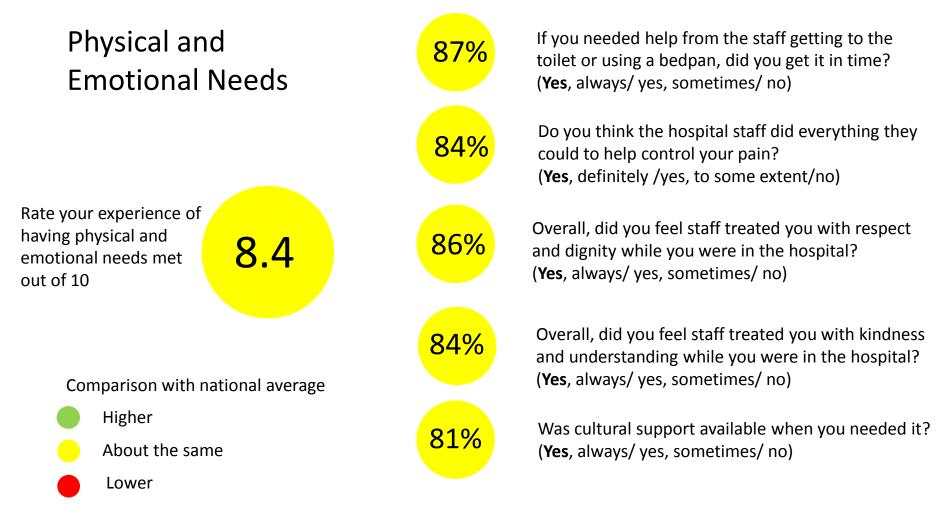
Response rate 15%

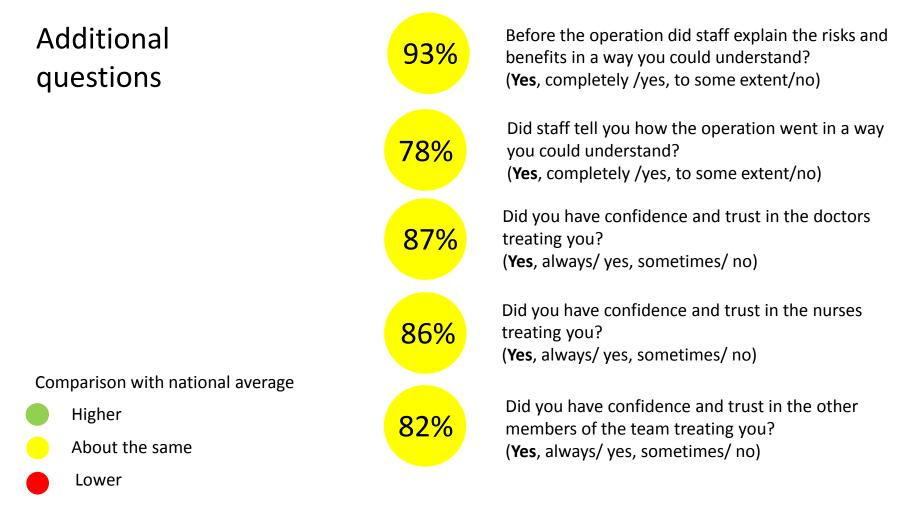
| Additional questions | 94% | Before the operation did staff explain the risks and benefits in a way you could understand? (Yes, completely /yes, to some extent/no) |
|----------------------------------|------|--|
| | 74% | Did staff tell you how the operation went in a way you could understand? (Yes , completely /yes, to some extent/no) |
| | 79% | Did you have confidence and trust in the doctors treating you? (Yes , always/ yes, sometimes/ no) |
| | 83% | Did you have confidence and trust in the nurses treating you? (Yes , always/ yes, sometimes/ no) |
| Comparison with national average | | |
| Higher | 82% | Did you have confidence and trust in the other |
| About the same | 0270 | members of the team treating you? (Yes , always/ yes, sometimes/ no) |
| Lower | | |



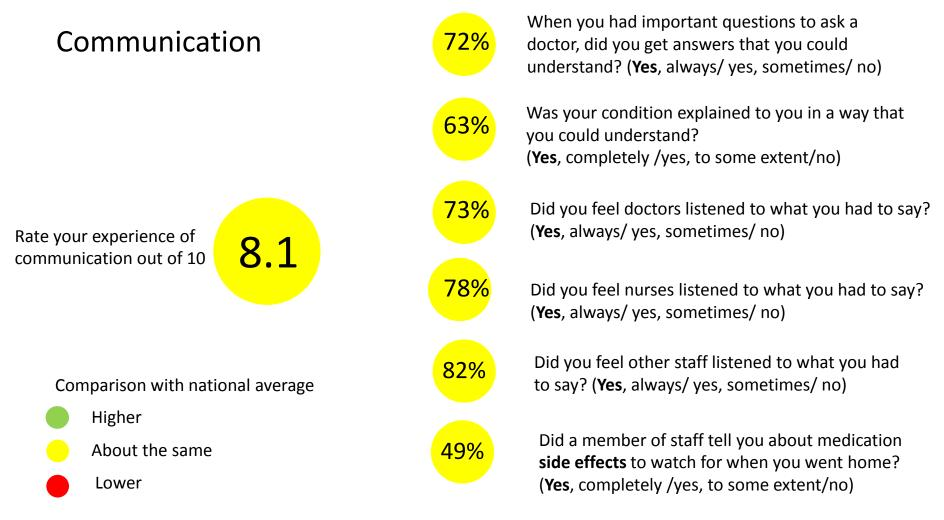




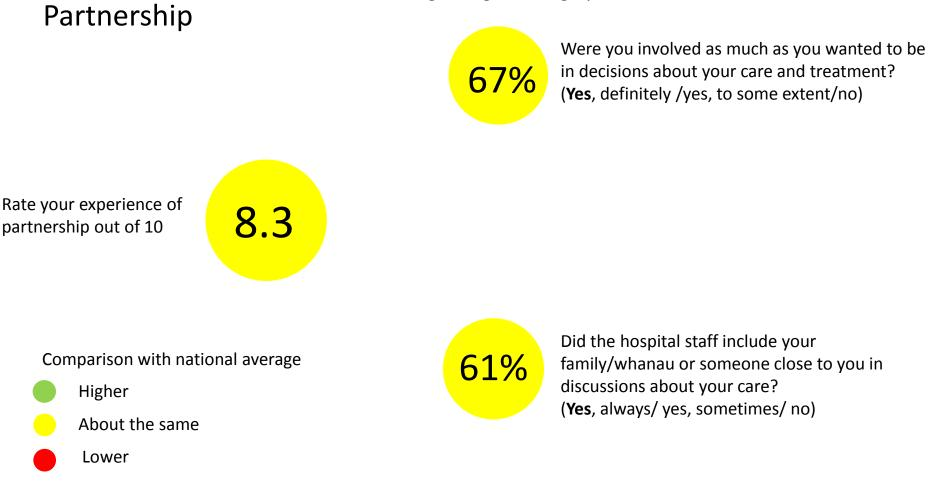




Response rate 26%



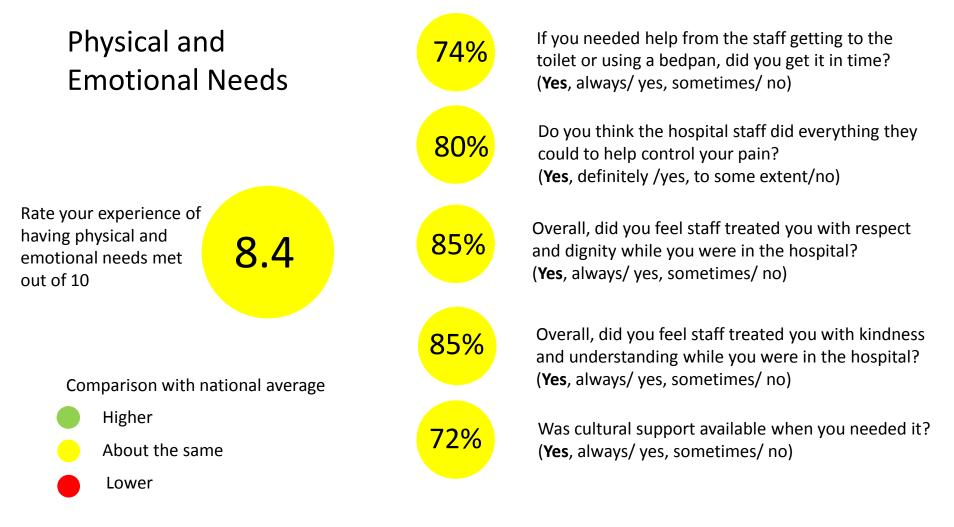
Response rate 26 %




Response rate 26 %



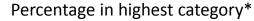
Response rate 26 %

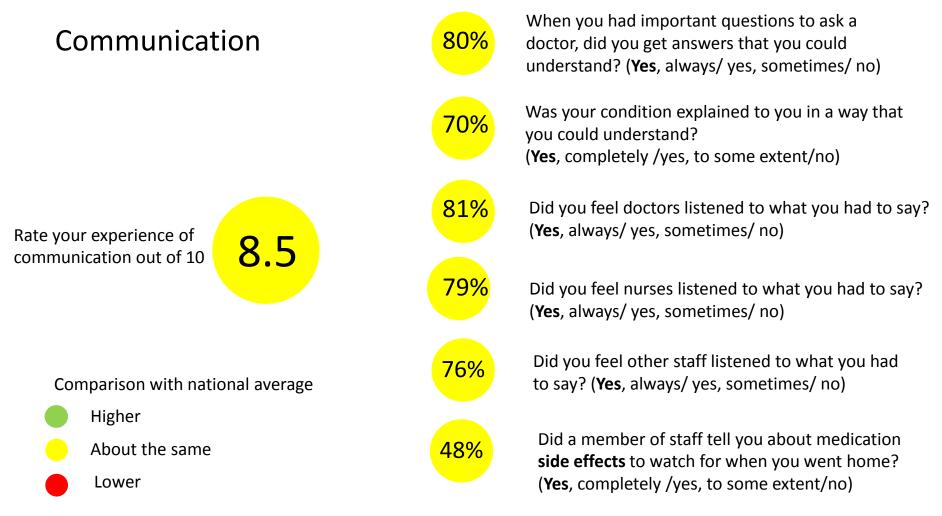


Response rate 26 %

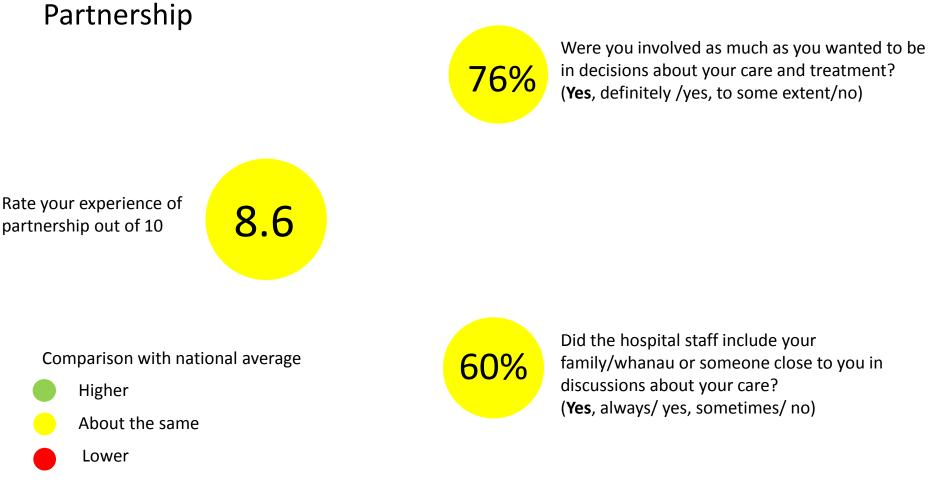


Response rate 25%

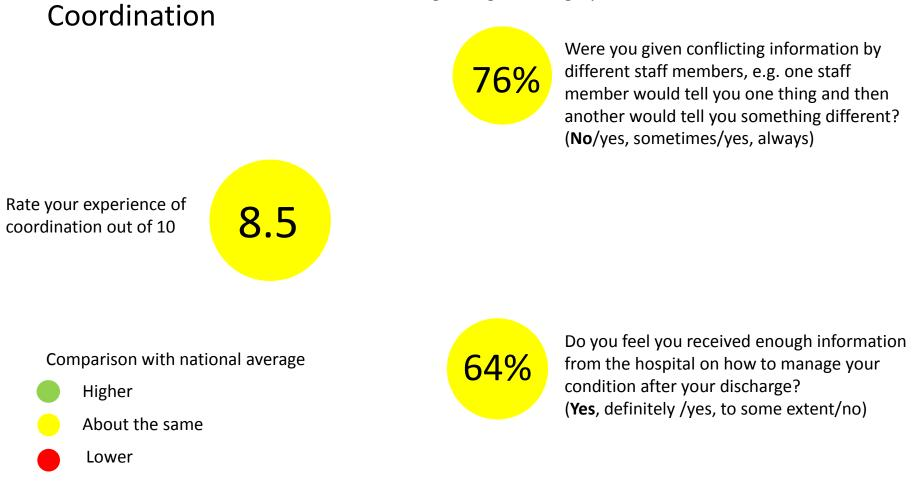




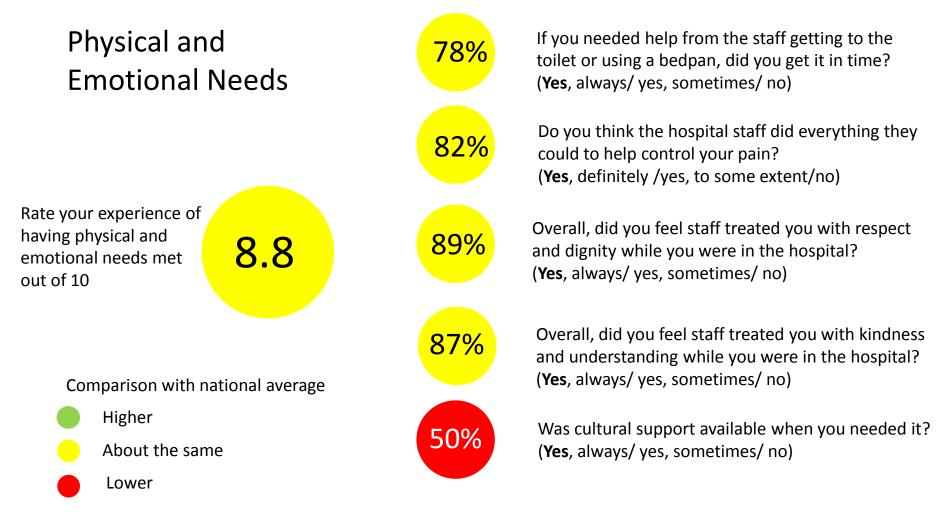
Response rate 25 %




Response rate 25 %



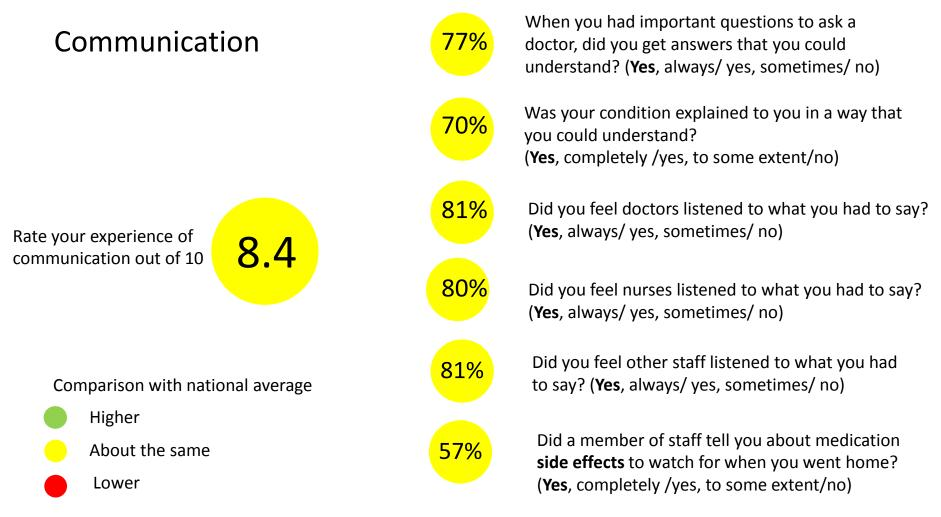
Response rate 25 %



Response rate 25 %



Response rate 38%



Response rate 38%

Percentage in highest category*



Were you involved as much as you wanted to be in decisions about your care and treatment? (Yes, definitely /yes, to some extent/no)

Rate your experience of partnership out of 10

Partnership



Comparison with national average

Higher

About the same

Lower



Did the hospital staff include your family/whanau or someone close to you in discussions about your care? (Yes, always/ yes, sometimes/ no)

Response rate 38%

Percentage in highest category*



Were you given conflicting information by different staff members, e.g. one staff member would tell you one thing and then another would tell you something different? (No/yes, sometimes/yes, always)

Rate your experience of coordination out of 10

Coordination



Comparison with national average

Higher

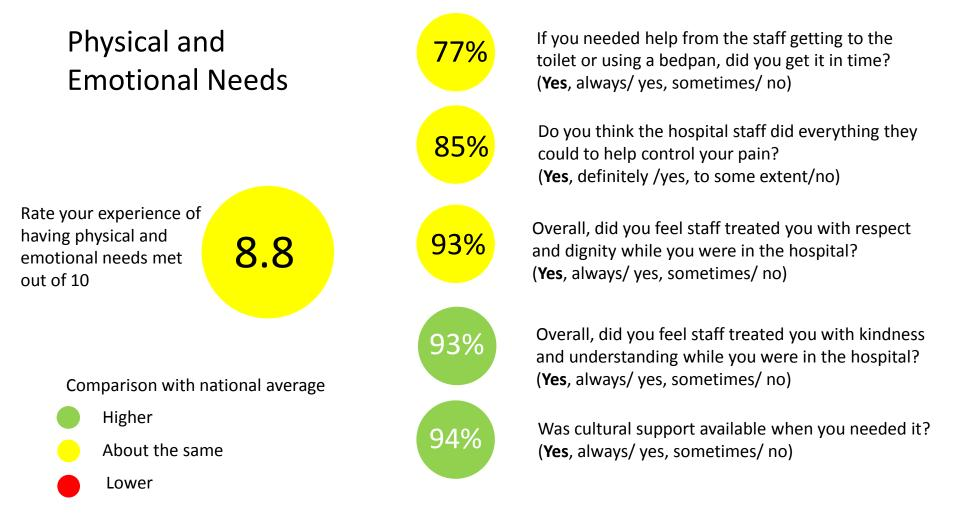
About the same

Lower



Do you feel you received enough information from the hospital on how to manage your condition after your discharge? (Yes, definitely /yes, to some extent/no)

Response rate 38%

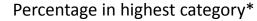


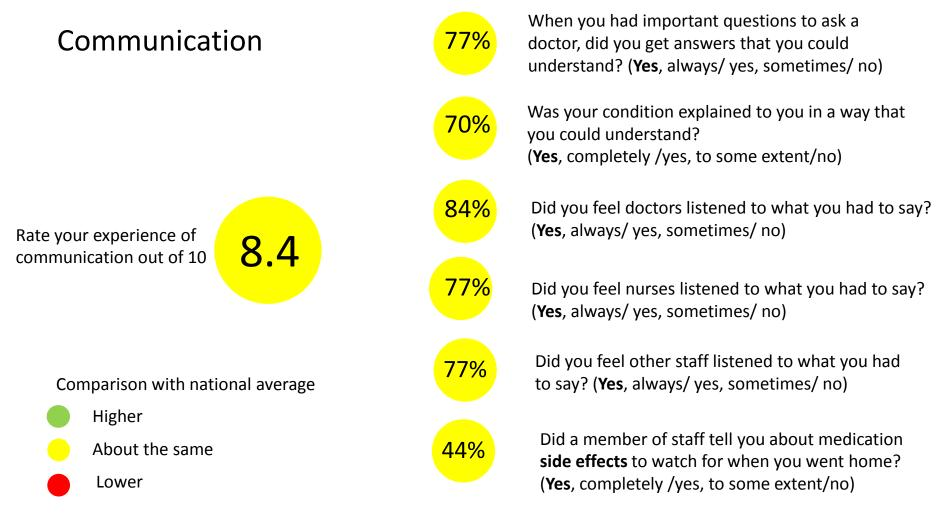
Response rate 38%

Percentage in highest category*

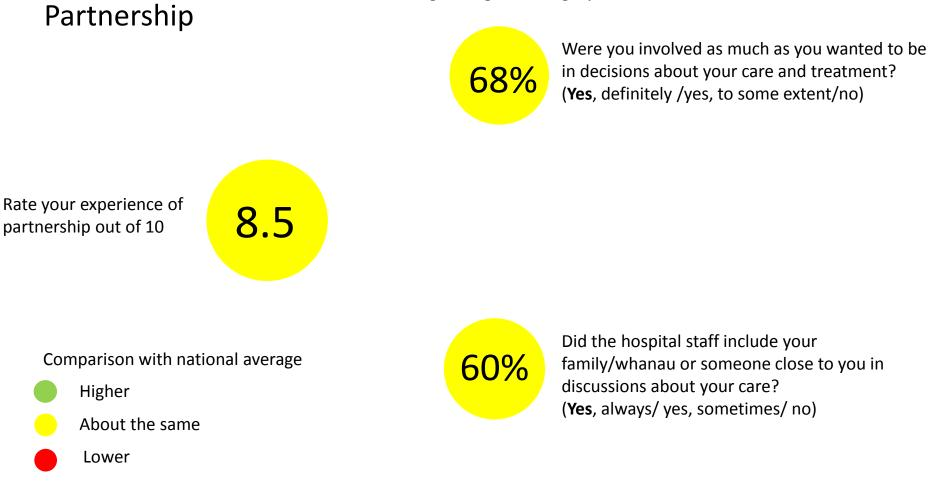
| Additional questions | 91% | Before the operation did staff explain the risks and benefits in a way you could understand? (Yes, completely /yes, to some extent/no) |
|----------------------------------|-----|--|
| | 76% | Did staff tell you how the operation went in a way you could understand? (Yes, completely /yes, to some extent/no) |
| | 87% | Did you have confidence and trust in the doctors treating you? (Yes , always/ yes, sometimes/ no) |
| | 86% | Did you have confidence and trust in the nurses treating you? (Yes , always/ yes, sometimes/ no) |
| Comparison with national average | | |
| Higher | 84% | Did you have confidence and trust in the other members of the team treating you? |
| About the same | | (Yes , always/ yes, sometimes/ no) |
| Lower | | |

Response rate 49%





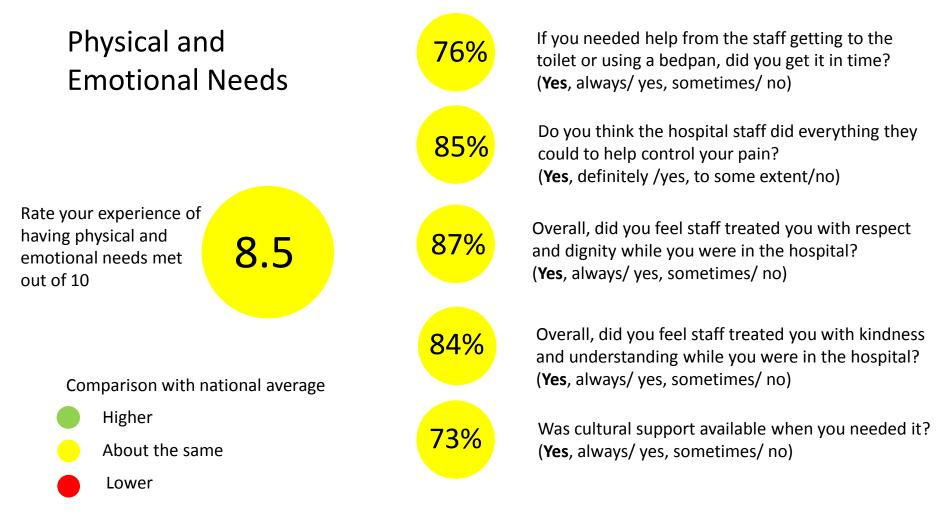
Response rate 49%



Response rate 49%



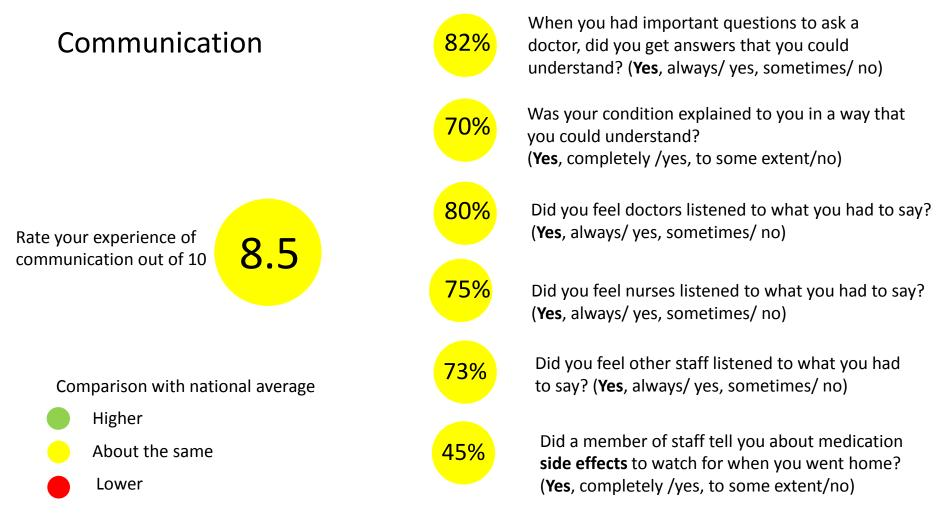
Response rate 49%



Response rate 49%

| Additional questions | 92% | Before the operation did staff explain the risks and benefits in a way you could understand? (Yes, completely /yes, to some extent/no) |
|----------------------------------|------|--|
| | 81% | Did staff tell you how the operation went in a way you could understand? (Yes , completely /yes, to some extent/no) |
| | 88% | Did you have confidence and trust in the doctors treating you? (Yes , always/ yes, sometimes/ no) |
| | 85% | Did you have confidence and trust in the nurses treating you? (Yes , always/ yes, sometimes/ no) |
| Comparison with national average | | |
| Higher | 83% | Did you have confidence and trust in the other |
| About the same | 0370 | members of the team treating you? (Yes , always/ yes, sometimes/ no) |
| Lower | | |

Response rate 27%



Response rate 27%

Percentage in highest category*

<mark>62%</mark>

Were you involved as much as you wanted to be in decisions about your care and treatment? (Yes, definitely /yes, to some extent/no)

Rate your experience of partnership out of 10

Partnership



Comparison with national average

Higher

About the same

Lower



Did the hospital staff include your family/whanau or someone close to you in discussions about your care? (Yes, always/ yes, sometimes/ no)

Response rate 27%

Percentage in highest category*



Were you given conflicting information by different staff members, e.g. one staff member would tell you one thing and then another would tell you something different? (No/yes, sometimes/yes, always)

Rate your experience of coordination out of 10

Coordination



Comparison with national average

Higher

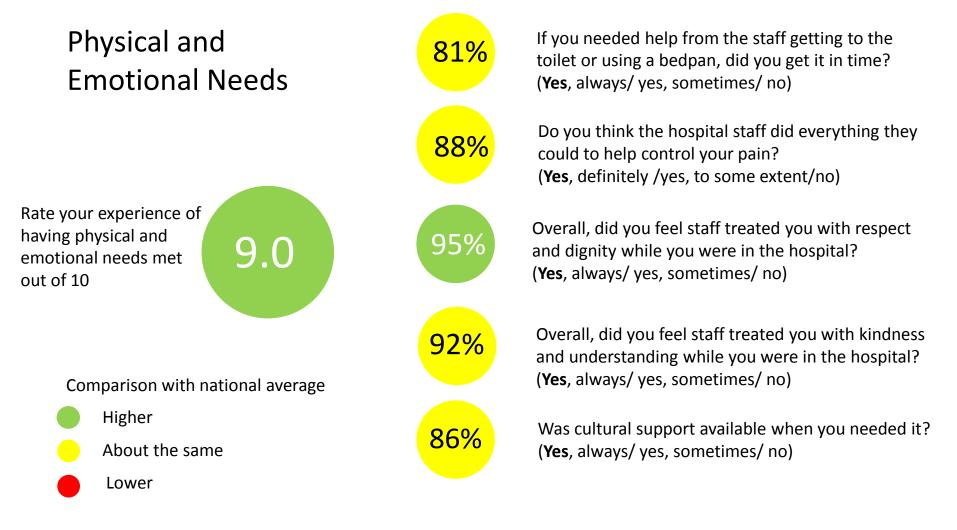
About the same

Lower



Do you feel you received enough information from the hospital on how to manage your condition after your discharge? (Yes, definitely /yes, to some extent/no)

Response rate 27%

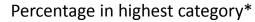


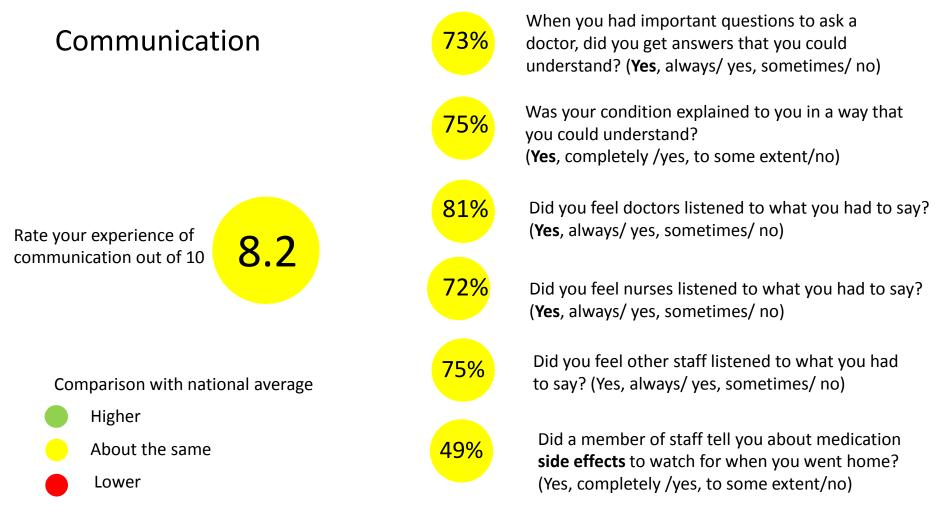
Response rate 27%

Percentage in highest category*

Additional Before the operation did staff explain the risks and 91% benefits in a way you could understand? questions (Yes, completely /yes, to some extent/no) Did staff tell you how the operation went in a way 73% you could understand? (Yes, completely /yes, to some extent/no) Did you have confidence and trust in the doctors 90% treating you? (Yes, always/ yes, sometimes/ no) Did you have confidence and trust in the nurses 95% treating you? (Yes, always/ yes, sometimes/ no) Comparison with national average Did you have confidence and trust in the other Higher 85% members of the team treating you? About the same (Yes, always/yes, sometimes/no) Lower

Response rate 21%





Response rate 21 %

Percentage in highest category*

<mark>63%</mark>

Were you involved as much as you wanted to be in decisions about your care and treatment? (Yes, definitely /yes, to some extent/no)

Rate your experience of partnership out of 10

Partnership



Comparison with national average

Higher

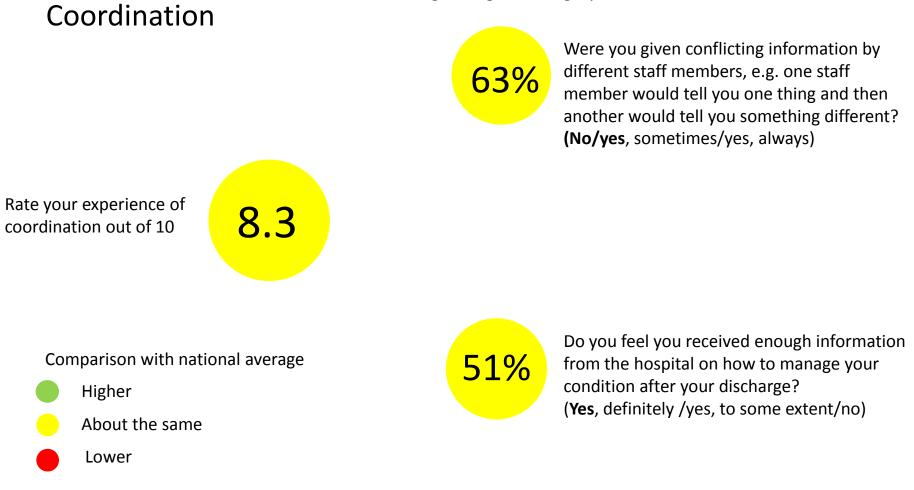
About the same

Lower

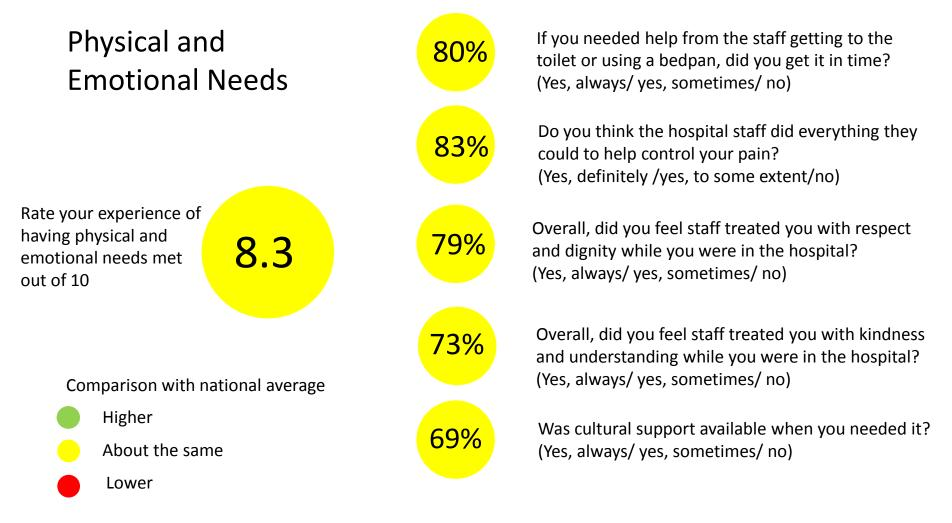


Did the hospital staff include your family/whanau or someone close to you in discussions about your care? (Yes, always/ yes, sometimes/ no)

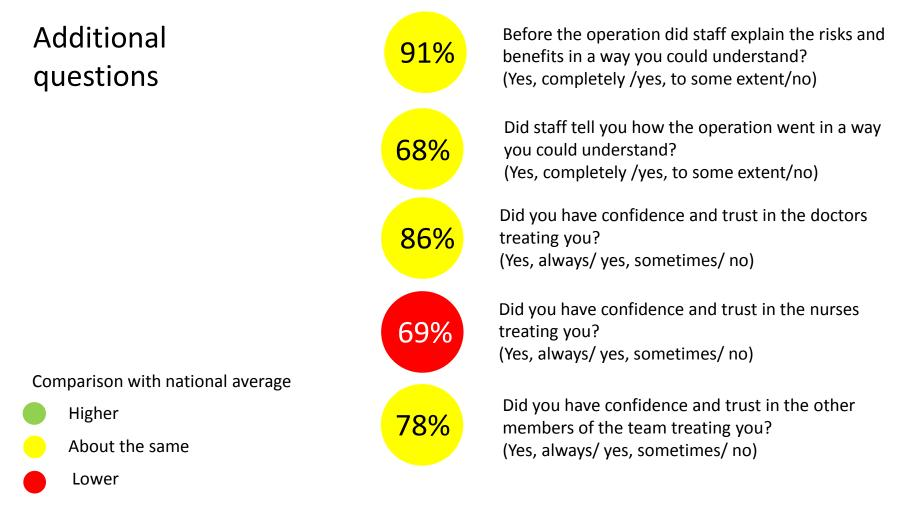
Response rate 21 %



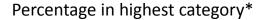
Response rate 21 %

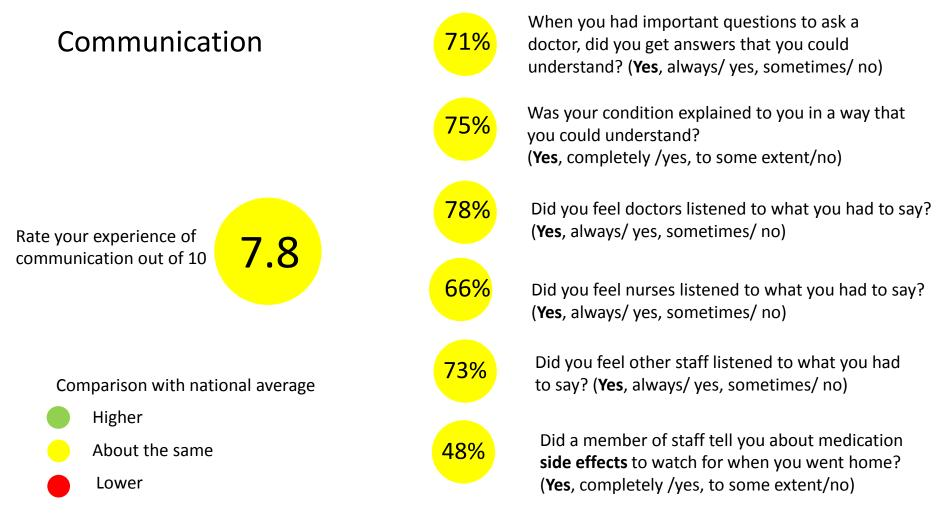


Response rate 21 %

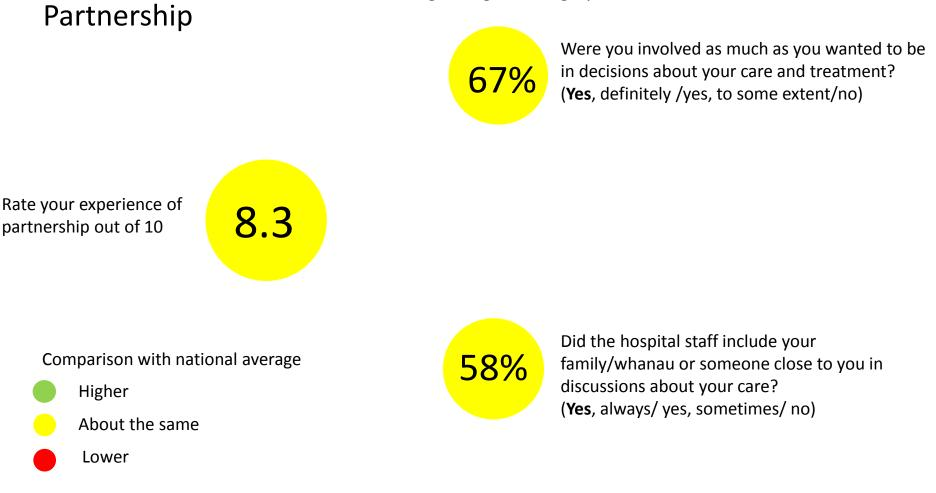


Response rate 14%





Response rate 14 %



Response rate 14 %

Percentage in highest category*



Were you given conflicting information by different staff members, e.g. one staff member would tell you one thing and then another would tell you something different? (No/yes, sometimes/yes, always)

Rate your experience of coordination out of 10

Coordination



Comparison with national average

Higher

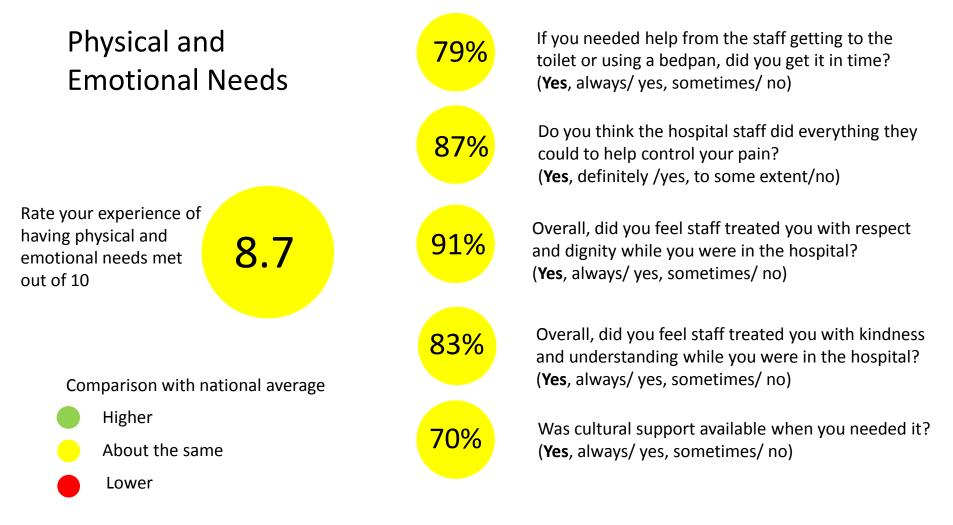
About the same

Lower




Do you feel you received enough information from the hospital on how to manage your condition after your discharge? (Yes, definitely /yes, to some extent/no)

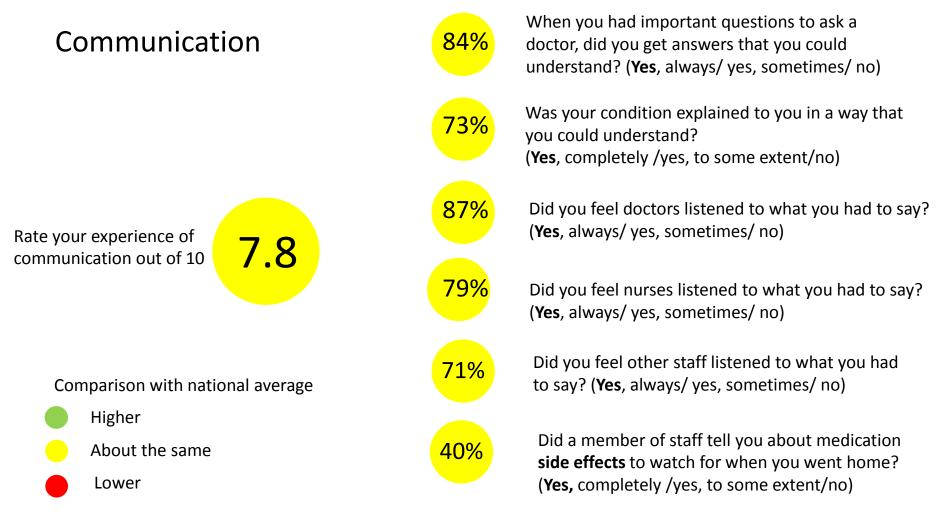
Response rate 14 %



Response rate 14 %



Response rate 29%



Response rate 29 %

Percentage in highest category*

<mark>59%</mark>

Were you involved as much as you wanted to be in decisions about your care and treatment? (Yes, definitely /yes, to some extent/no)

Rate your experience of partnership out of 10

Partnership



Comparison with national average

Higher

About the same

Lower

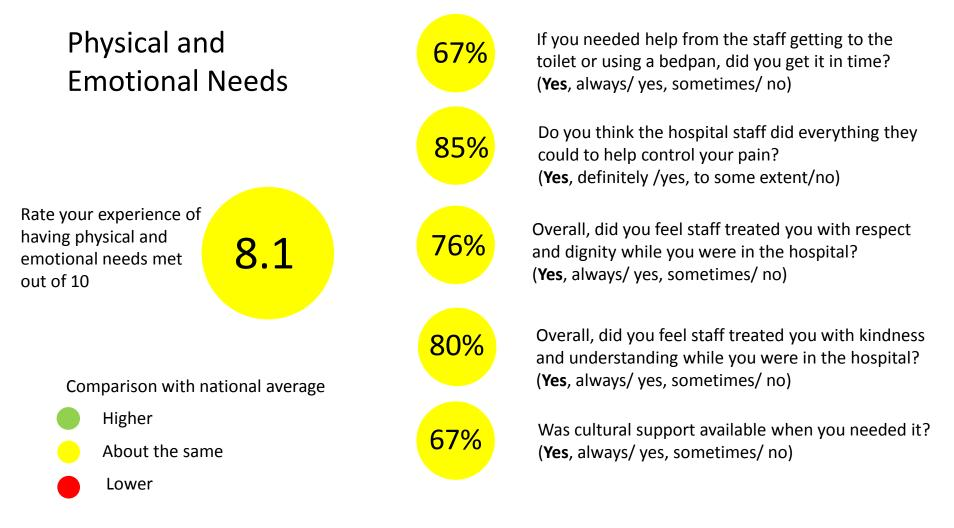


Did the hospital staff include your family/whanau or someone close to you in discussions about your care? (Yes, always/ yes, sometimes/ no)

Response rate 29 %

Coordination Were you given conflicting information by different staff members, e.g. one staff 54% member would tell you one thing and then another would tell you something different? (No/yes, sometimes/yes, always) Rate your experience of 7.8 coordination out of 10 Do you feel you received enough information Comparison with national average 59% from the hospital on how to manage your condition after your discharge? Higher (**Yes**, definitely /yes, to some extent/no) About the same Lower

Response rate 29 %

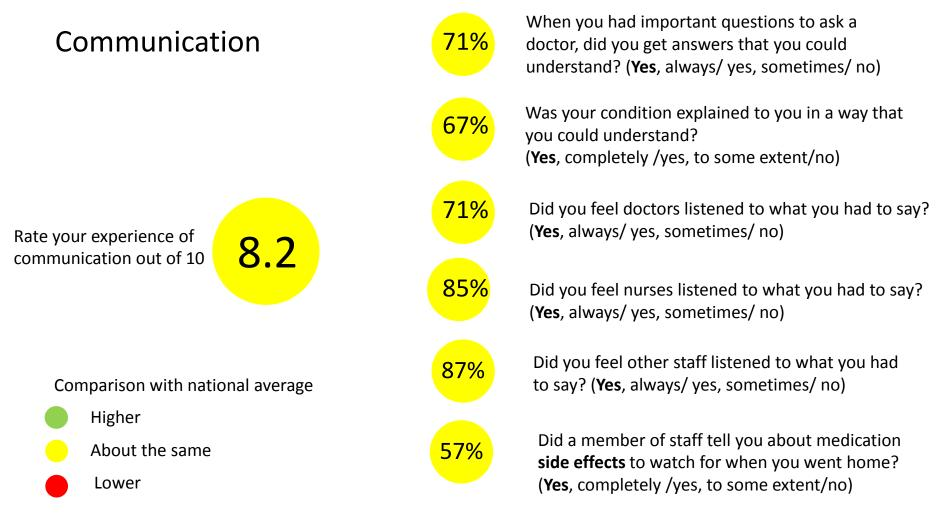


Response rate 29 %

| Additional questions | 89% | Before the operation did staff explain the risks and benefits in a way you could understand? (Yes , completely /yes, to some extent/no) |
|----------------------------------|------|---|
| | 83% | Did staff tell you how the operation went in a way you could understand? (Yes , completely /yes, to some extent/no) |
| | 89% | Did you have confidence and trust in the doctors treating you? (Yes , always/ yes, sometimes/ no) |
| | 80% | Did you have confidence and trust in the nurses treating you? (Yes , always/ yes, sometimes/ no) |
| Comparison with national average | | |
| Higher | 68% | Did you have confidence and trust in the other |
| About the same | 0070 | members of the team treating you? (Yes, always/ yes, sometimes/ no) |
| Lower | | |

Taranaki DHB

Response rate 28%



Response rate 28%

Percentage in highest category*

<mark>61%</mark>

Were you involved as much as you wanted to be in decisions about your care and treatment? (Yes, definitely /yes, to some extent/no)

Rate your experience of partnership out of 10

Partnership



Comparison with national average

Higher

About the same

Lower

52%

Did the hospital staff include your family/whanau or someone close to you in discussions about your care? (Yes, always/ yes, sometimes/ no)

Response rate 28%

Percentage in highest category*



Were you given conflicting information by different staff members, e.g. one staff member would tell you one thing and then another would tell you something different? (No/yes, sometimes/yes, always)

Rate your experience of coordination out of 10

Coordination



Comparison with national average

Higher

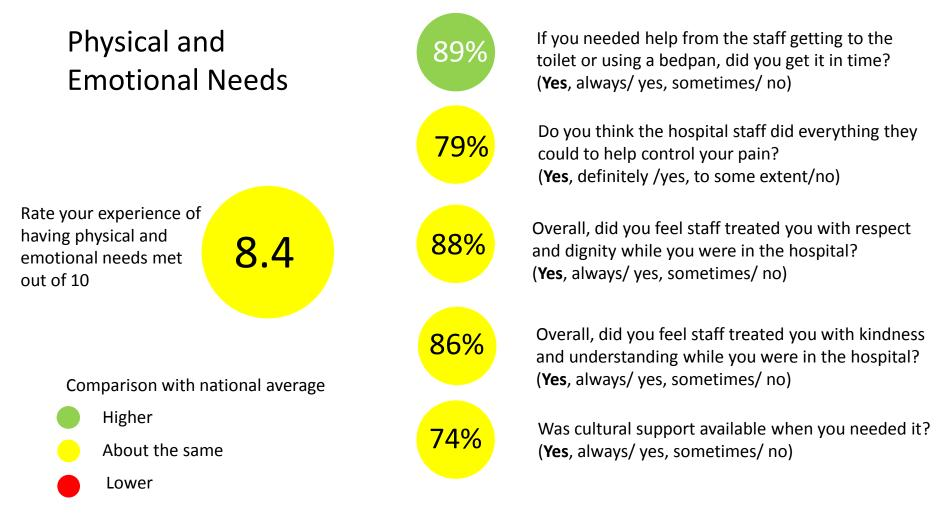
About the same

Lower




Do you feel you received enough information from the hospital on how to manage your condition after your discharge? (Yes, definitely /yes, to some extent/no)

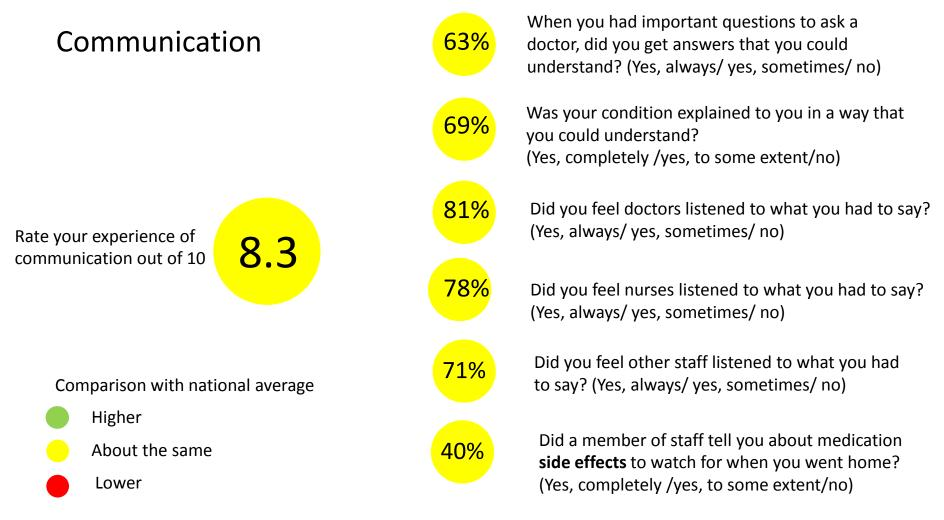
Response rate 28%



Response rate 28%



Response rate 14%



Response rate 14%

Percentage in highest category*

<mark>67%</mark>

Were you involved as much as you wanted to be in decisions about your care and treatment? (Yes, definitely /yes, to some extent/no)

Rate your experience of partnership out of 10

Partnership



Comparison with national average

Higher

About the same

Lower

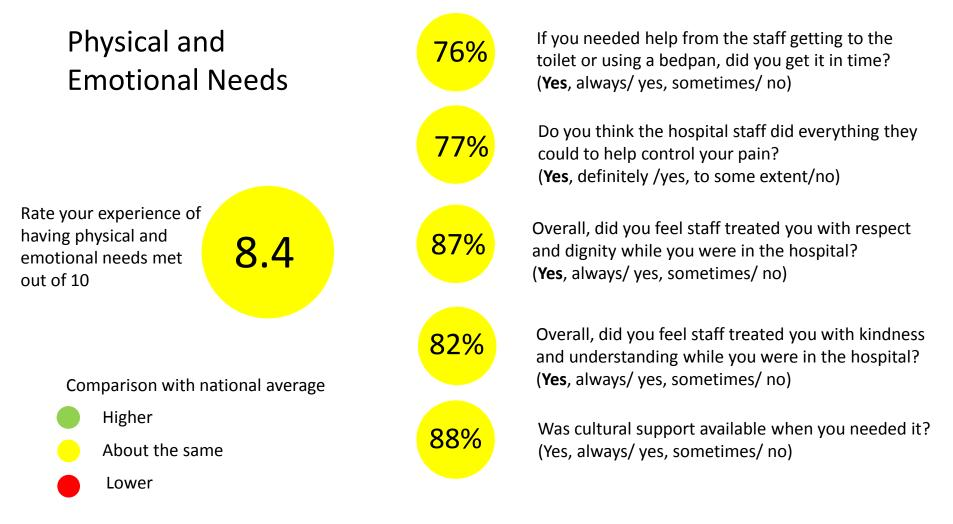


Did the hospital staff include your family/whanau or someone close to you in discussions about your care? (Yes, always/ yes, sometimes/ no)


Response rate 14 %




Response rate 14 %

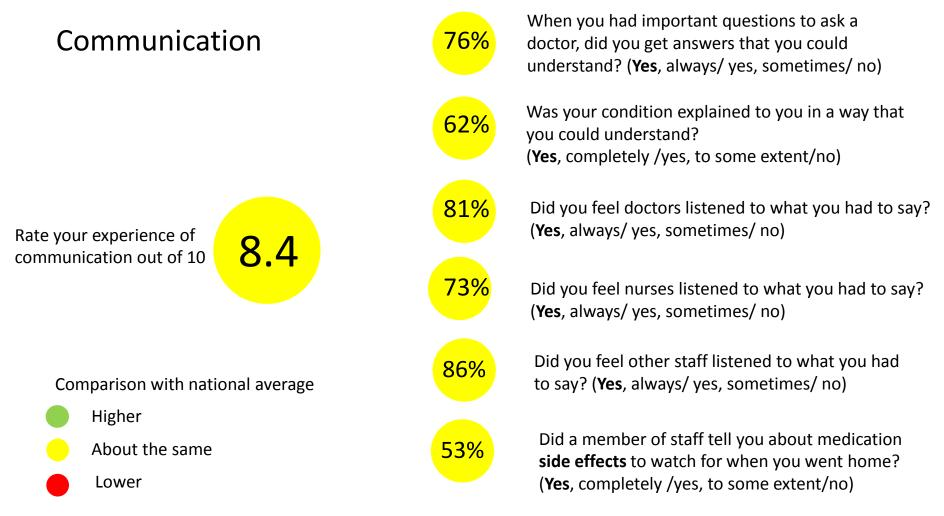


Response rate 14 %

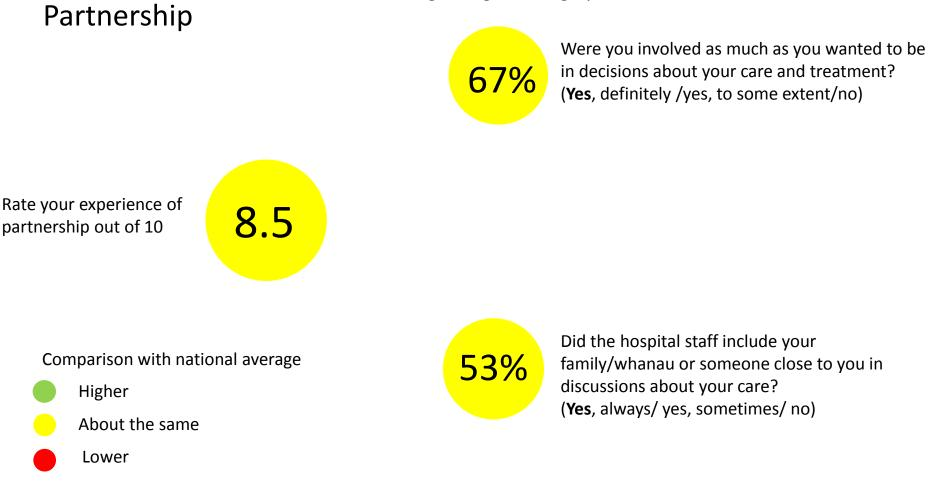


Response rate 40%

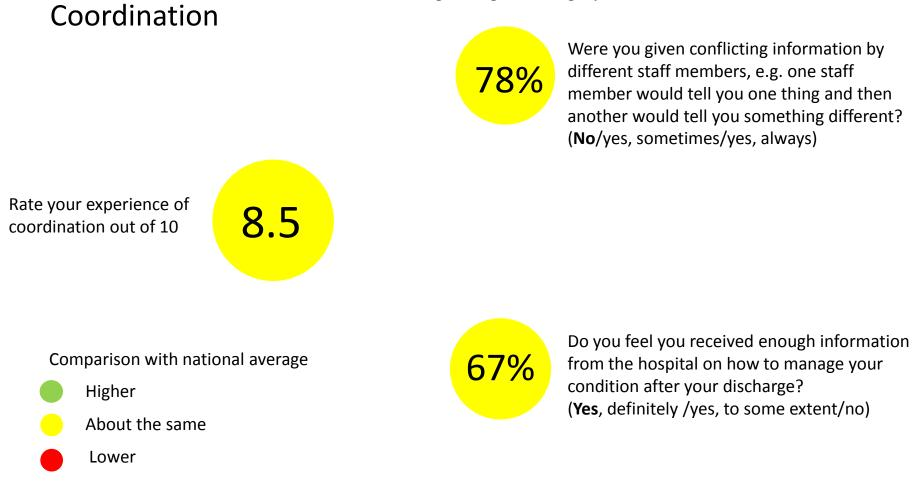




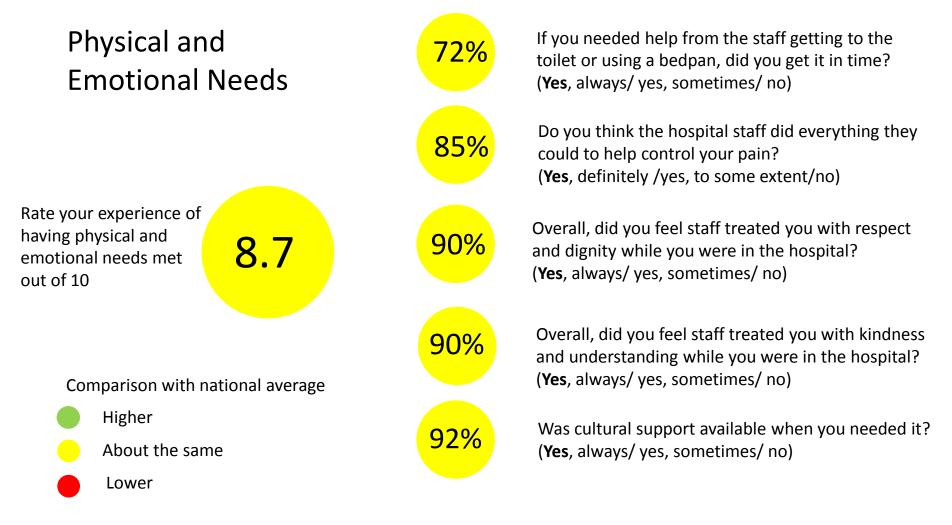
Response rate 40%



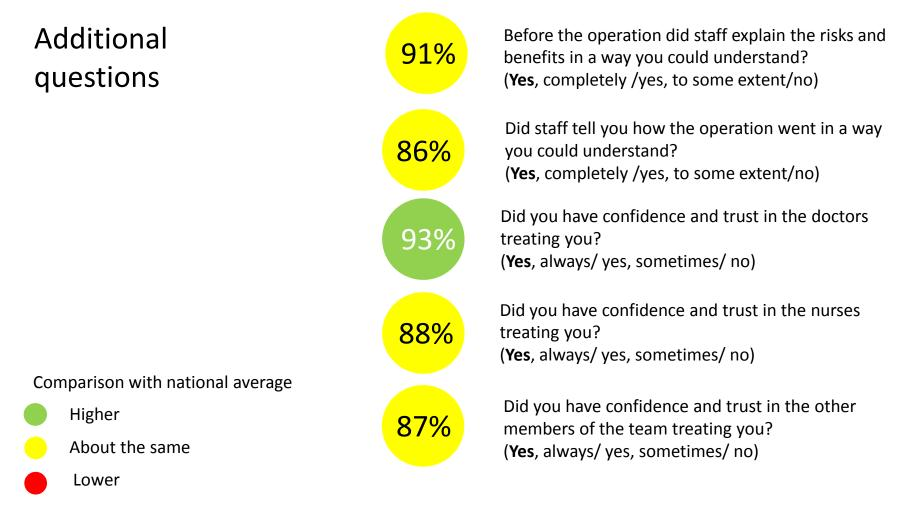
Response rate 40%



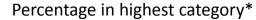
Response rate 40%

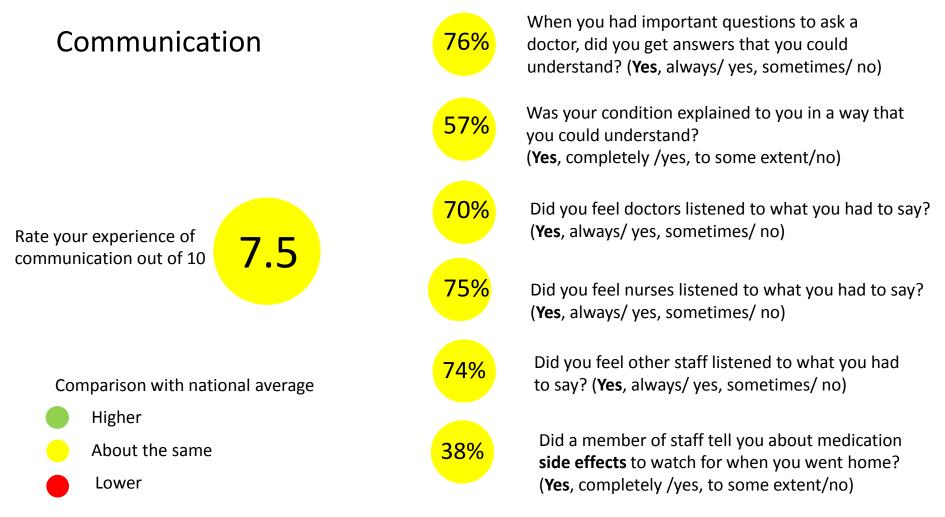


Response rate 40%

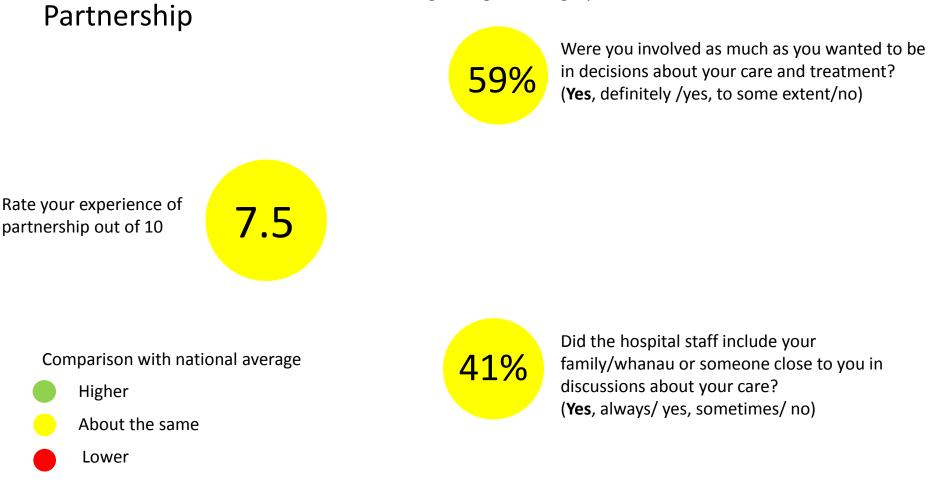


Response rate 17%





Response rate 17 %



Response rate 17 %

Percentage in highest category*



Were you given conflicting information by different staff members, e.g. one staff member would tell you one thing and then another would tell you something different? (No/yes, sometimes/yes, always)

Rate your experience of coordination out of 10

Coordination



Comparison with national average

Higher

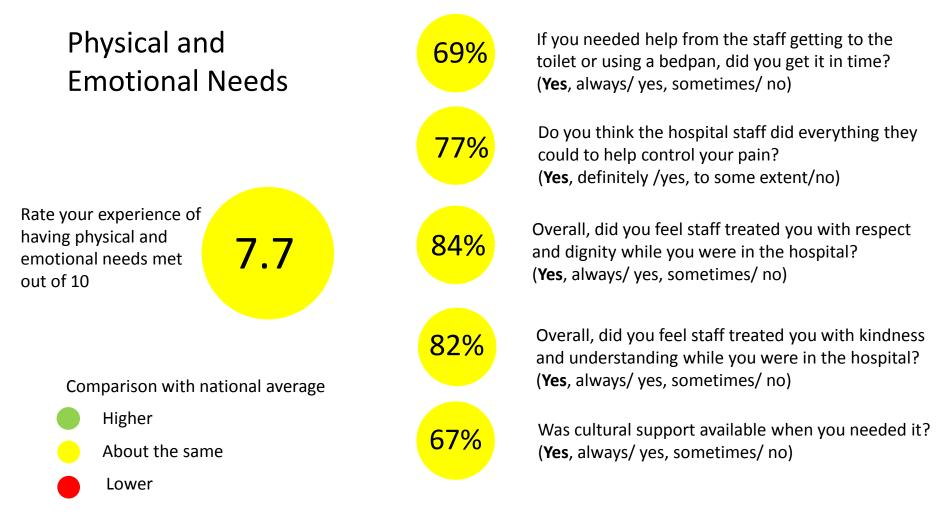
About the same

Lower




Do you feel you received enough information from the hospital on how to manage your condition after your discharge? (Yes, definitely /yes, to some extent/no)

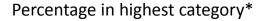
Response rate 17 %

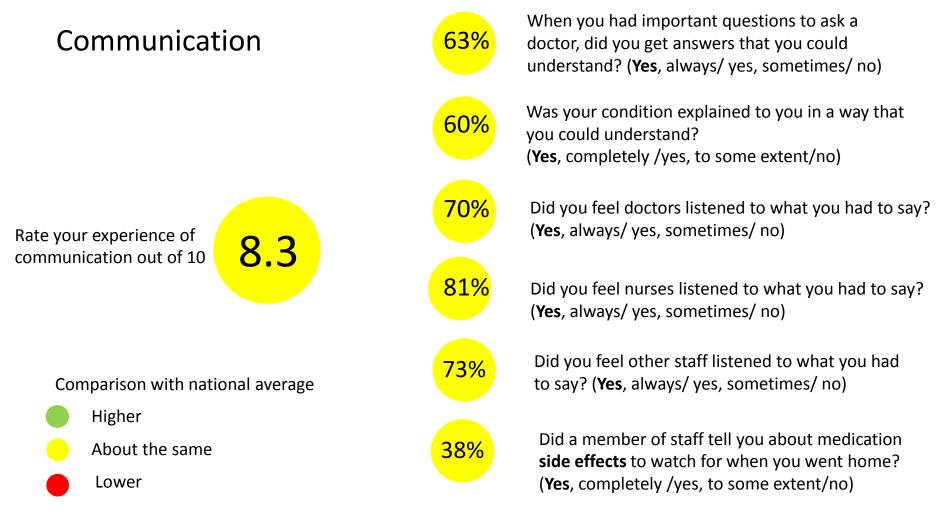


Response rate 17 %



Response rate 30%





Response rate 30%

Percentage in highest category*



Were you involved as much as you wanted to be in decisions about your care and treatment? (Yes, definitely /yes, to some extent/no)

Rate your experience of partnership out of 10

Partnership



Comparison with national average

Higher

About the same

Lower



Did the hospital staff include your family/whanau or someone close to you in discussions about your care? (Yes, always/ yes, sometimes/ no)

Response rate 30%

Percentage in highest category*



Were you given conflicting information by different staff members, e.g. one staff member would tell you one thing and then another would tell you something different? (No/yes, sometimes/yes, always)

Rate your experience of coordination out of 10

Coordination



Comparison with national average

Higher

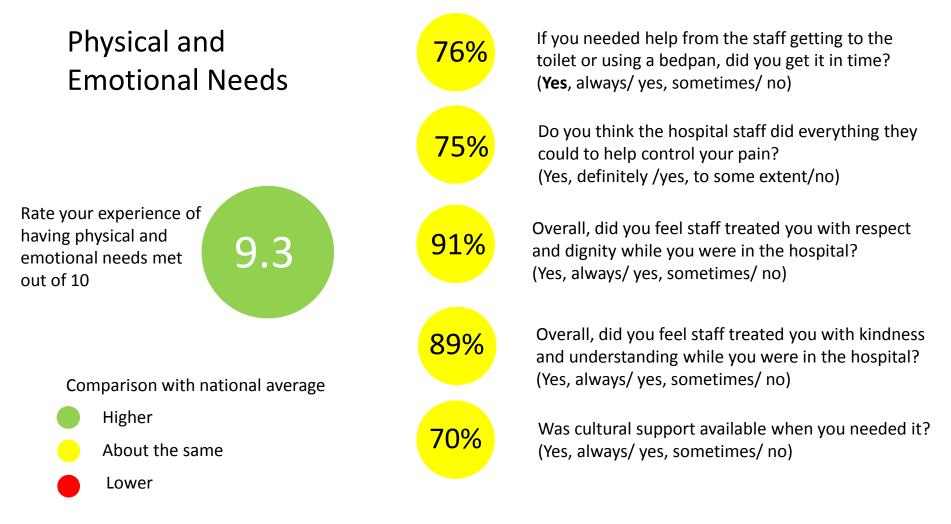
About the same

Lower



Do you feel you received enough information from the hospital on how to manage your condition after your discharge? (Yes, definitely /yes, to some extent/no)

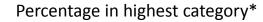
Response rate 30%

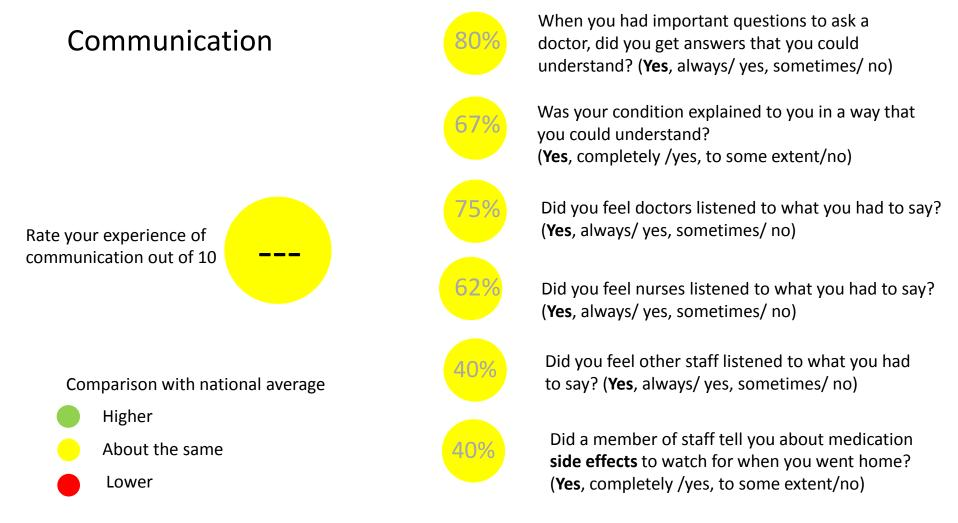


Response rate 30%

| Additional questions | 85% | Before the operation did staff explain the risks and benefits in a way you could understand? (Yes, completely /yes, to some extent/no) |
|----------------------------------|--------|--|
| | 86% | Did staff tell you how the operation went in a way you could understand? (Yes, completely /yes, to some extent/no) |
| | 77% | Did you have confidence and trust in the doctors treating you? (Yes , always/ yes, sometimes/ no) |
| | 83% | Did you have confidence and trust in the nurses treating you? (Yes , always/ yes, sometimes/ no) |
| Comparison with national average | | |
| Higher | 79% | Did you have confidence and trust in the other |
| About the same | 1 3 70 | members of the team treating you? (Yes , always/ yes, sometimes/ no) |
| Lower | | |

Response rate 9%





Response rate 9%

Percentage in highest category*



Were you involved as much as you wanted to be in decisions about your care and treatment? (Yes, definitely /yes, to some extent/no)

Rate your experience of partnership out of 10

Partnership



Comparison with national average

Higher

About the same

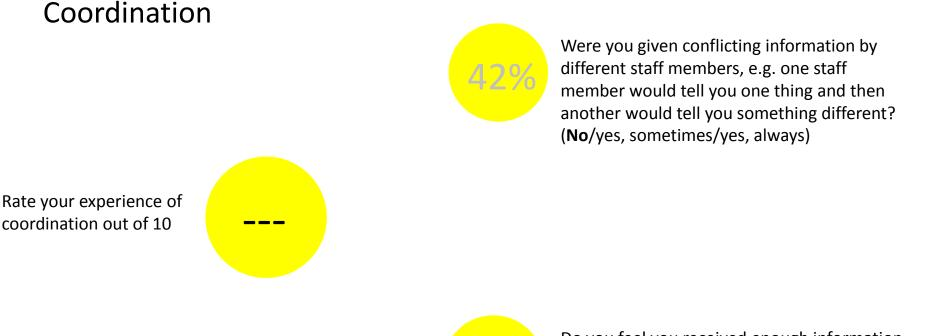
Lower



Did the hospital staff include your family/whanau or someone close to you in discussions about your care? (Yes, always/ yes, sometimes/ no)

Response rate 9%

Percentage in highest category*



Comparison with national average

Higher

About the same

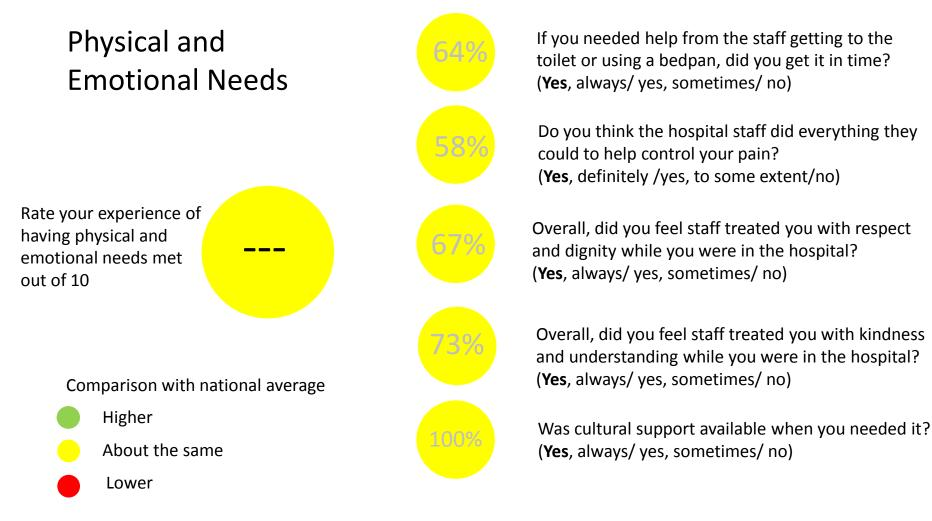
Lower



Do you feel you received enough information from the hospital on how to manage your condition after your discharge? (Yes, definitely /yes, to some extent/no)

Response rate 9%

Percentage in highest category*



* Excludes N/A. Grey text indicates fewer than 30 responses

Response rate 9%

Percentage in highest category*

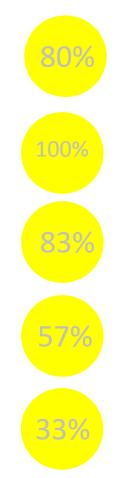
Additional questions

Comparison with national average

Higher

About the same

Lower



Before the operation did staff explain the risks and benefits in a way you could understand? (Yes, completely /yes, to some extent/no)

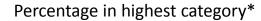
Did staff tell you how the operation went in a way you could understand? (Yes, completely /yes, to some extent/no)

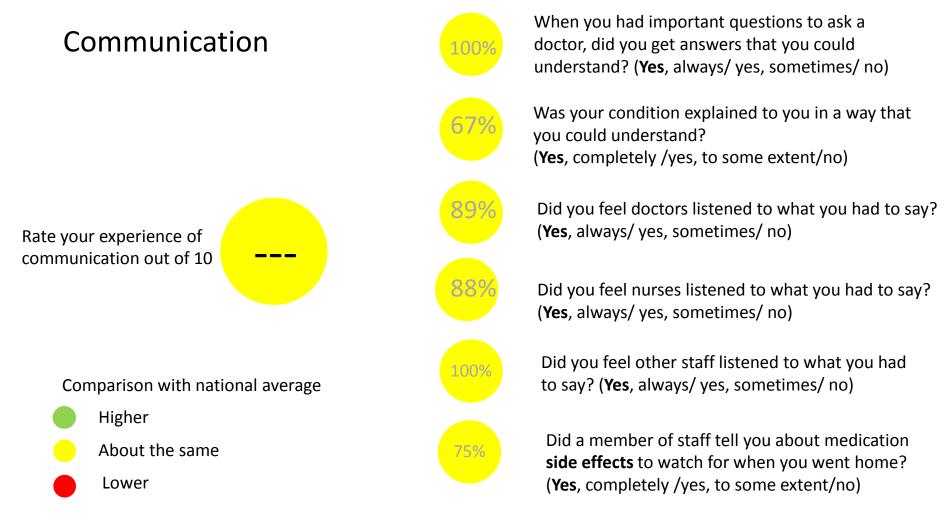
Did you have confidence and trust in the doctors treating you? (Yes, always/ yes, sometimes/ no)

Did you have confidence and trust in the nurses treating you? (Yes, always/ yes, sometimes/ no)

Did you have confidence and trust in the other members of the team treating you? (Yes, always/ yes, sometimes/ no)

Response rate 11%





Response rate 11%


Percentage in highest category*



Were you involved as much as you wanted to be in decisions about your care and treatment? (Yes, definitely /yes, to some extent/no)

Rate your experience of partnership out of 10

Partnership



Comparison with national average

Higher

About the same

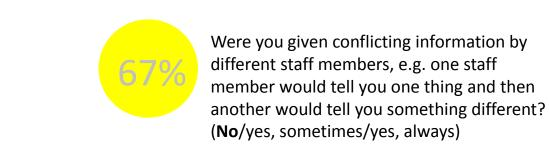
Lower



Did the hospital staff include your family/whanau or someone close to you in discussions about your care? (Yes, always/ yes, sometimes/ no)

Response rate 11%

Percentage in highest category*



Rate your experience of coordination out of 10

Coordination



Comparison with national average

Higher

About the same

Lower



Do you feel you received enough information from the hospital on how to manage your condition after your discharge? (Yes, definitely /yes, to some extent/no)

Response rate 11%



Response rate 11%

Percentage in highest category*

Additional questions

Comparison with national average

Higher

About the same

Lower



Before the operation did staff explain the risks and benefits in a way you could understand? (Yes, completely /yes, to some extent/no)

Did staff tell you how the operation went in a way you could understand? (Yes, completely /yes, to some extent/no)

Did you have confidence and trust in the doctors treating you? (Yes, always/ yes, sometimes/ no)

Did you have confidence and trust in the nurses treating you? (Yes, always/ yes, sometimes/ no)

Did you have confidence and trust in the other members of the team treating you? (Yes, always/ yes, sometimes/ no)