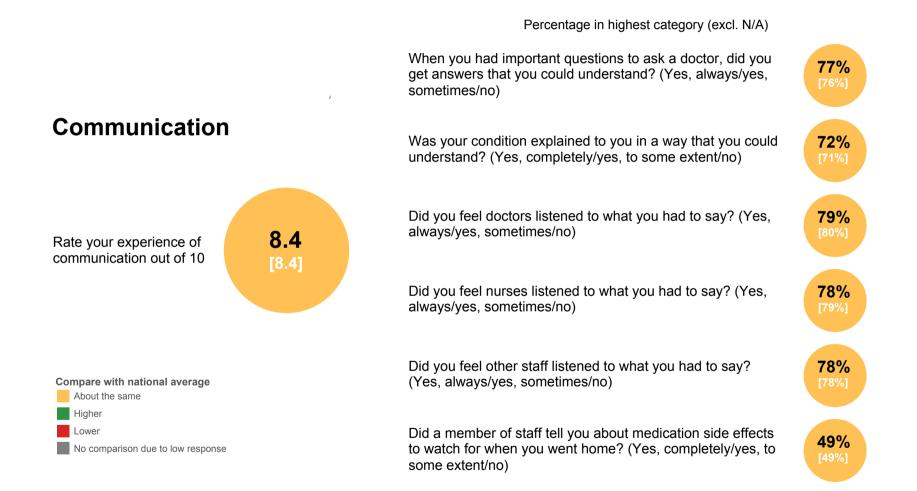
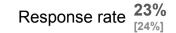
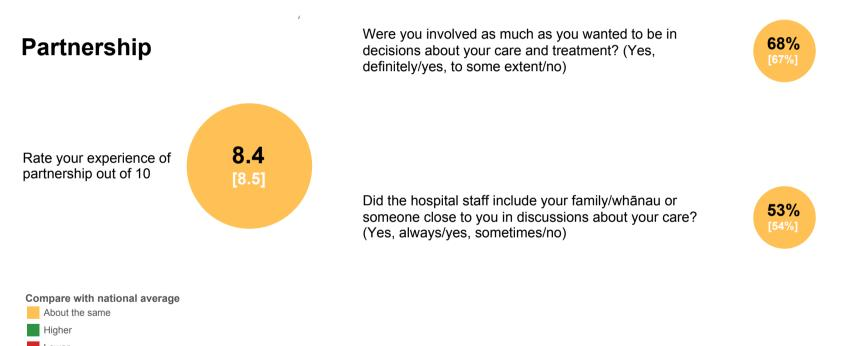
# Patient experience survey results

August 2015



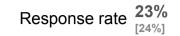


Percentage in highest category (excl. N/A)

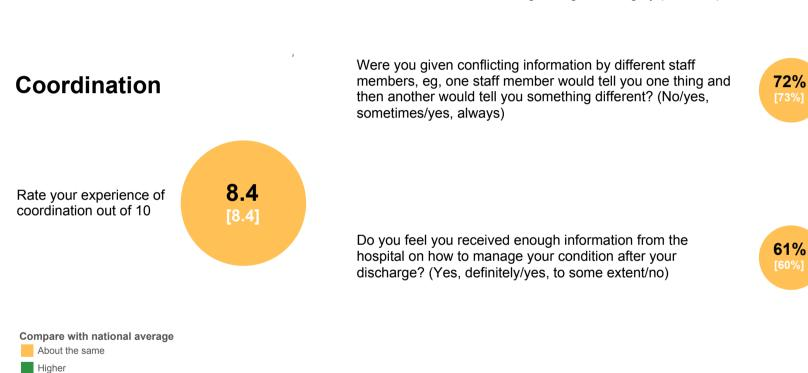


Lower No comparison due to low response

\* Attached with figures indicates fewer than 30 responses



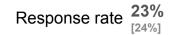
Percentage in highest category (excl. N/A)

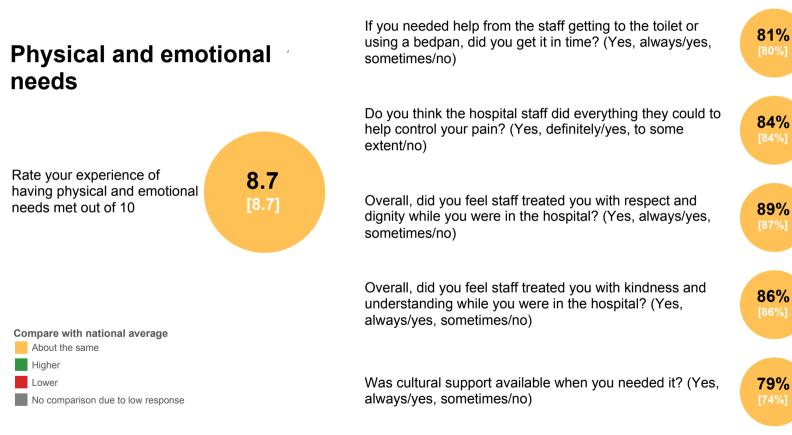


\* Attached with figures indicates fewer than 30 responses

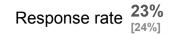
Lower

No comparison due to low response

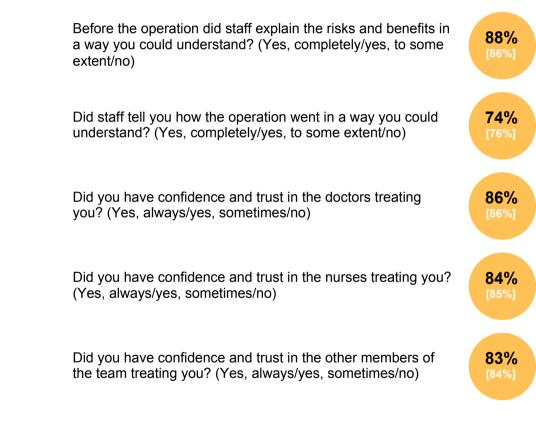




Percentage in highest category (excl. N/A)



Percentage in highest category (excl. N/A)



### Additional questions

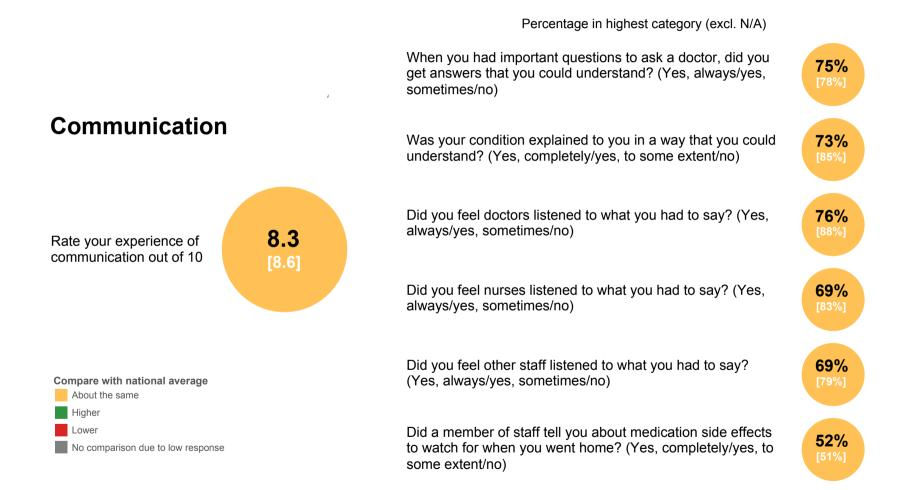
Compare with national average

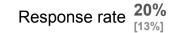
No comparison due to low response

About the same

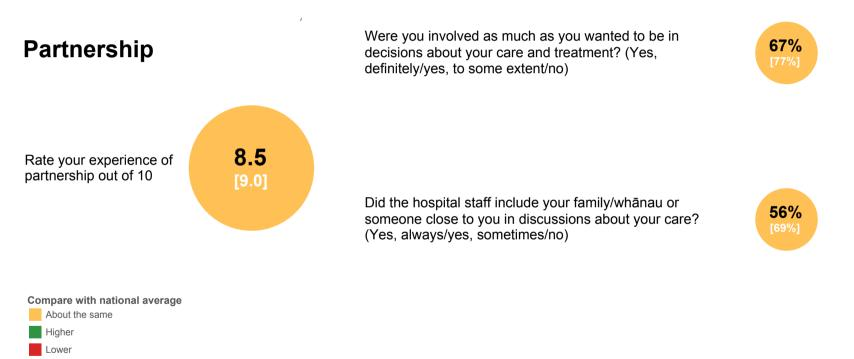
Higher

\* Attached with figures indicates fewer than 30 responses

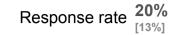




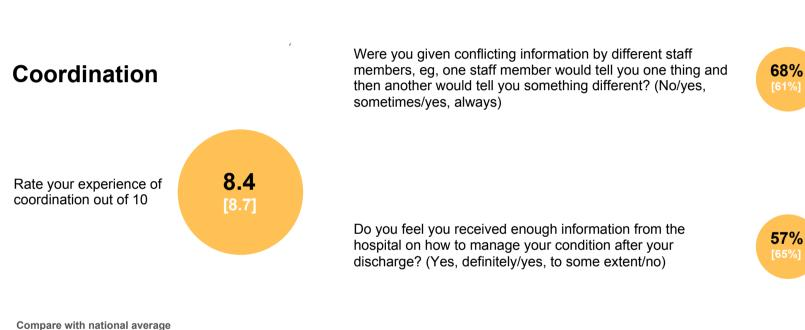
Percentage in highest category (excl. N/A)

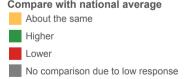


No comparison due to low response

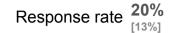


Percentage in highest category (excl. N/A)





\* Attached with figures indicates fewer than 30 responses

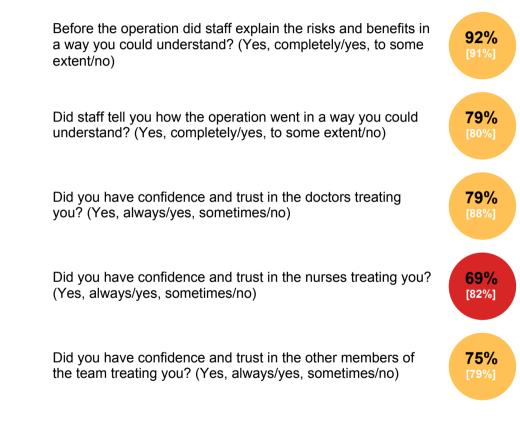


Percentage in highest category (excl. N/A)

#### If you needed help from the staff getting to the toilet or 78% using a bedpan, did you get it in time? (Yes, always/yes, Physical and emotional sometimes/no) needs Do you think the hospital staff did everything they could to 78% help control your pain? (Yes, definitely/yes, to some extent/no) Rate your experience of 8.6 having physical and emotional Overall, did you feel staff treated you with respect and [8.5] needs met out of 10 83% dignity while you were in the hospital? (Yes, always/yes, sometimes/no) Overall, did you feel staff treated you with kindness and 81% understanding while you were in the hospital? (Yes, always/yes, sometimes/no) Compare with national average About the same Higher Was cultural support available when you needed it? (Yes, 86% Lower always/yes, sometimes/no) No comparison due to low response

\* Attached with figures indicates fewer than 30 responses

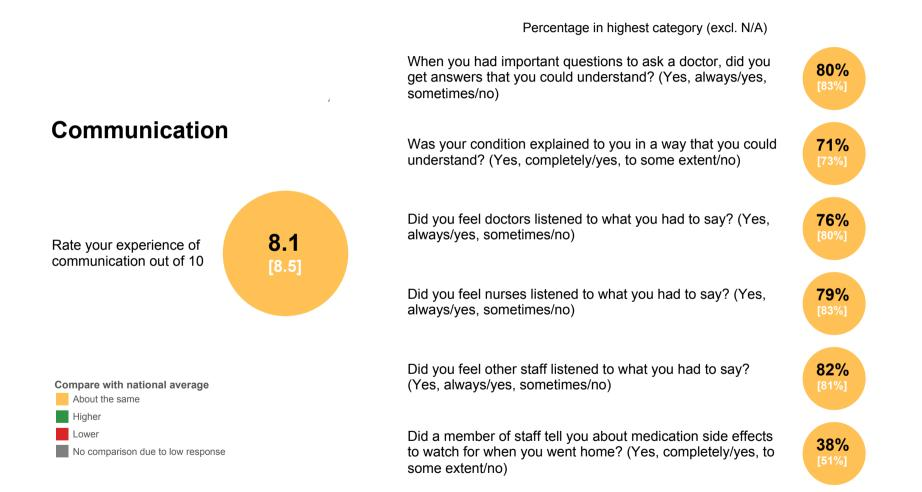
Percentage in highest category (excl. N/A)



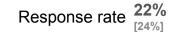
### **Additional questions**

Compare with national average About the same Higher Lower No comparison due to low response

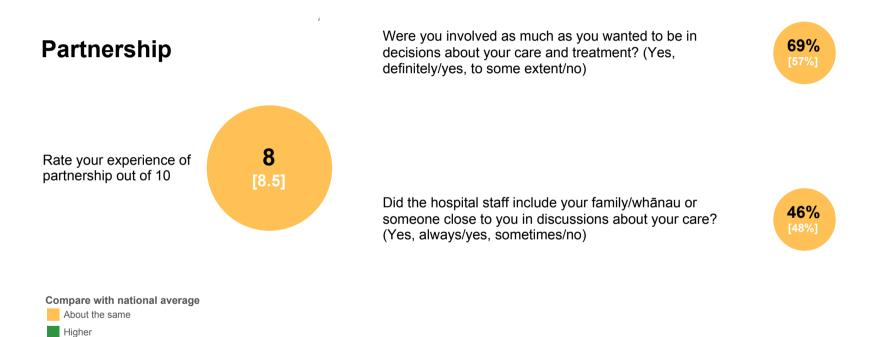
\* Attached with figures indicates fewer than 30 responses



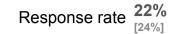
\* Attached with figures indicates fewer than 30 responses



Percentage in highest category (excl. N/A)



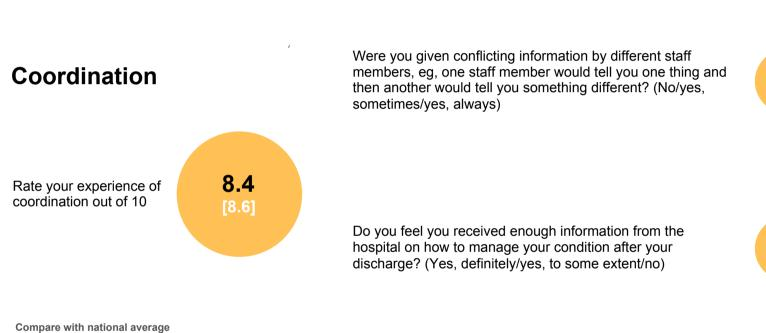
Lower No comparison due to low response

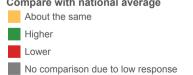


68%

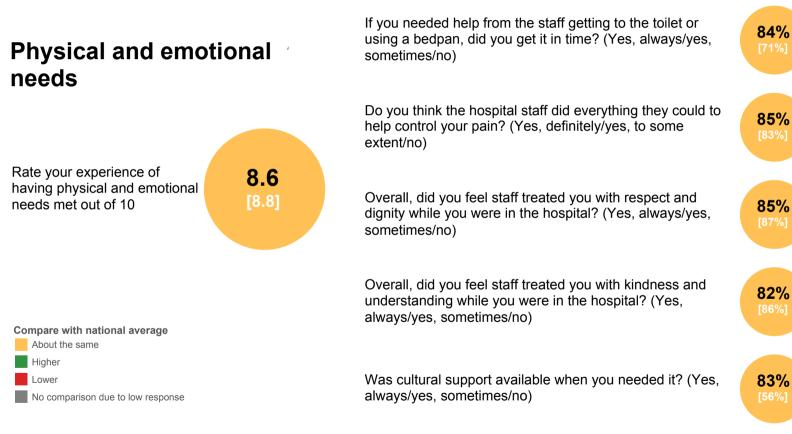
52%

Percentage in highest category (excl. N/A)

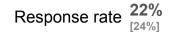




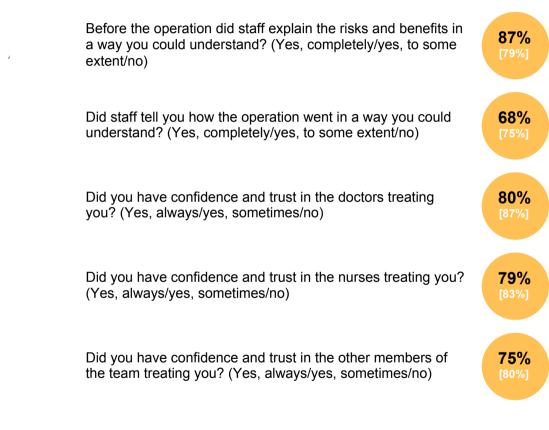
\* Attached with figures indicates fewer than 30 responses



### Percentage in highest category (excl. N/A)



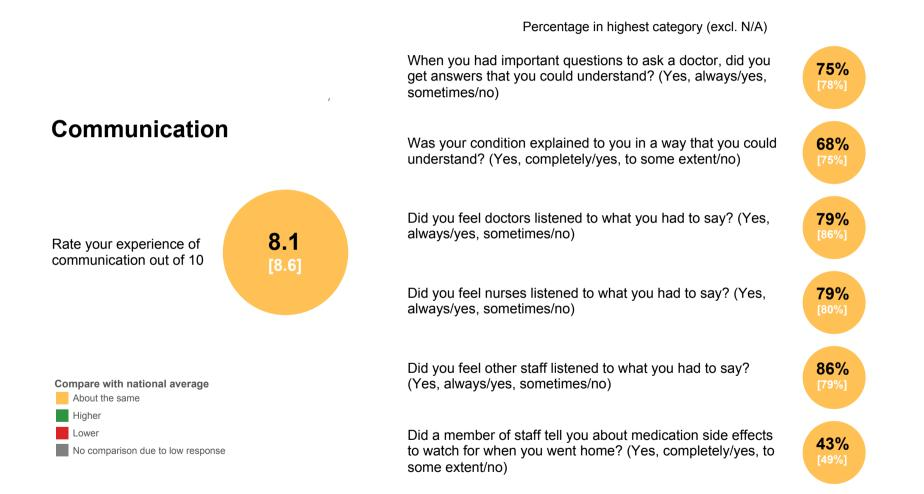
Percentage in highest category (excl. N/A)

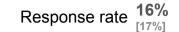


**Additional questions** 

Compare with national average About the same Higher Lower No comparison due to low response

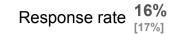
\* Attached with figures indicates fewer than 30 responses



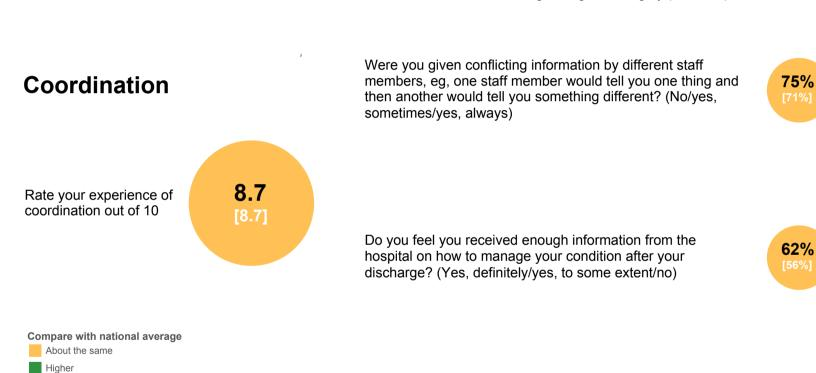


Percentage in highest category (excl. N/A)





Percentage in highest category (excl. N/A)



\* Attached with figures indicates fewer than 30 responses

Lower

No comparison due to low response

93%

[75%]

93%

92%

87%

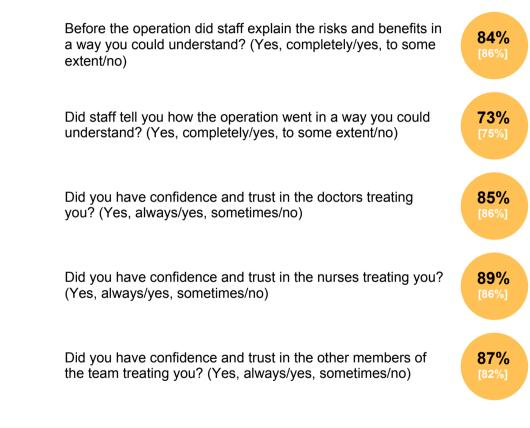
92%

Percentage in highest category (excl. N/A)

#### If you needed help from the staff getting to the toilet or using a bedpan, did you get it in time? (Yes, always/yes, Physical and emotional sometimes/no) needs Do you think the hospital staff did everything they could to help control your pain? (Yes, definitely/yes, to some extent/no) Rate your experience of 8.8 having physical and emotional Overall, did you feel staff treated you with respect and [8.9] needs met out of 10 dignity while you were in the hospital? (Yes, always/yes, sometimes/no) Overall, did you feel staff treated you with kindness and understanding while you were in the hospital? (Yes, always/yes, sometimes/no) Compare with national average About the same Higher Was cultural support available when you needed it? (Yes, Lower always/yes, sometimes/no) No comparison due to low response

\* Attached with figures indicates fewer than 30 responses

Percentage in highest category (excl. N/A)



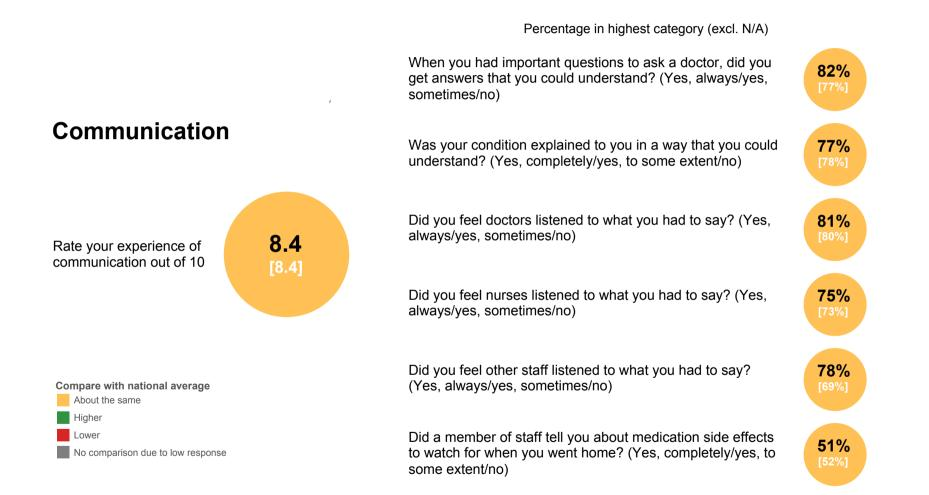
### Additional questions

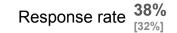
Higher Lower No comparison due to low response

Compare with national average

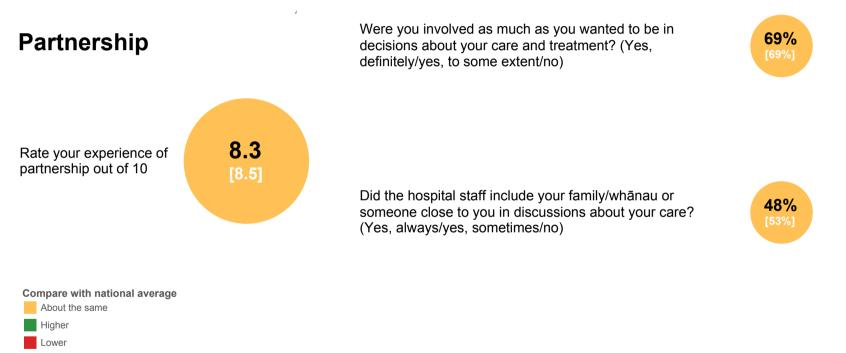
About the same

\* Attached with figures indicates fewer than 30 responses

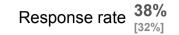




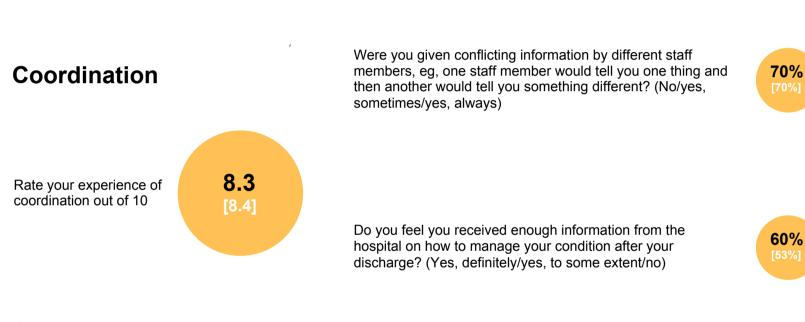
Percentage in highest category (excl. N/A)

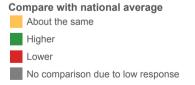


No comparison due to low response

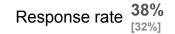


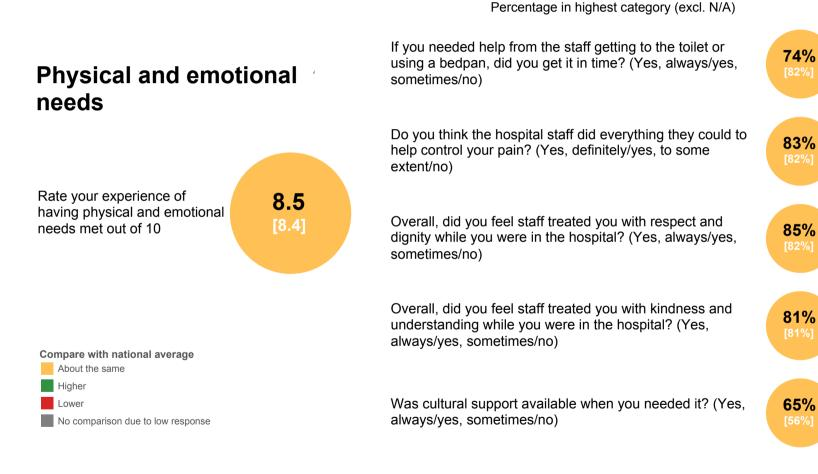
Percentage in highest category (excl. N/A)



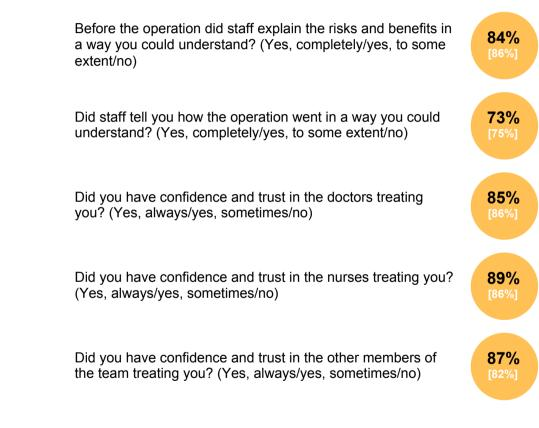


\* Attached with figures indicates fewer than 30 responses





Percentage in highest category (excl. N/A)

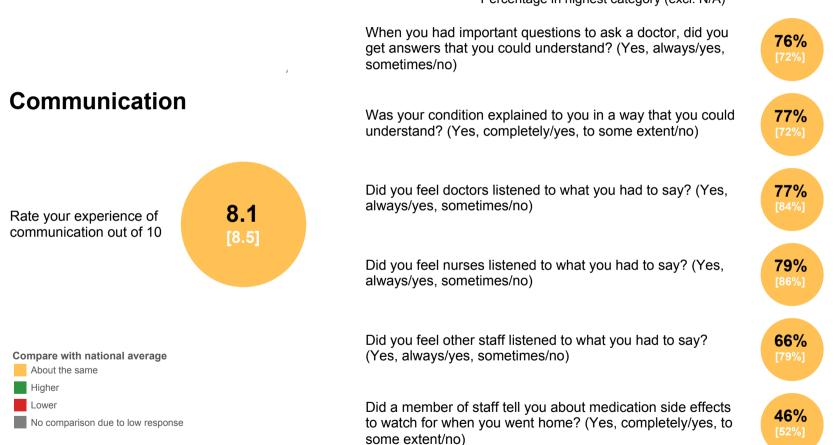


**Additional questions** 

Compare with national average About the same Higher Lower

No comparison due to low response

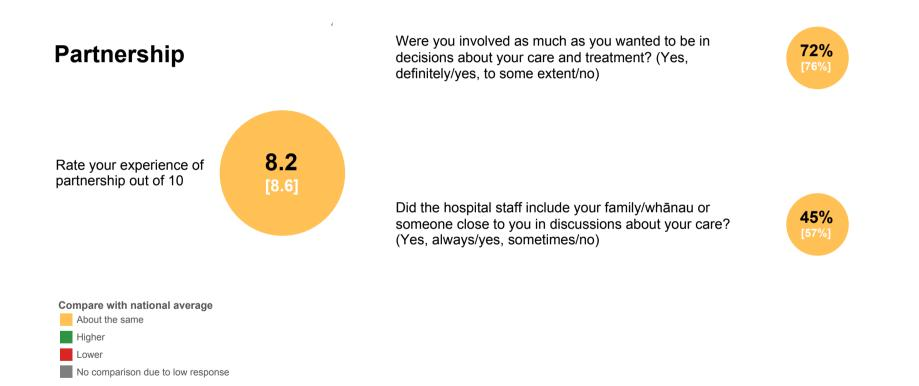
\* Attached with figures indicates fewer than 30 responses



Percentage in highest category (excl. N/A)

Response rate 17%

Percentage in highest category (excl. N/A)



Response rate 17%

Percentage in highest category (excl. N/A)



Were you given conflicting information by different staff members, eg, one staff member would tell you one thing and then another would tell you something different? (No/yes,

71%

hospital on how to manage your condition after your discharge? (Yes, definitely/yes, to some extent/no)

**59%** 

Higher Lower

No comparison due to low response

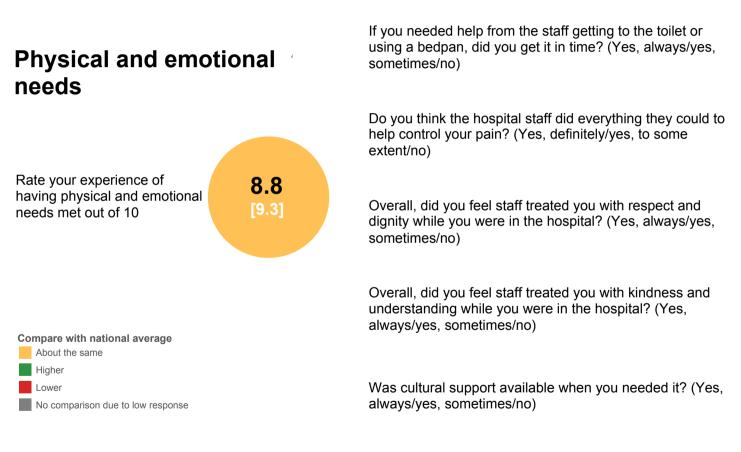
83%

79%

85%

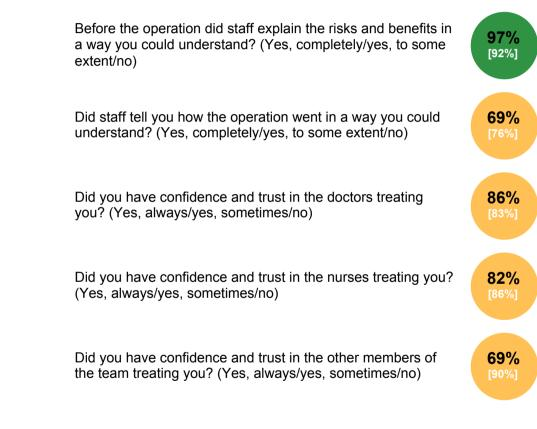
81%

78%



Percentage in highest category (excl. N/A)

Percentage in highest category (excl. N/A)



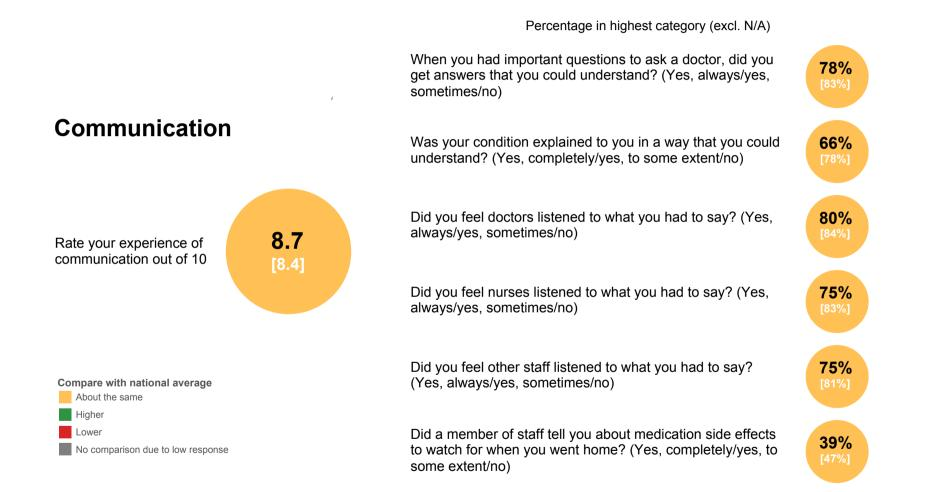
### **Additional questions**

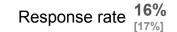
No comparison due to low response

Compare with national average

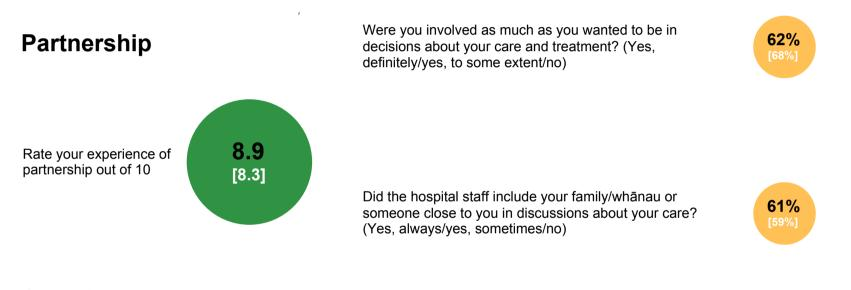
About the same

Higher

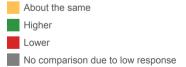


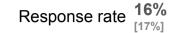


Percentage in highest category (excl. N/A)

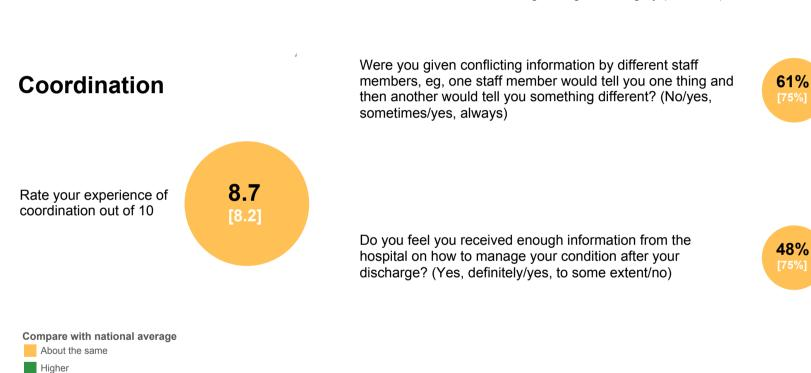


Compare with national average



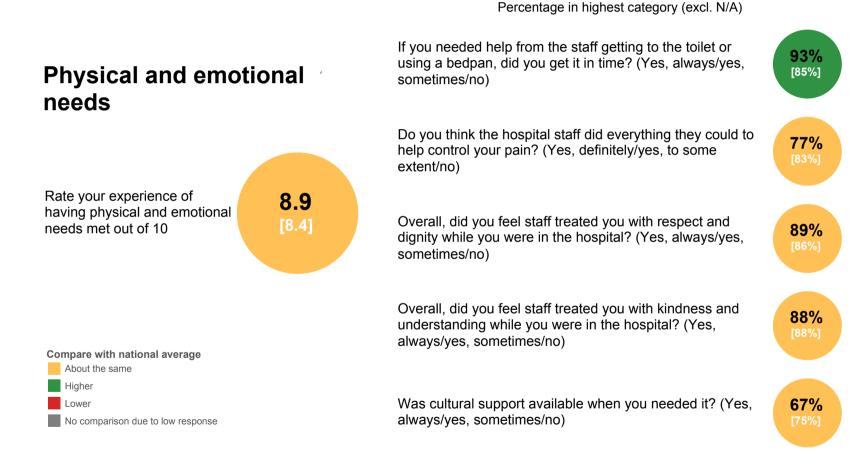


Percentage in highest category (excl. N/A)

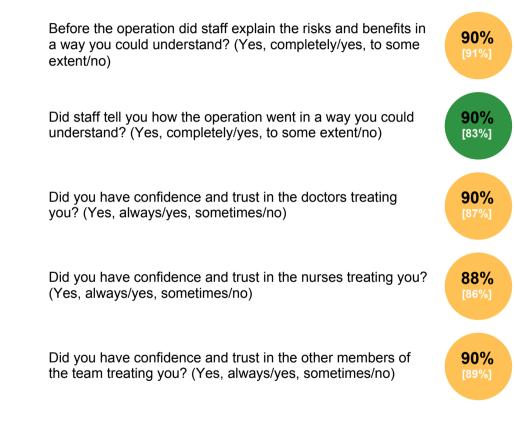


Lower No comparison due to low response

\* Attached with figures indicates fewer than 30 responses



Percentage in highest category (excl. N/A)



### **Additional questions**

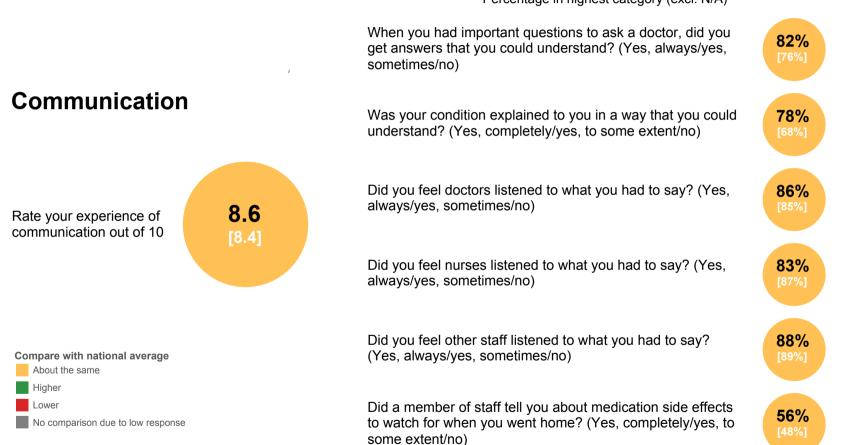
Compare with national average

No comparison due to low response

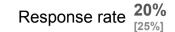
About the same

Higher

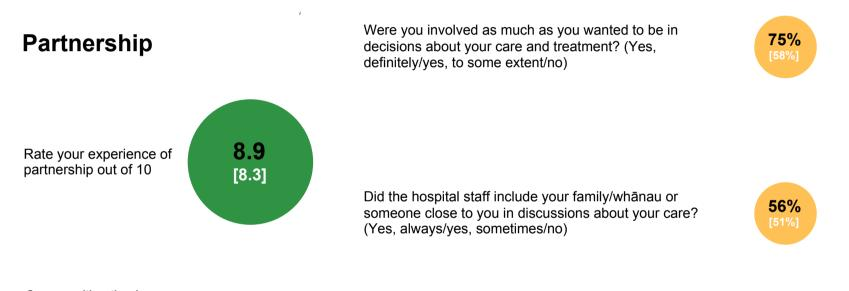
\* Attached with figures indicates fewer than 30 responses



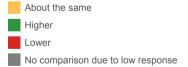
Percentage in highest category (excl. N/A)



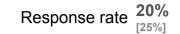
Percentage in highest category (excl. N/A)



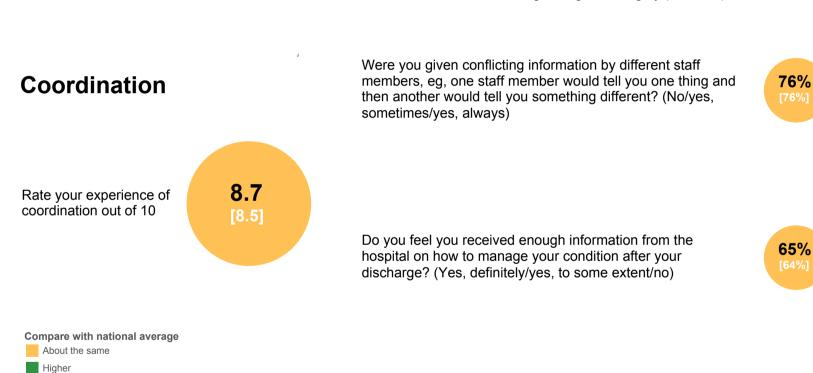
Compare with national average



\* Attached with figures indicates fewer than 30 responses



Percentage in highest category (excl. N/A)



Lower

No comparison due to low response

82%

87%

92%

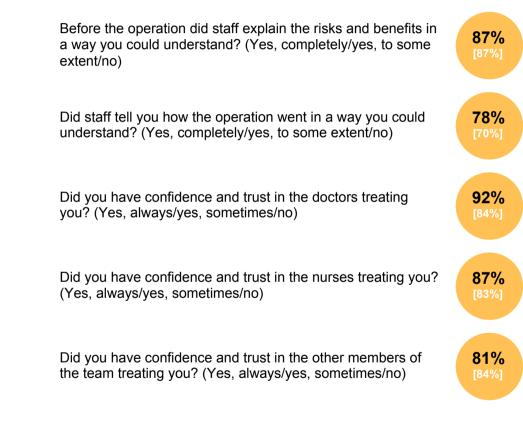
87%

86%

Percentage in highest category (excl. N/A)

#### If you needed help from the staff getting to the toilet or using a bedpan, did you get it in time? (Yes, always/yes, Physical and emotional sometimes/no) needs Do you think the hospital staff did everything they could to help control your pain? (Yes, definitely/yes, to some extent/no) Rate your experience of 8.9 having physical and emotional Overall, did you feel staff treated you with respect and [8.6] needs met out of 10 dignity while you were in the hospital? (Yes, always/yes, sometimes/no) Overall, did you feel staff treated you with kindness and understanding while you were in the hospital? (Yes, always/yes, sometimes/no) Compare with national average About the same Higher Was cultural support available when you needed it? (Yes, Lower always/yes, sometimes/no) No comparison due to low response

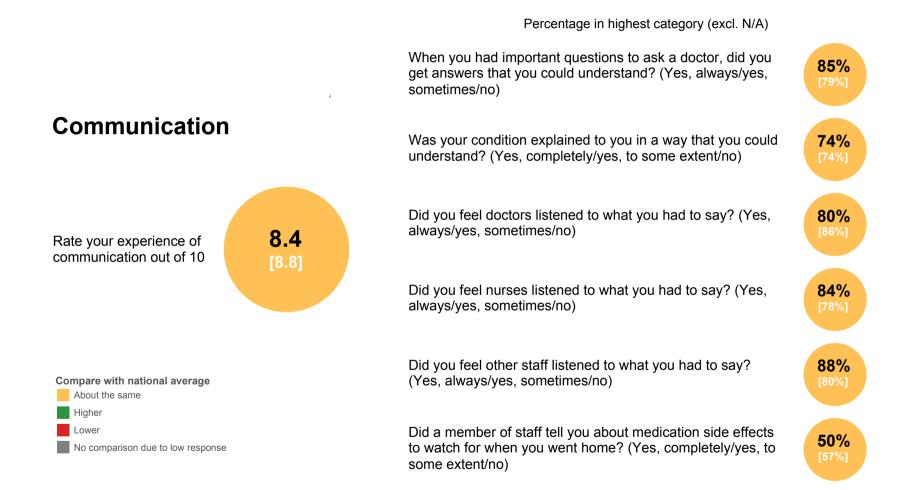
Percentage in highest category (excl. N/A)

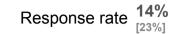


#### **Additional questions**

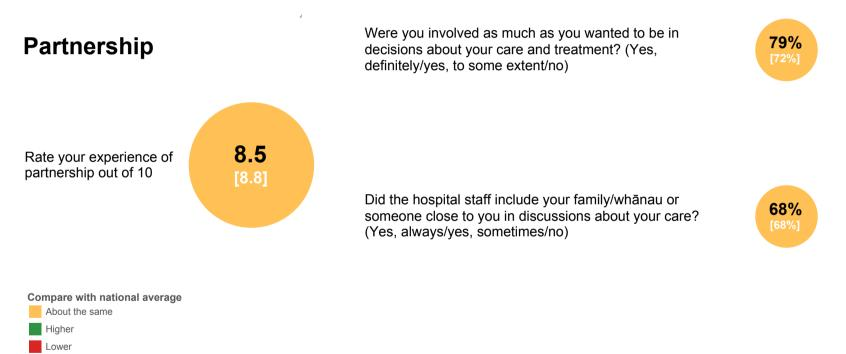
Compare with national average About the same Higher Lower No comparison due to low response

\* Attached with figures indicates fewer than 30 responses

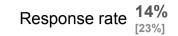




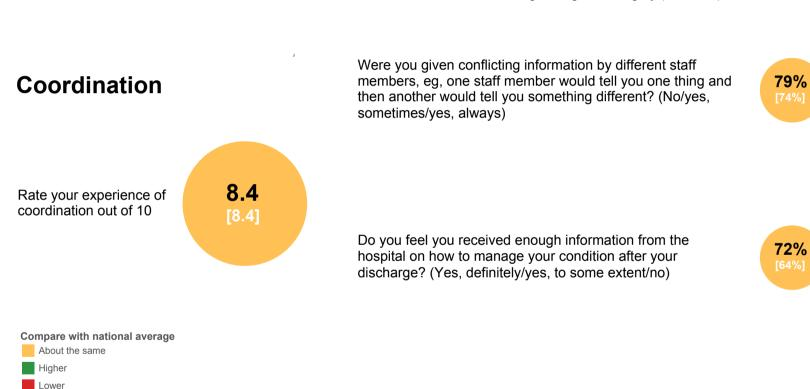
Percentage in highest category (excl. N/A)



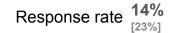
No comparison due to low response

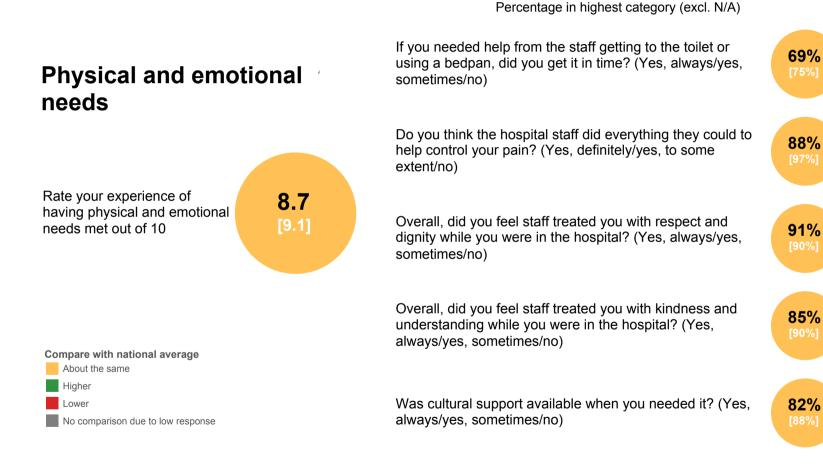


Percentage in highest category (excl. N/A)

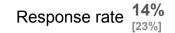


No comparison due to low response

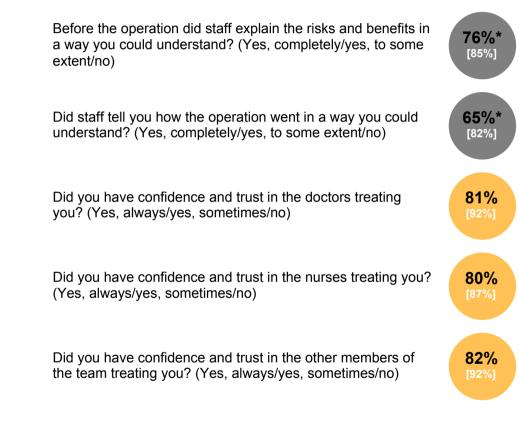




\* Attached with figures indicates fewer than 30 responses



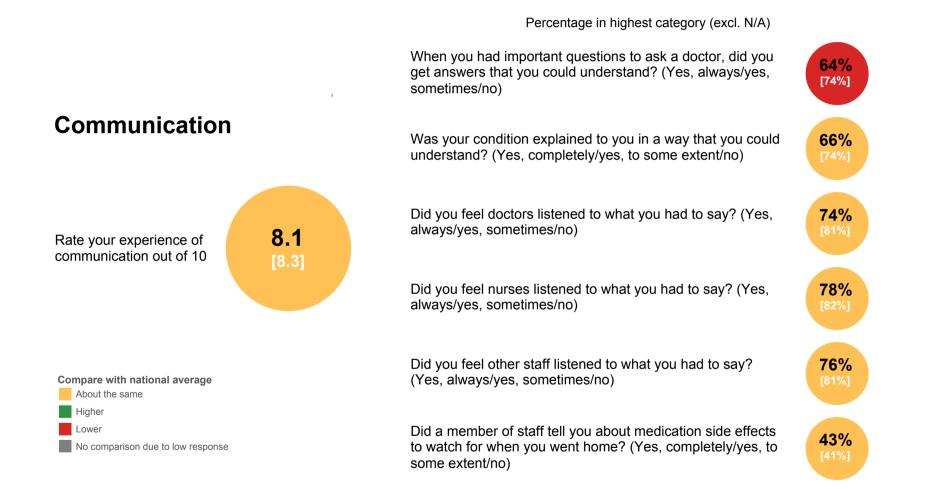
Percentage in highest category (excl. N/A)



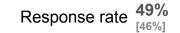
#### **Additional questions**

Compare with national average About the same Higher Lower No comparison due to low response

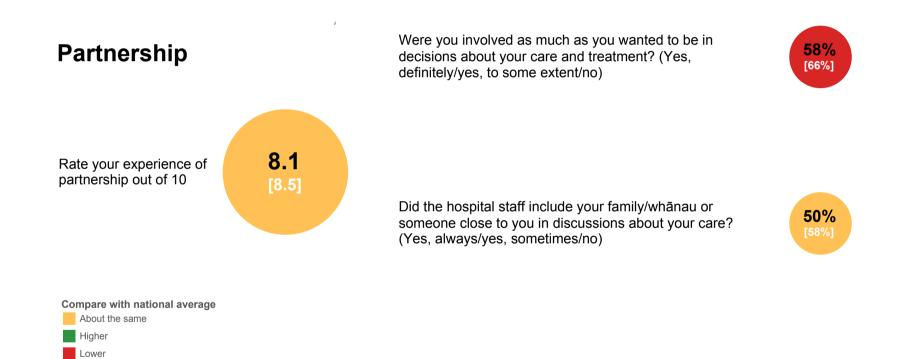
\* Attached with figures indicates fewer than 30 responses



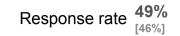
\* Attached with figures indicates fewer than 30 responses



Percentage in highest category (excl. N/A)



No comparison due to low response



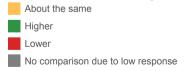
Percentage in highest category (excl. N/A)

# CoordinationWere you given conflicting information by different staff<br/>members, eg, one staff member would tell you one thing and<br/>then another would tell you something different? (No/yes,<br/>sometimes/yes, always)Rate your experience of<br/>coordination out of 107.9<br/>[8.2]Do you feel you received enough information from the<br/>hospital on how to manage your condition after your<br/>discharge? (Yes, definitely/yes, to some extent/no)

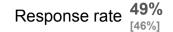
**55%** [56%]

68%

#### Compare with national average

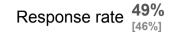


\* Attached with figures indicates fewer than 30 responses

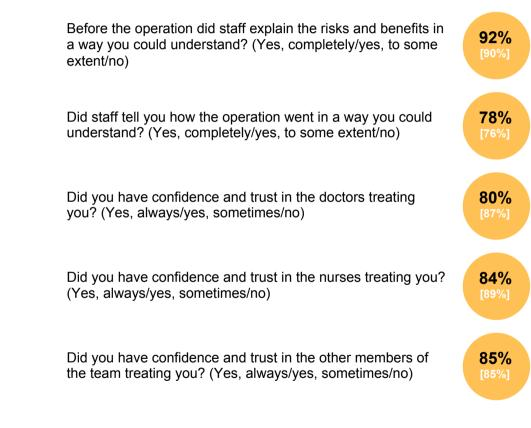


#### If you needed help from the staff getting to the toilet or 69% using a bedpan, did you get it in time? (Yes, always/yes, Physical and emotional [85%] sometimes/no) needs Do you think the hospital staff did everything they could to 84% help control your pain? (Yes, definitely/yes, to some extent/no) Rate your experience of 8.4 having physical and emotional Overall, did you feel staff treated you with respect and [8.7] needs met out of 10 89% dignity while you were in the hospital? (Yes, always/yes, sometimes/no) Overall, did you feel staff treated you with kindness and 85% understanding while you were in the hospital? (Yes, always/yes, sometimes/no) Compare with national average About the same Higher Was cultural support available when you needed it? (Yes, 81% Lower always/yes, sometimes/no) No comparison due to low response

Percentage in highest category (excl. N/A)



Percentage in highest category (excl. N/A)



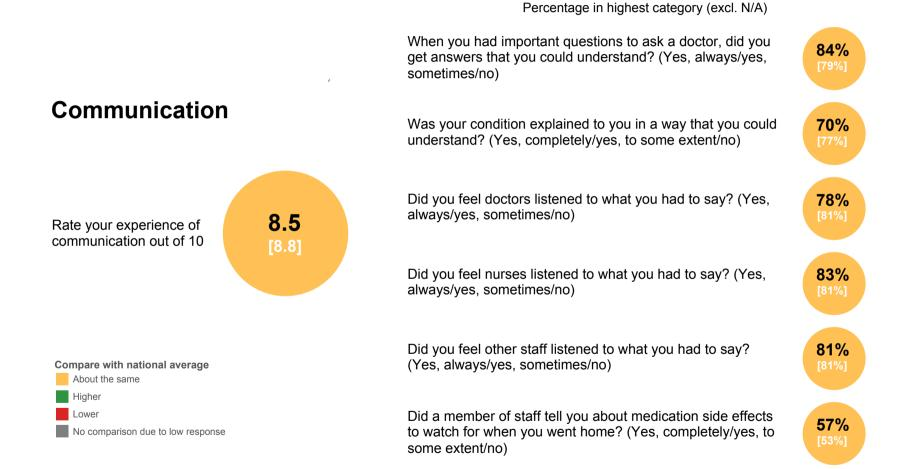
#### Additional questions

Higher Lower No comparison due to low response

Compare with national average

About the same

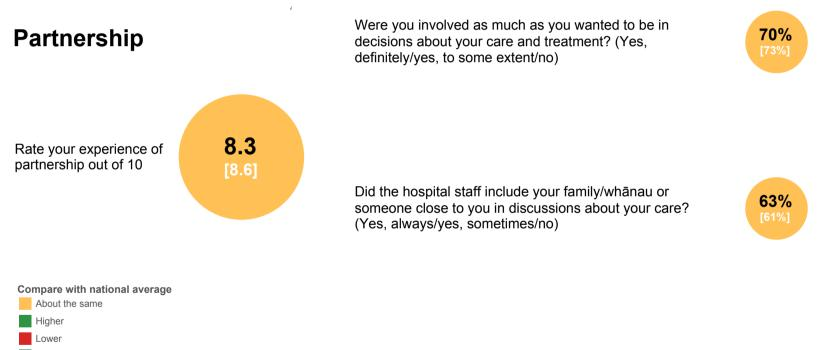
Response rate <sup>26%</sup>
<sub>[37%]</sub>



\* Attached with figures indicates fewer than 30 responses

Response rate <sup>26%</sup>
<sub>[37%]</sub>

Percentage in highest category (excl. N/A)



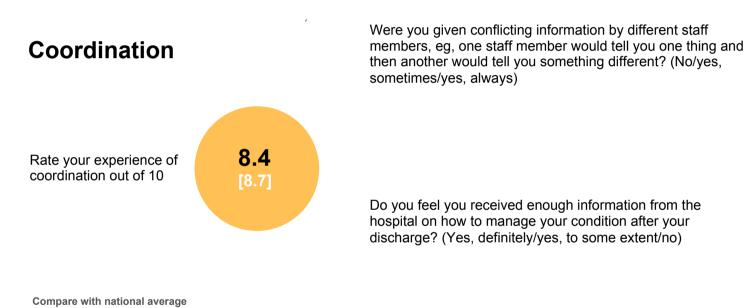
No comparison due to low response

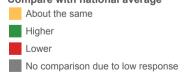
Response rate <sup>26%</sup>

76%

60%

Percentage in highest category (excl. N/A)





\* Attached with figures indicates fewer than 30 responses

Response rate <sup>26%</sup>

94%

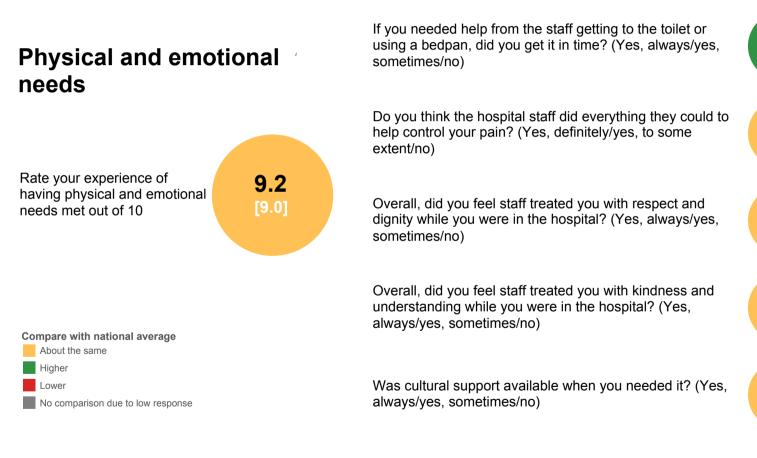
[80%]

85%

93%

91%

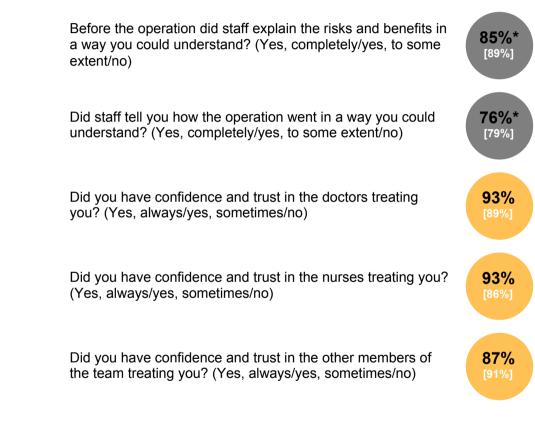
83%



Percentage in highest category (excl. N/A)

Response rate <sup>26%</sup>

Percentage in highest category (excl. N/A)



#### **Additional questions**

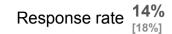
Compare with national average

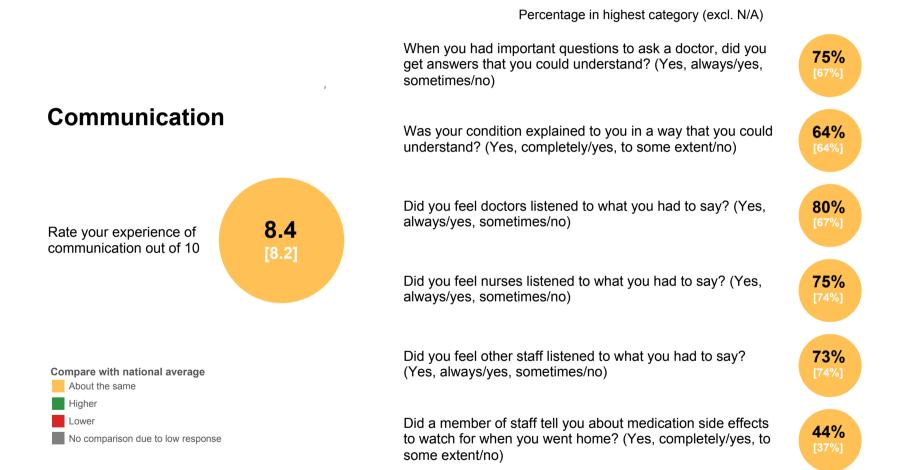
No comparison due to low response

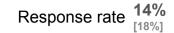
About the same

Higher

\* Attached with figures indicates fewer than 30 responses

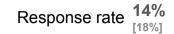




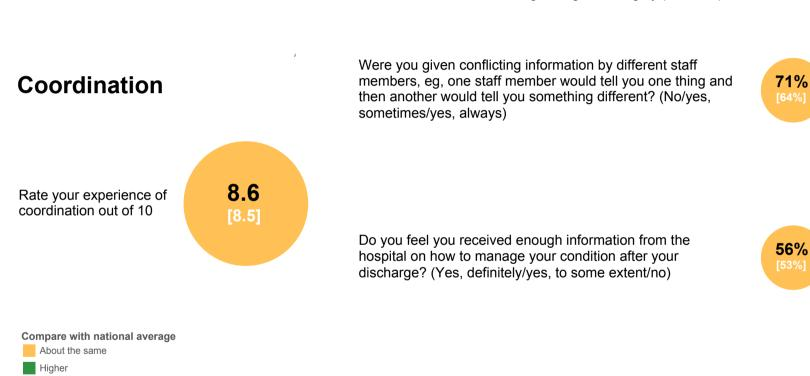


Percentage in highest category (excl. N/A)

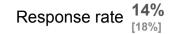




Percentage in highest category (excl. N/A)



Lower No comparison due to low response



76%

86%

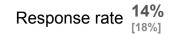
85%

85%

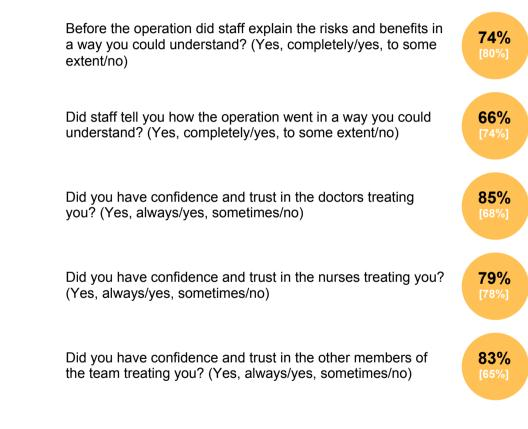
80%

#### If you needed help from the staff getting to the toilet or using a bedpan, did you get it in time? (Yes, always/yes, Physical and emotional sometimes/no) needs Do you think the hospital staff did everything they could to help control your pain? (Yes, definitely/yes, to some extent/no) Rate your experience of 8.6 having physical and emotional Overall, did you feel staff treated you with respect and needs met out of 10 dignity while you were in the hospital? (Yes, always/yes, sometimes/no) Overall, did you feel staff treated you with kindness and understanding while you were in the hospital? (Yes, always/yes, sometimes/no) Compare with national average About the same Higher Was cultural support available when you needed it? (Yes, Lower always/yes, sometimes/no) No comparison due to low response

Percentage in highest category (excl. N/A)



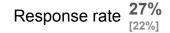
Percentage in highest category (excl. N/A)

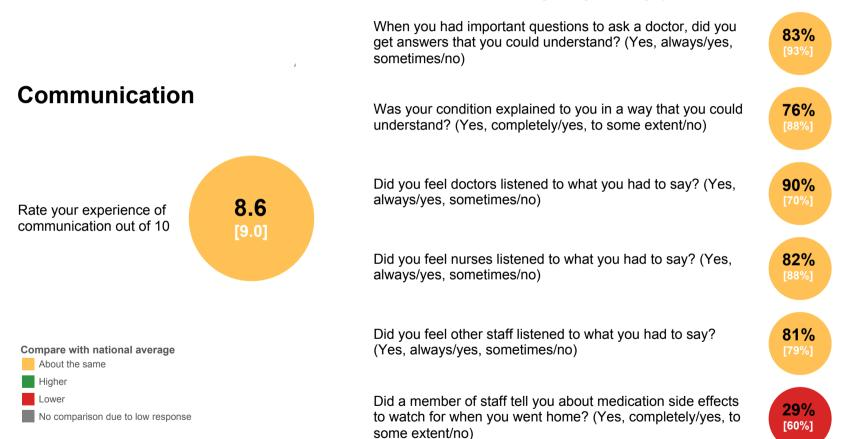


#### **Additional questions**

Compare with national average About the same Higher Lower No comparison due to low response

\* Attached with figures indicates fewer than 30 responses

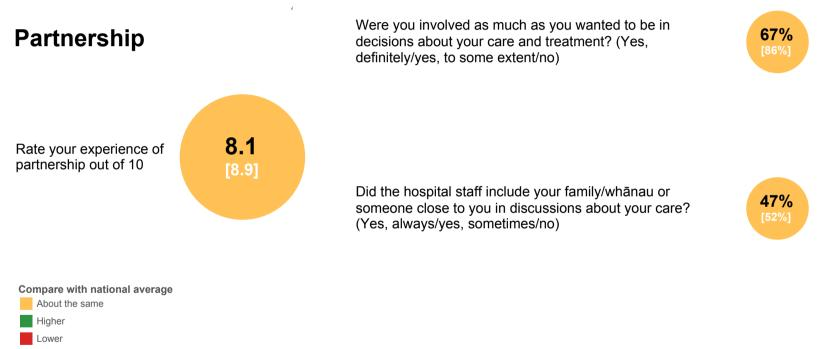




Percentage in highest category (excl. N/A)

Response rate 27%

Percentage in highest category (excl. N/A)



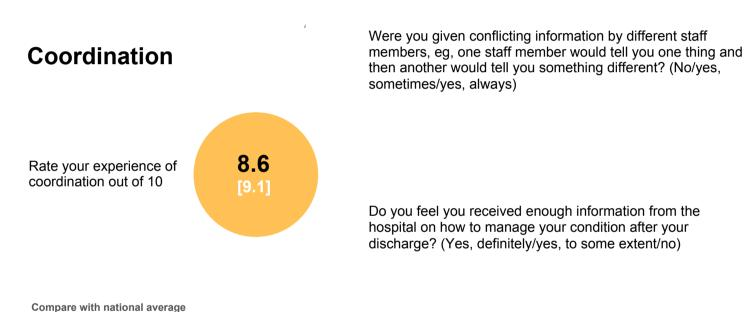
No comparison due to low response

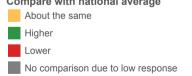
Response rate <sup>27%</sup>
<sup>[22%]</sup>

74%

71%

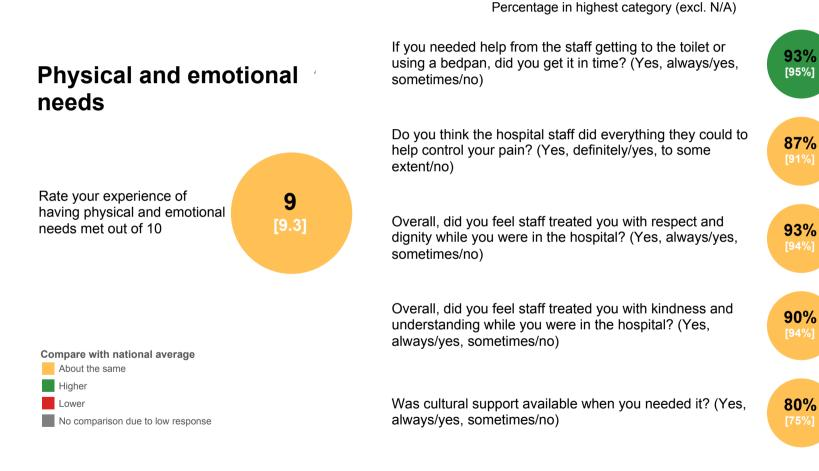
Percentage in highest category (excl. N/A)





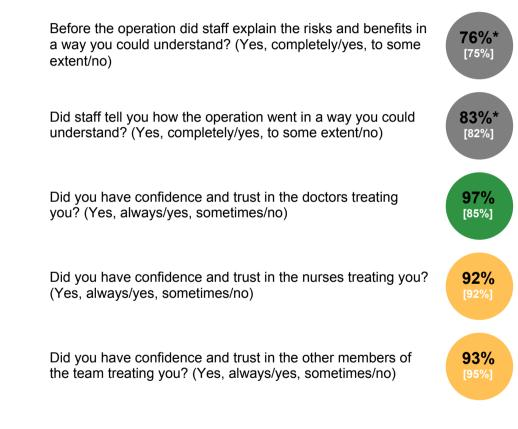
\* Attached with figures indicates fewer than 30 responses

Response rate <sup>27%</sup>
<sub>[22%]</sub>



Response rate <sup>27%</sup>
<sup>[22%]</sup>

Percentage in highest category (excl. N/A)



#### **Additional questions**

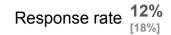
Compare with national average

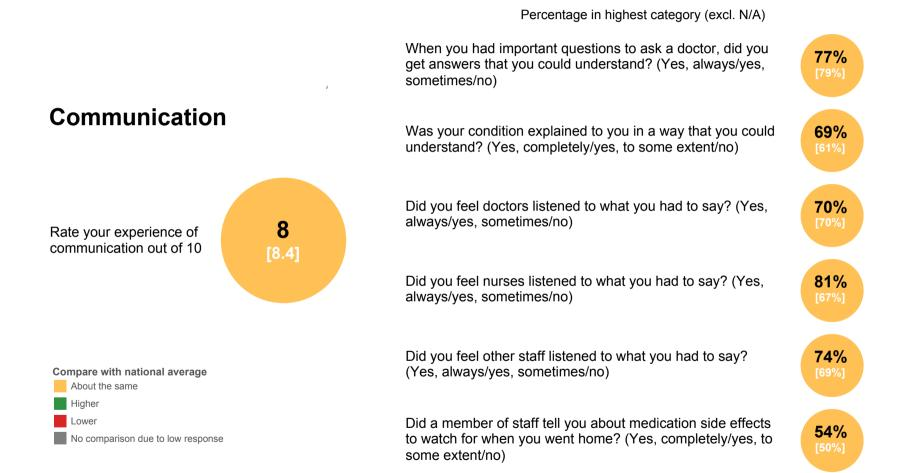
No comparison due to low response

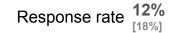
About the same

Higher

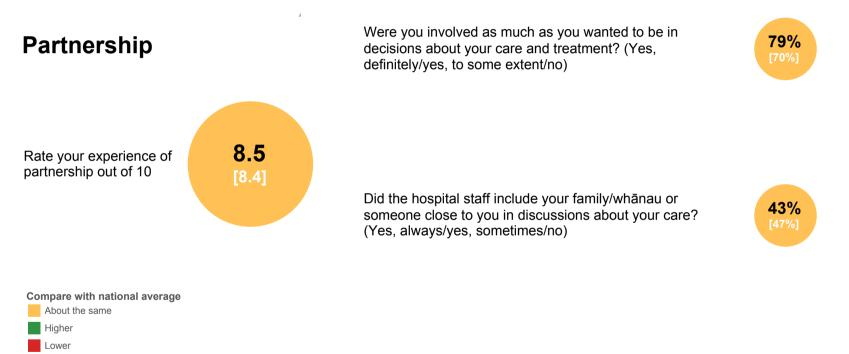
\* Attached with figures indicates fewer than 30 responses



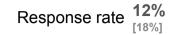




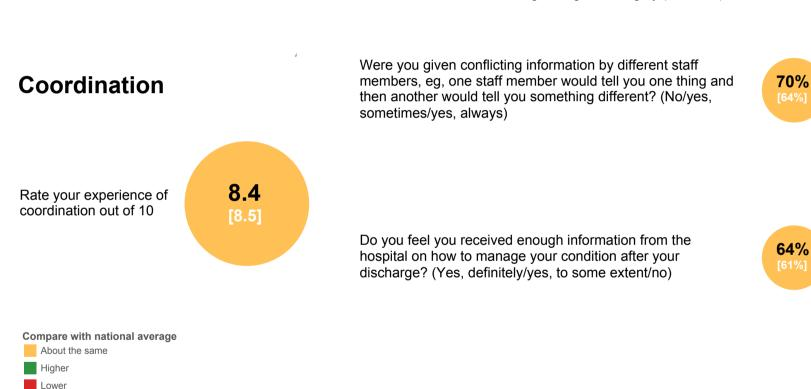
Percentage in highest category (excl. N/A)



No comparison due to low response

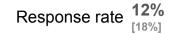


Percentage in highest category (excl. N/A)



\* Attached with figures indicates fewer than 30 responses

No comparison due to low response



83%

80%

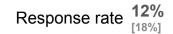
82%

77%

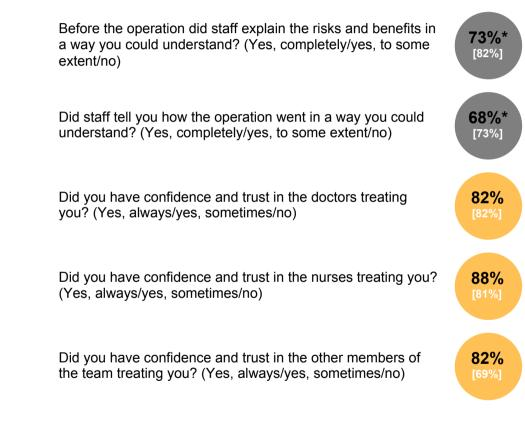
67%

#### If you needed help from the staff getting to the toilet or using a bedpan, did you get it in time? (Yes, always/yes, Physical and emotional sometimes/no) needs Do you think the hospital staff did everything they could to help control your pain? (Yes, definitely/yes, to some extent/no) Rate your experience of 8.8 having physical and emotional Overall, did you feel staff treated you with respect and [8.6] needs met out of 10 dignity while you were in the hospital? (Yes, always/yes, sometimes/no) Overall, did you feel staff treated you with kindness and understanding while you were in the hospital? (Yes, always/yes, sometimes/no) Compare with national average About the same Higher Was cultural support available when you needed it? (Yes, Lower always/yes, sometimes/no) No comparison due to low response

Percentage in highest category (excl. N/A)



Percentage in highest category (excl. N/A)



#### **Additional questions**

Compare with national average

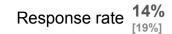
No comparison due to low response

About the same

Higher

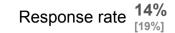
\* Attached with figures indicates fewer than 30 responses

#### Taranaki DHB



Percentage in highest category (excl. N/A)





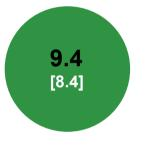
Percentage in highest category (excl. N/A)

Were you involved as much as you wanted to be in decisions about your care and treatment? (Yes, definitely/yes, to some extent/no)



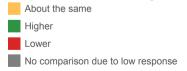
Rate your experience of partnership out of 10

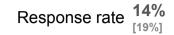
Partnership



Did the hospital staff include your family/whānau or someone close to you in discussions about your care? (Yes, always/yes, sometimes/no) **68%** [63%]

#### Compare with national average





88%

[79%]

84%

[58%]

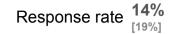
Percentage in highest category (excl. N/A)

# Coordination Were you given conflicting information by different staff members, eg, one staff member would tell you one thing and then another would tell you something different? (No/yes, sometimes/yes, always) Rate your experience of coordination out of 10 9.1 8.4] Do you feel you received enough information from the hospital on how to manage your condition after your discharge? (Yes, definitely/yes, to some extent/no)

\* Attached with figures indicates fewer than 30 responses

No comparison due to low response

Higher Lower



81%

95%

[80%]

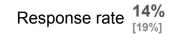
95%

93%

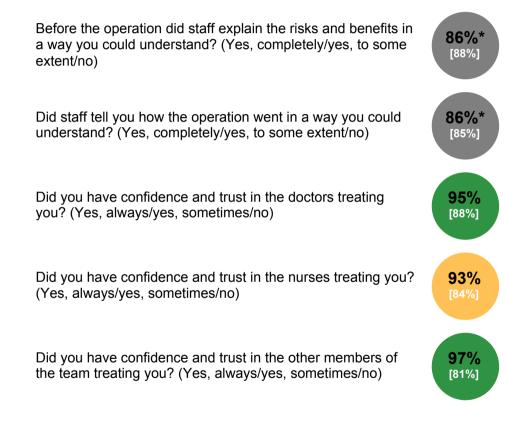
78%

Percentage in highest category (excl. N/A)





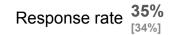
Percentage in highest category (excl. N/A)

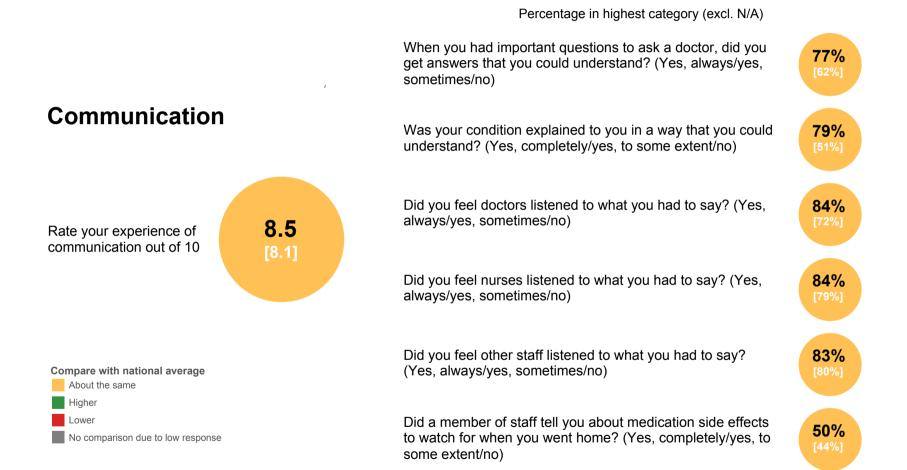


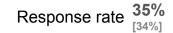


Compare with national average About the same Higher Lower

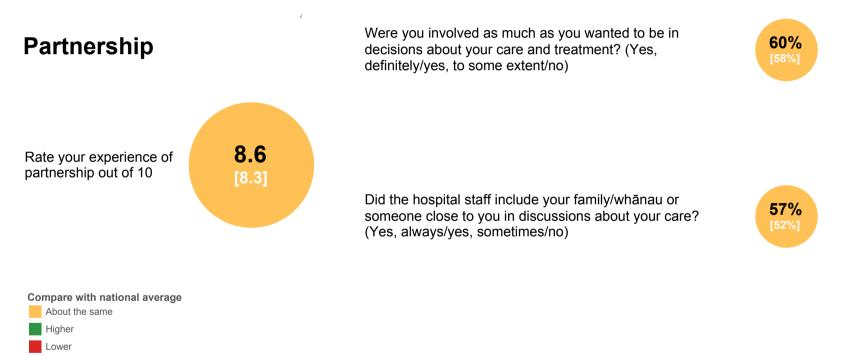
No comparison due to low response



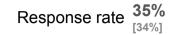




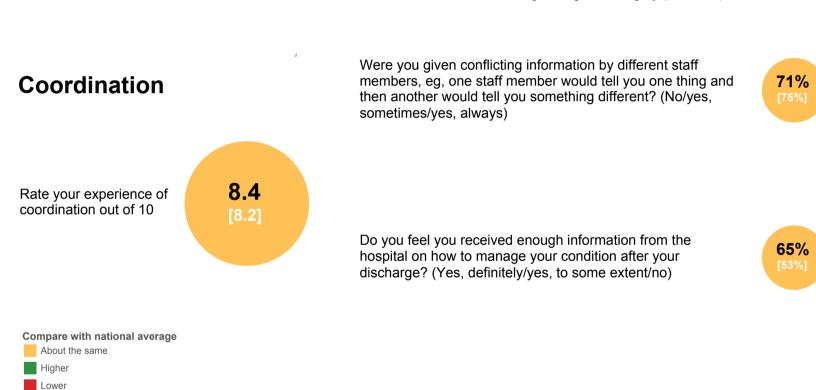
Percentage in highest category (excl. N/A)



No comparison due to low response

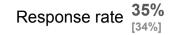


Percentage in highest category (excl. N/A)



#### \* Attached with figures indicates fewer than 30 responses

No comparison due to low response



81%

84%

94%

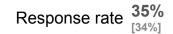
92%

79%

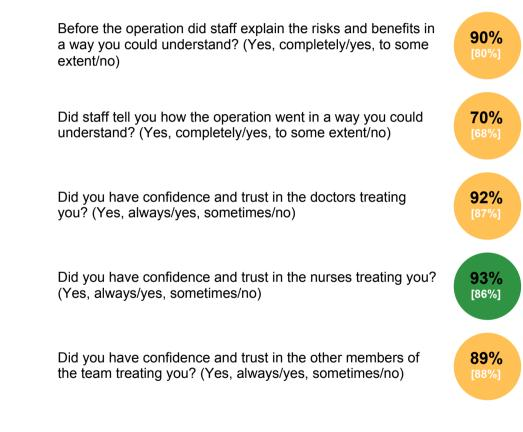
Percentage in highest category (excl. N/A)

#### If you needed help from the staff getting to the toilet or using a bedpan, did you get it in time? (Yes, always/yes, Physical and emotional sometimes/no) needs Do you think the hospital staff did everything they could to help control your pain? (Yes, definitely/yes, to some extent/no) Rate your experience of 8.8 having physical and emotional Overall, did you feel staff treated you with respect and [8.7] needs met out of 10 dignity while you were in the hospital? (Yes, always/yes, sometimes/no) Overall, did you feel staff treated you with kindness and understanding while you were in the hospital? (Yes, always/yes, sometimes/no) Compare with national average About the same Higher Was cultural support available when you needed it? (Yes, Lower always/yes, sometimes/no) No comparison due to low response

\* Attached with figures indicates fewer than 30 responses



Percentage in highest category (excl. N/A)



## Additional questions

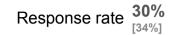
\* Attached with figures indicates fewer than 30 responses

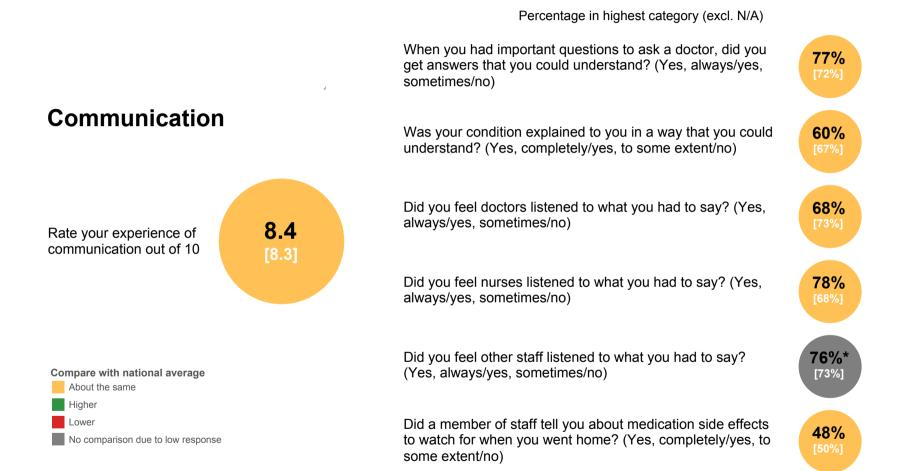
Compare with national average

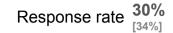
No comparison due to low response

About the same

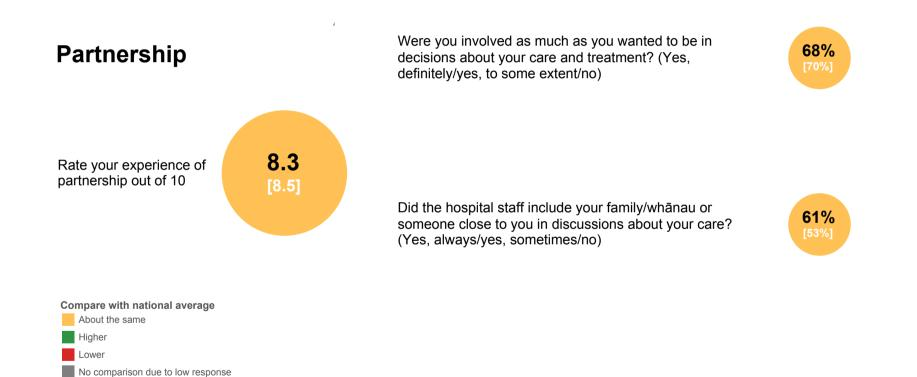
Higher

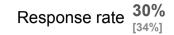




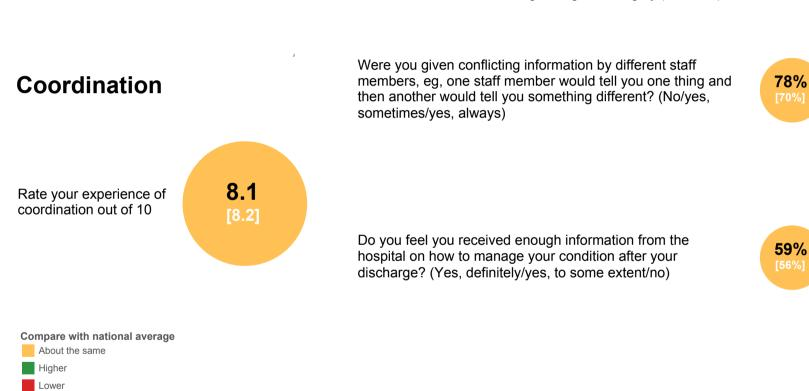


Percentage in highest category (excl. N/A)



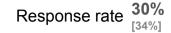


Percentage in highest category (excl. N/A)



#### \* Attached with figures indicates fewer than 30 responses

No comparison due to low response



82%

74%

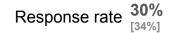
87%

87%

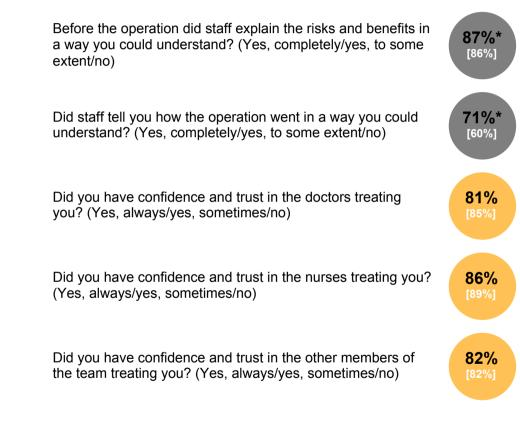
63%

#### If you needed help from the staff getting to the toilet or using a bedpan, did you get it in time? (Yes, always/yes, Physical and emotional sometimes/no) needs Do you think the hospital staff did everything they could to help control your pain? (Yes, definitely/yes, to some extent/no) Rate your experience of 8.5 having physical and emotional Overall, did you feel staff treated you with respect and [8.7] needs met out of 10 dignity while you were in the hospital? (Yes, always/yes, sometimes/no) Overall, did you feel staff treated you with kindness and understanding while you were in the hospital? (Yes, always/yes, sometimes/no) Compare with national average About the same Higher Was cultural support available when you needed it? (Yes, Lower always/yes, sometimes/no) No comparison due to low response

Percentage in highest category (excl. N/A)



Percentage in highest category (excl. N/A)

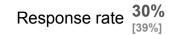


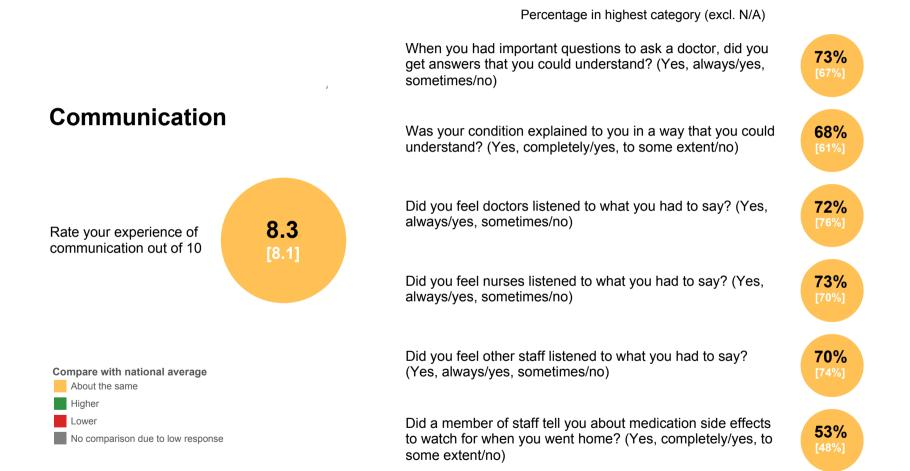
## **Additional questions**

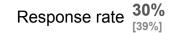
About the same Higher Lower No comparison due to low response

Compare with national average

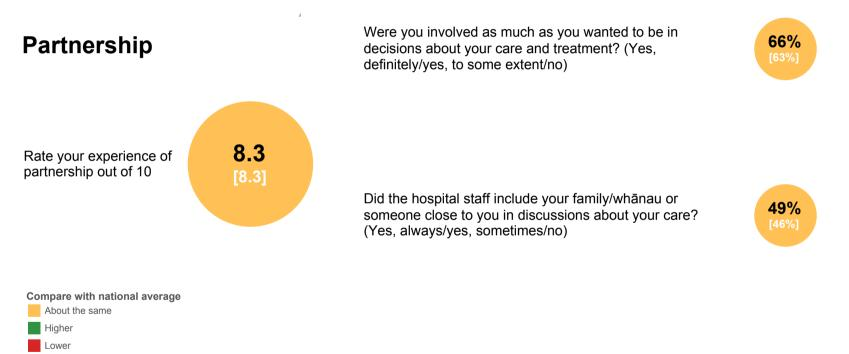
\* Attached with figures indicates fewer than 30 responses



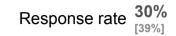




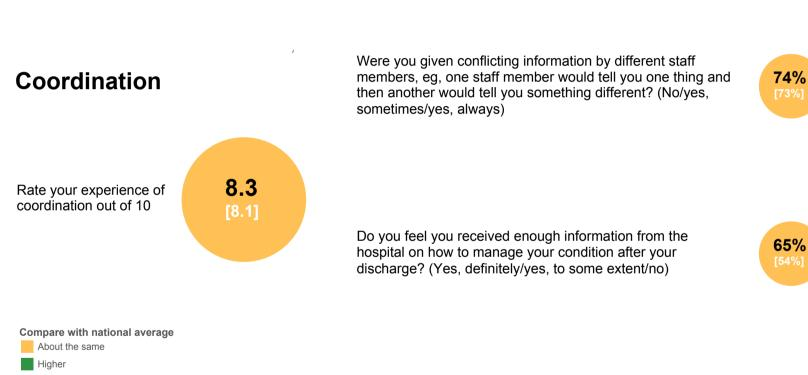
Percentage in highest category (excl. N/A)



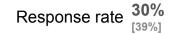
No comparison due to low response



Percentage in highest category (excl. N/A)



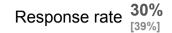
Lower
No comparison due to low response



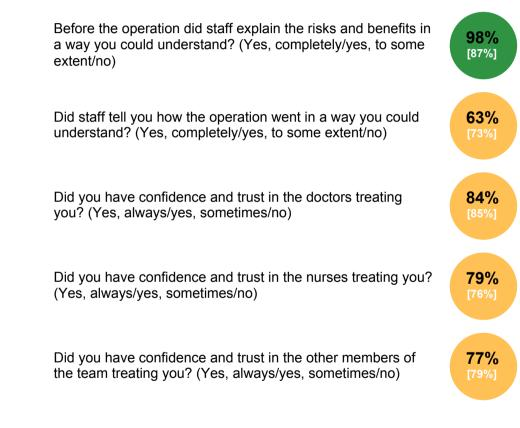
Percentage in highest category (excl. N/A)

#### If you needed help from the staff getting to the toilet or 79% using a bedpan, did you get it in time? (Yes, always/yes, Physical and emotional sometimes/no) needs Do you think the hospital staff did everything they could to 84% help control your pain? (Yes, definitely/yes, to some extent/no) Rate your experience of 8.4 having physical and emotional Overall, did you feel staff treated you with respect and [8.5] needs met out of 10 84% dignity while you were in the hospital? (Yes, always/yes, sometimes/no) Overall, did you feel staff treated you with kindness and 85% understanding while you were in the hospital? (Yes, always/yes, sometimes/no) Compare with national average About the same Higher Was cultural support available when you needed it? (Yes, 69% Lower always/yes, sometimes/no) No comparison due to low response

\* Attached with figures indicates fewer than 30 responses



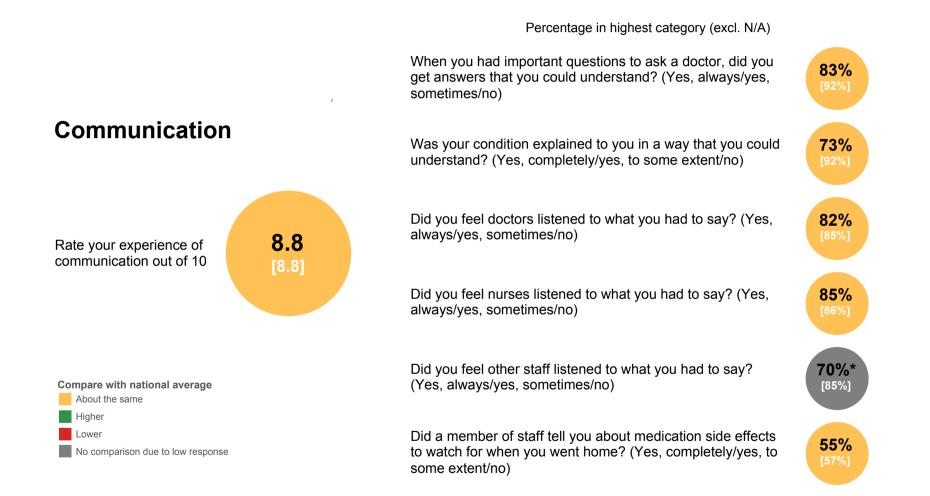
Percentage in highest category (excl. N/A)

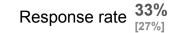


## **Additional questions**

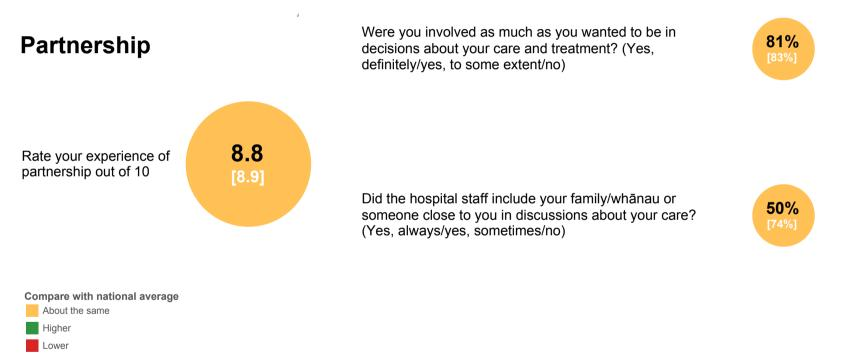
Compare with national average About the same Higher Lower No comparison due to low response

\* Attached with figures indicates fewer than 30 responses

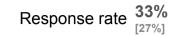




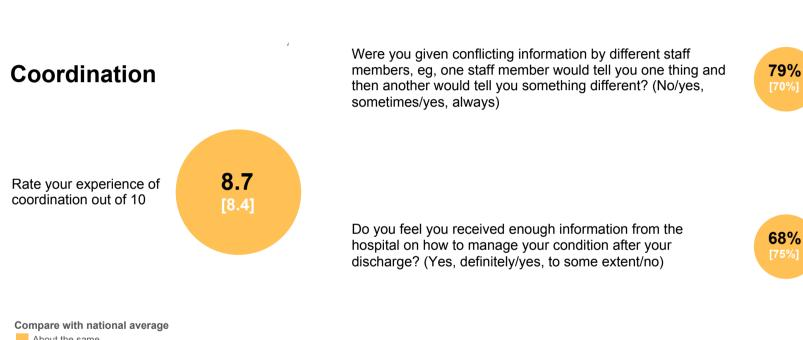
Percentage in highest category (excl. N/A)



No comparison due to low response



Percentage in highest category (excl. N/A)





Lower No comparison due to low response

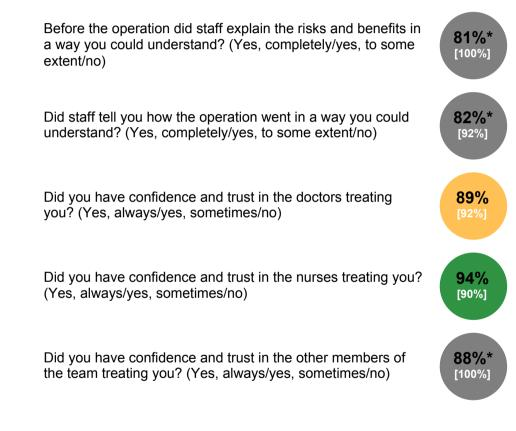
\* Attached with figures indicates fewer than 30 responses



Percentage in highest category (excl. N/A)



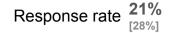
Percentage in highest category (excl. N/A)

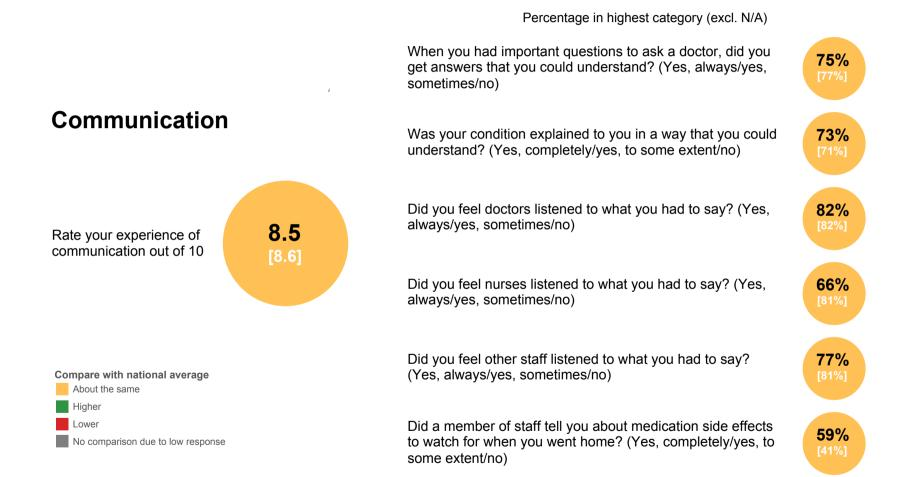


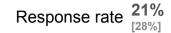
## **Additional questions**

Compare with national average About the same Higher Lower No comparison due to low response

\* Attached with figures indicates fewer than 30 responses

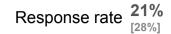




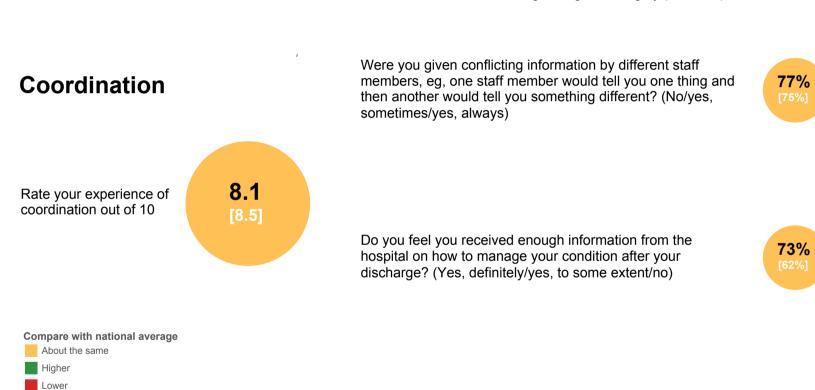


Percentage in highest category (excl. N/A)

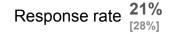




Percentage in highest category (excl. N/A)



No comparison due to low response



77%

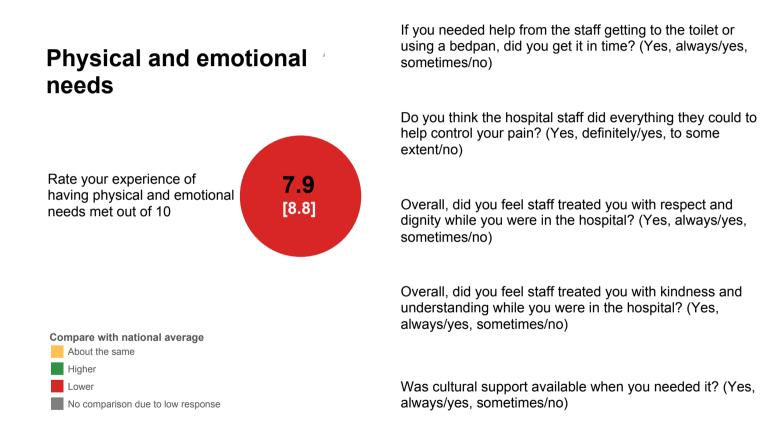
92%

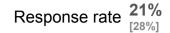
89%

88%

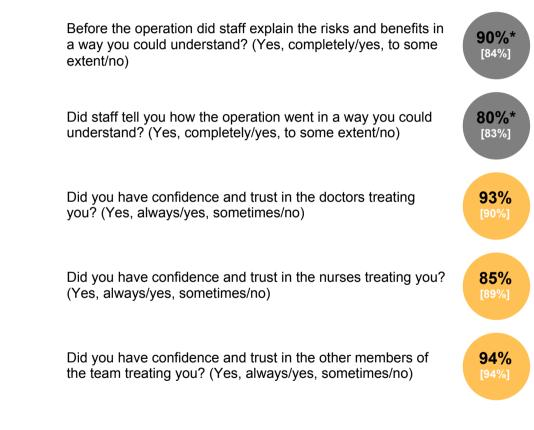
79%

Percentage in highest category (excl. N/A)





Percentage in highest category (excl. N/A)

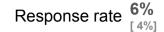


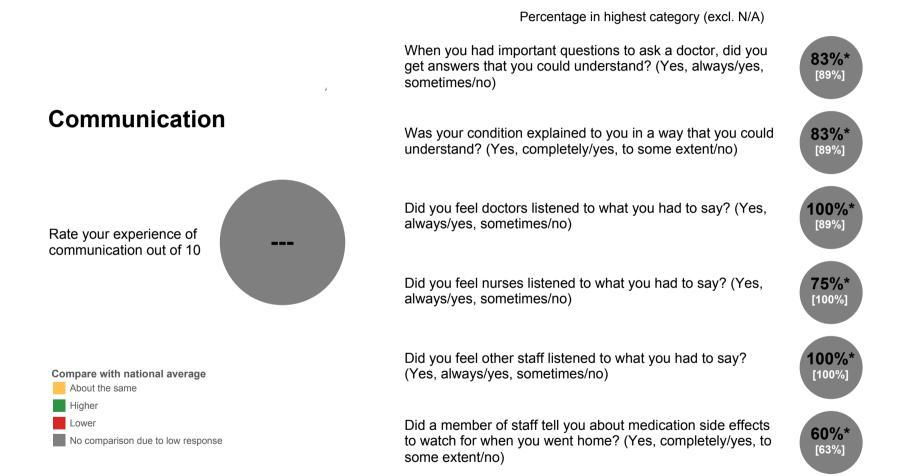
### **Additional questions**

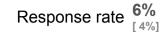
Higher Lower No comparison due to low response

Compare with national average

About the same








Percentage in highest category (excl. N/A)

Were you involved as much as you wanted to be in decisions about your care and treatment? (Yes, definitely/yes, to some extent/no)



Rate your experience of partnership out of 10

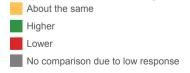
Partnership



Did the hospital staff include your family/whānau or someone close to you in discussions about your care? (Yes, always/yes, sometimes/no)



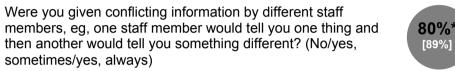
#### Compare with national average



sometimes/yes, always)


Response rate 6%

Percentage in highest category (excl. N/A)



Rate your experience of coordination out of 10

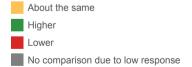
Coordination



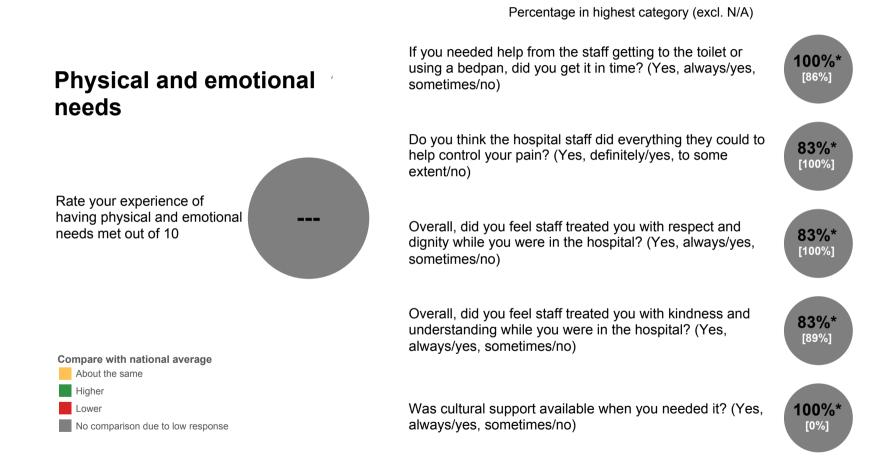
Do you feel you received enough information from the hospital on how to manage your condition after your discharge? (Yes, definitely/yes, to some extent/no)

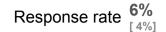


Compare with national average

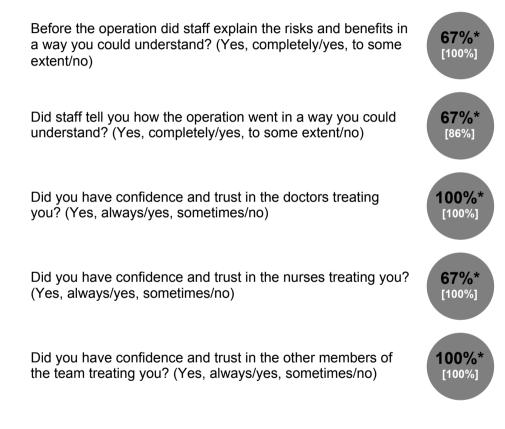


Response rate 6%





Percentage in highest category (excl. N/A)



## **Additional questions**

About the same Higher Lower No comparison due to low response

Compare with national average

\* Attached with figures indicates fewer than 30 responses