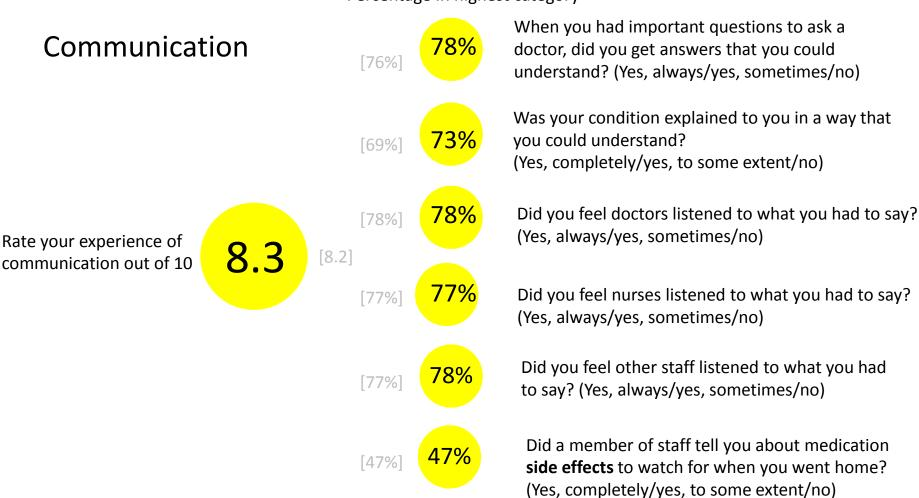
# Patient experience results

November 2014

#### Response rate 27%

#### New Zealand

Percentage in highest category\*

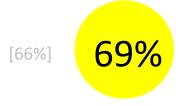


### **New Zealand**

Response rate 27%

Partnership

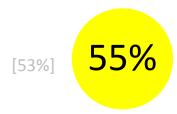
Percentage in highest category\*



Were you involved as much as you wanted to be in decisions about your care and treatment? (Yes, definitely/yes, to some extent/no)

Rate your experience of partnership out of 10





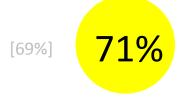
Did the hospital staff include your family/whānau or someone close to you in discussions about your care? (Yes, always/yes, sometimes/no)

#### New Zealand

Response rate 27%

Coordination

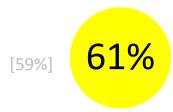
Percentage in highest category\*



Were you given conflicting information by different staff members eg, one staff member would tell you one thing and then another would tell you something different? (No/yes, sometimes/yes, always)

Rate your experience of coordination out of 10

8.4 [8.2]

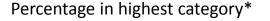


Do you feel you received enough information from the hospital on how to manage your condition after your discharge?

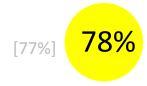
(Yes, definitely/yes, to some extent/no)

#### Response rate 27%

#### New Zealand

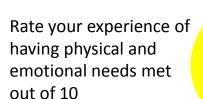


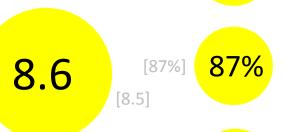
# Physical and emotional needs



82%

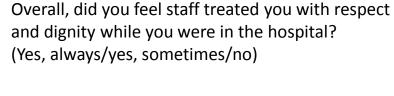
If you needed help from the staff getting to the toilet or using a bedpan, did you get it in time? (Yes, always/yes, sometimes/no)

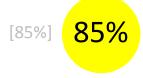




[82%]

Do you think the hospital staff did everything they could to help control your pain? (Yes, definitely/yes, to some extent/no)





Overall, did you feel staff treated you with kindness and understanding while you were in the hospital? (Yes, always/yes, sometimes/no)



Was cultural support available when you needed it? (Yes, always/yes, sometimes/no)

#### New Zealand

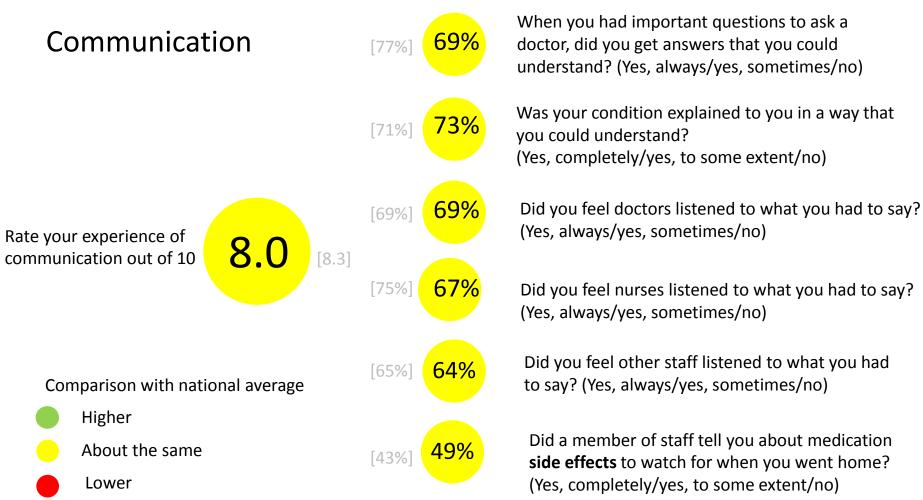
#### Percentage in highest category\*

# Additional questions



Response rate 12% [16%]

Percentage in highest category\*



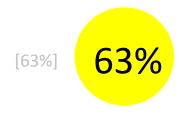
Grey text in current figures indicates fewer than 30 responses August 2014 figures in parenthesis

<sup>\*</sup> Excludes N/A

Response rate 12% [16%]

Partnership

Percentage in highest category\*



Were you involved as much as you wanted to be in decisions about your care and treatment? (Yes, definitely/yes, to some extent/no)

Rate your experience of partnership out of 10

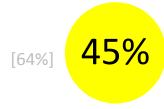


Comparison with national average



About the same



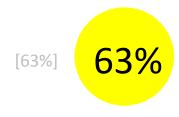


Did the hospital staff include your family/whānau or someone close to you in discussions about your care? (Yes, always/yes, sometimes/no)

Response rate 12% [16%]

#### Coordination

Percentage in highest category\*



Were you given conflicting information by different staff members eg, one staff member would tell you one thing and then another would tell you something different? (No/yes, sometimes/yes, always)

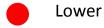
Rate your experience of coordination out of 10

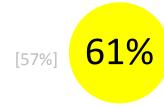


Comparison with national average



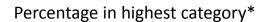
About the same

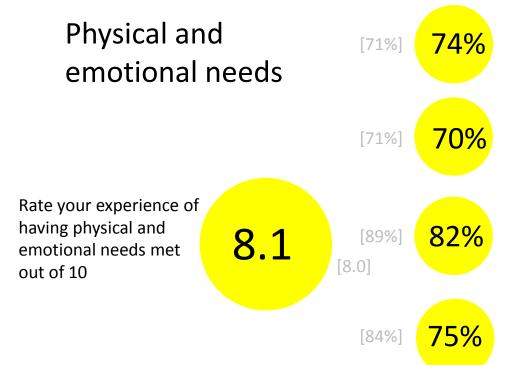




Do you feel you received enough information from the hospital on how to manage your condition after your discharge? (Yes, definitely/yes, to some extent/no)

Response rate 12% [16%]





If you needed help from the staff getting to the toilet or using a bedpan, did you get it in time? (Yes, always/yes, sometimes/no)

Do you think the hospital staff did everything they could to help control your pain? (Yes, definitely/yes, to some extent/no)

Overall, did you feel staff treated you with respect and dignity while you were in the hospital? (Yes, always/yes, sometimes/no)

Overall, did you feel staff treated you with kindness and understanding while you were in the hospital? (Yes, always/yes, sometimes/no)

Was cultural support available when you needed it? (Yes, always/yes, sometimes/no)

Higher

About the same

Lower

Grey text in current figures indicates fewer than 30 responses August 2014 figures in parenthesis

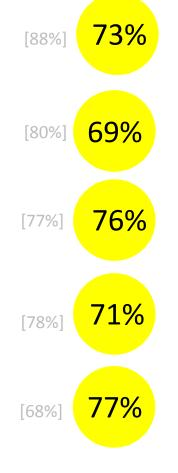
[79%]

Comparison with national average

Response rate 12% [16%]

Percentage in highest category\*

# Additional questions



Before the operation did staff explain the risks and benefits in a way you could understand? (Yes, completely/yes, to some extent/no)

Did staff tell you how the operation went in a way you could understand? (Yes, completely/yes, to some extent/no)

Did you have confidence and trust in the doctors treating you?
(Yes, always/yes, sometimes/no)

Did you have confidence and trust in the nurses treating you?
(Yes, always/yes, sometimes/no)

Did you have confidence and trust in the other members of the team treating you? (Yes, always/yes, sometimes/no)

Comparison with national average

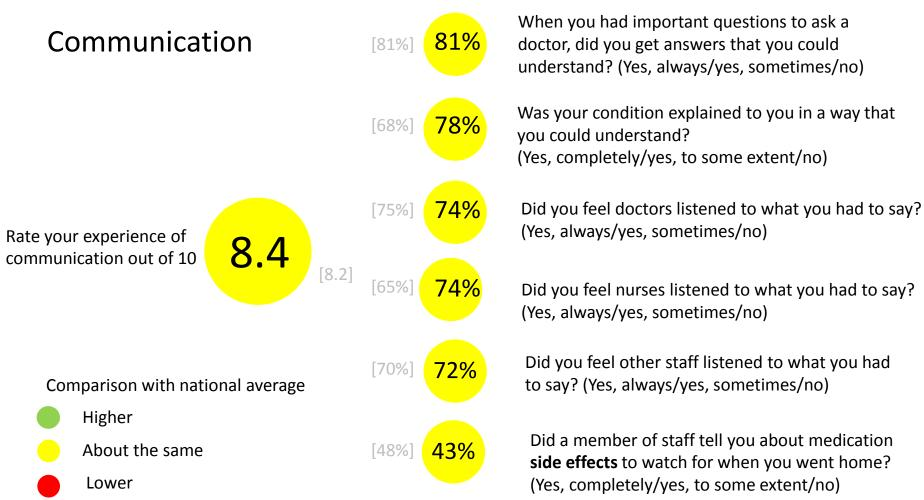
Higher

About the same

Lower

Response rate 20% [20%]

Percentage in highest category\*



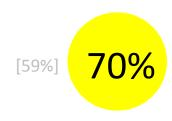
Grey text in current figures indicates fewer than 30 responses August 2014 figures in parenthesis

<sup>\*</sup> Excludes N/A

Response rate 20% [20%]

Partnership

Percentage in highest category\*



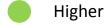
Were you involved as much as you wanted to be in decisions about your care and treatment? (Yes, definitely/yes, to some extent/no)

Rate your experience of partnership out of 10



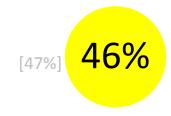
[8.4]

Comparison with national average







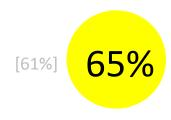


Did the hospital staff include your family/whānau or someone close to you in discussions about your care? (Yes, always/yes, sometimes/no)

Response rate 20% [20%]

Coordination

Percentage in highest category\*



Were you given conflicting information by different staff members eg, one staff member would tell you one thing and then another would tell you something different? (No/yes, sometimes/yes, always)

Rate your experience of coordination out of 10



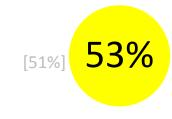
[7.9]

Comparison with national average



About the same

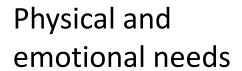


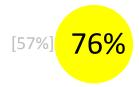


Do you feel you received enough information from the hospital on how to manage your condition after your discharge? (Yes, definitely/yes, to some extent/no)

Response rate 20% [20%]





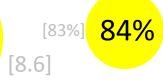


If you needed help from the staff getting to the toilet or using a bedpan, did you get it in time? (Yes, always/yes, sometimes/no)

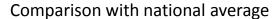




Do you think the hospital staff did everything they could to help control your pain? (Yes, definitely/yes, to some extent/no)



Overall, did you feel staff treated you with respect and dignity while you were in the hospital? (Yes, always/yes, sometimes/no)





Overall, did you feel staff treated you with kindness and understanding while you were in the hospital? (Yes, always/yes, sometimes/no)



[47%] 69%

About the same

Was cultural support available when you needed it? (Yes, always/yes, sometimes/no)

Lower

Response rate 20% [20%]

Percentage in highest category\*

# Additional questions



Before the operation did staff explain the risks and benefits in a way you could understand? (Yes, completely/yes, to some extent/no)

Did staff tell you how the operation went in a way you could understand? (Yes, completely/yes, to some extent/no)

Did you have confidence and trust in the doctors treating you?

(Yes, always/yes, sometimes/no)

Did you have confidence and trust in the nurses treating you? (Yes, always/yes, sometimes/no)

Comparison with national average

Higher

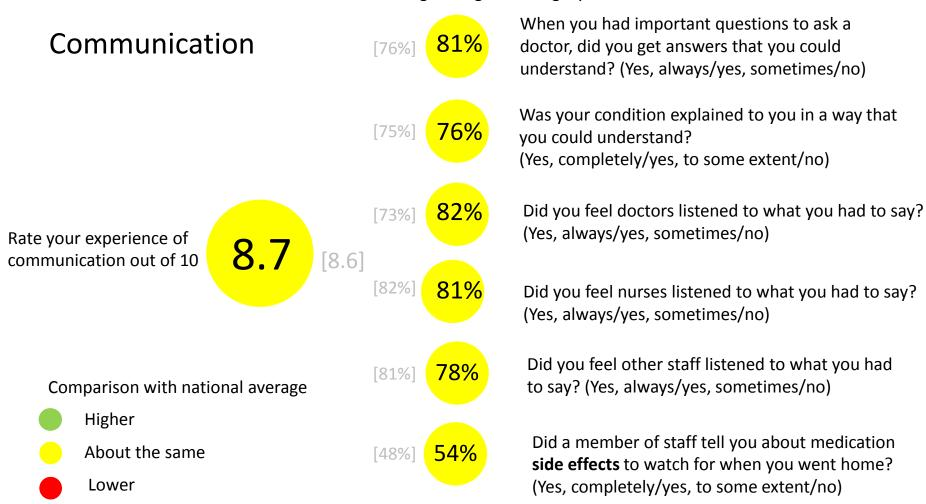
About the same

Lower

Did you have confidence and trust in the other members of the team treating you? (Yes, always/yes, sometimes/no)

Response rate 26% [20%]

Percentage in highest category\*

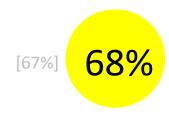


<sup>\*</sup> Excludes N/A

Response rate 26% [20%]

Partnership

Percentage in highest category\*



Were you involved as much as you wanted to be in decisions about your care and treatment? (Yes, definitely/yes, to some extent/no)

Rate your experience of partnership out of 10



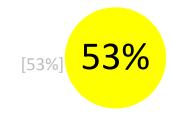
[8.6]

Comparison with national average



About the same



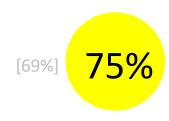


Did the hospital staff include your family/whānau or someone close to you in discussions about your care? (Yes, always/yes, sometimes/no)

Response rate 26% [20%]

Coordination

Percentage in highest category\*




Were you given conflicting information by different staff members eg, one staff member would tell you one thing and then another would tell you something different? (No/yes, sometimes/yes, always)

Rate your experience of coordination out of 10



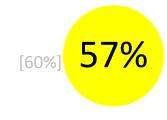
[8.5]

Comparison with national average



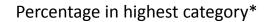
About the same

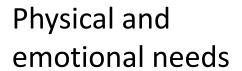


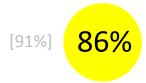


Do you feel you received enough information from the hospital on how to manage your condition after your discharge? (Yes, definitely/yes, to some extent/no)

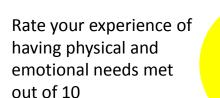
Response rate 26% [20%]

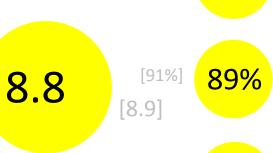






If you needed help from the staff getting to the toilet or using a bedpan, did you get it in time? (Yes, always/yes, sometimes/no)





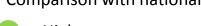
[83%]

[88%]

Do you think the hospital staff did everything they could to help control your pain? (Yes, definitely/yes, to some extent/no)

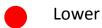
Overall, did you feel staff treated you with respect and dignity while you were in the hospital? (Yes, always/yes, sometimes/no)

#### Comparison with national average



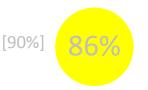








86%



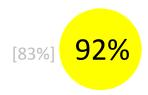
Overall, did you feel staff treated you with kindness and understanding while you were in the hospital? (Yes, always/yes, sometimes/no)

Was cultural support available when you needed it? (Yes, always/yes, sometimes/no)

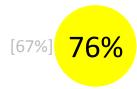
Response rate 26% [20%]

Percentage in highest category\*

# Additional questions



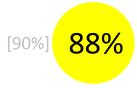
Before the operation did staff explain the risks and benefits in a way you could understand? (Yes, completely/yes, to some extent/no)



Did staff tell you how the operation went in a way you could understand? (Yes, completely/yes, to some extent/no)

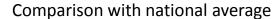


Did you have confidence and trust in the doctors treating you?
(Yes, always/yes, sometimes/no)



Did you have confidence and trust in the nurses treating you?

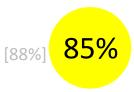
(Yes, always/yes, sometimes/no)





About the same

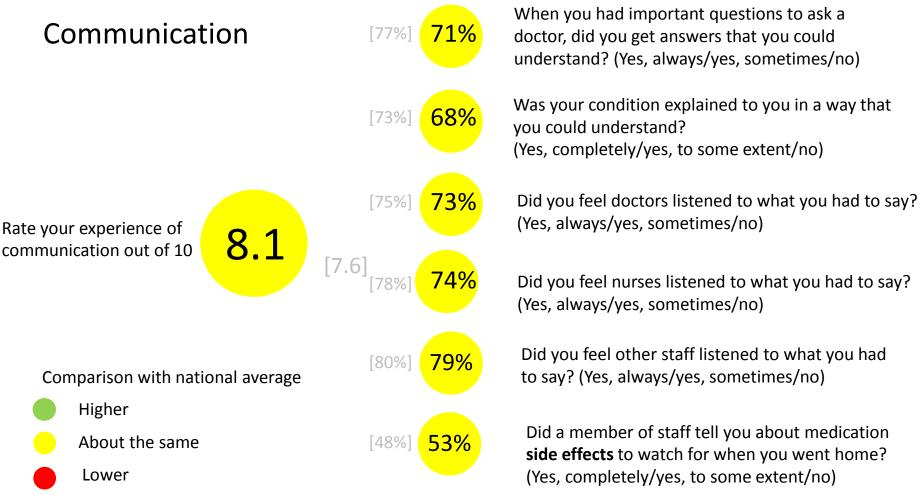




Did you have confidence and trust in the other members of the team treating you? (Yes, always/yes, sometimes/no)

Response rate 21% [15%]



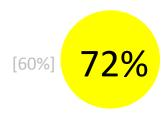


<sup>\*</sup> Excludes N/A

Response rate 21% [15%]

Partnership

Percentage in highest category\*




Were you involved as much as you wanted to be in decisions about your care and treatment? (Yes, definitely/yes, to some extent/no)

Rate your experience of partnership out of 10

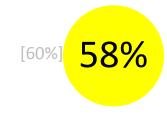


Comparison with national average



About the same



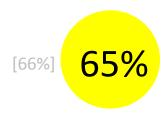


Did the hospital staff include your family/whānau or someone close to you in discussions about your care? (Yes, always/yes, sometimes/no)

Response rate 21% [15%]

#### Coordination

Percentage in highest category\*




Were you given conflicting information by different staff members eg, one staff member would tell you one thing and then another would tell you something different? (No/yes, sometimes/yes, always)

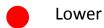
Rate your experience of coordination out of 10

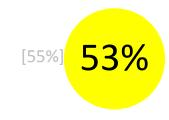


Comparison with national average



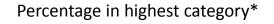
About the same

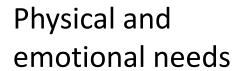


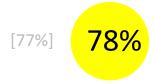


Do you feel you received enough information from the hospital on how to manage your condition after your discharge? (Yes, definitely/yes, to some extent/no)

Response rate 21% [15%]








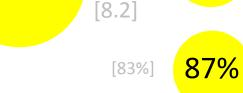
81%

85%

If you needed help from the staff getting to the toilet or using a bedpan, did you get it in time? (Yes, always/yes, sometimes/no)



Do you think the hospital staff did everything they could to help control your pain? (Yes, definitely/yes, to some extent/no)



[67%]

[83%]

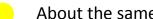
Overall, did you feel staff treated you with respect and dignity while you were in the hospital? (Yes, always/yes, sometimes/no)

#### Comparison with national average

Overall, did you feel staff treated you with kindness and understanding while you were in the hospital? (Yes, always/yes, sometimes/no)



Was cultural support available when you needed it? (Yes, always/yes, sometimes/no)



About the same

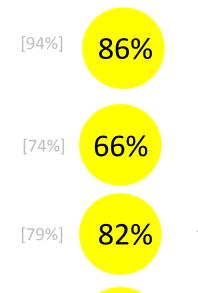
Lower

Grey text in current figures indicates fewer than 30 responses August 2014 figures in parenthesis

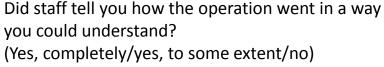
\* Excludes N/A

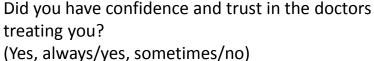
#### Percentage in highest category\*

# Additional questions



Before the operation did staff explain the risks and benefits in a way you could understand? (Yes, completely/yes, to some extent/no)







84%

[82%]

Did you have confidence and trust in the nurses treating you?
(Yes, always/yes, sometimes/no)

#### Comparison with national average



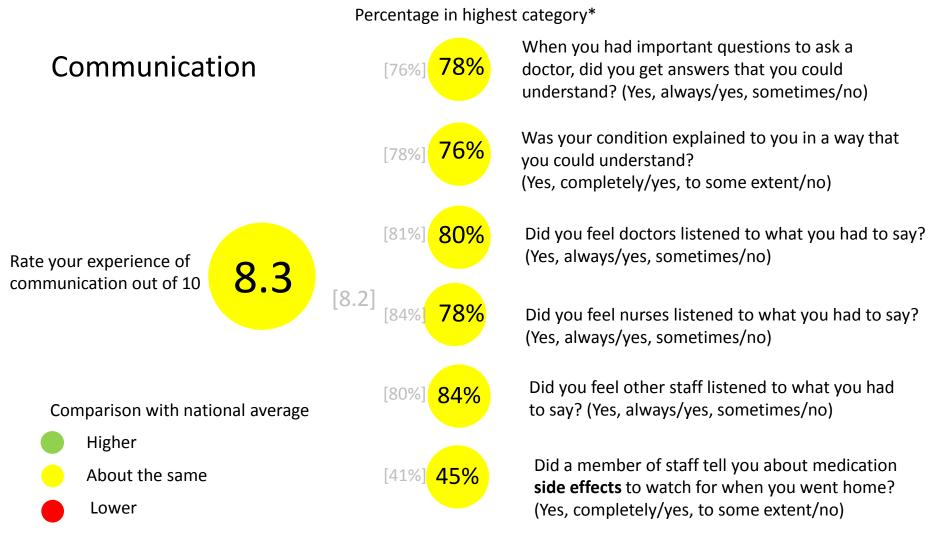
About the same



Did you have confidence and trust in the other members of the team treating you? (Yes, always/yes, sometimes/no)

### Capital & Coast DHB

Response rate 33% [28%]

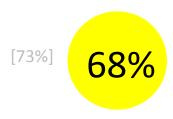


<sup>\*</sup> Excludes N/A

# Capital & Coast DHB Response rate 33% [28%]

Partnership

Percentage in highest category\*




Were you involved as much as you wanted to be in decisions about your care and treatment? (Yes, definitely/yes, to some extent/no)

Rate your experience of partnership out of 10



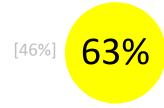
[8.3]

Comparison with national average



About the same



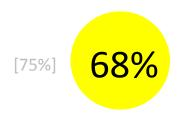


Did the hospital staff include your family/whānau or someone close to you in discussions about your care? (Yes, always/yes, sometimes/no)

# Capital & Coast DHB Response rate 33% [28%]



Percentage in highest category\*




Were you given conflicting information by different staff members eg, one staff member would tell you one thing and then another would tell you something different? (No/yes, sometimes/yes, always)

Rate your experience of coordination out of 10



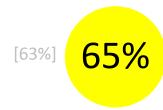
[8.3]

Comparison with national average



About the same

Lower

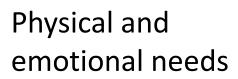


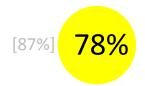
Do you feel you received enough information from the hospital on how to manage your condition after your discharge? (Yes, definitely/yes, to some extent/no)

## Capital & Coast DHB

Percentage in highest category\*

Response rate 33% [28%]

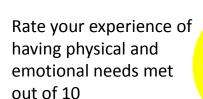


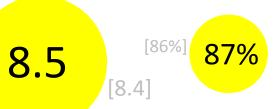


86%

82%

If you needed help from the staff getting to the toilet or using a bedpan, did you get it in time? (Yes, always/yes, sometimes/no)





[84%

[84%]

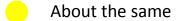
[81%]

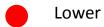
Do you think the hospital staff did everything they could to help control your pain? (Yes, definitely/yes, to some extent/no)

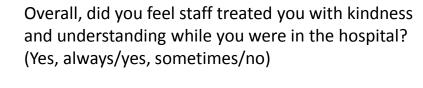
Overall, did you feel staff treated you with respect and dignity while you were in the hospital? (Yes, always/yes, sometimes/no)

#### Comparison with national average







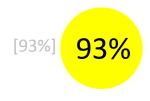


Was cultural support available when you needed it? (Yes, always/yes, sometimes/no)

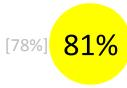
## Capital & Coast DHB Response rate 33% [28%]

Percentage in highest category\*

# Additional questions



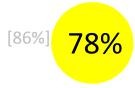
Before the operation did staff explain the risks and benefits in a way you could understand? (Yes, completely/yes, to some extent/no)



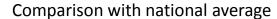
Did staff tell you how the operation went in a way you could understand? (Yes, completely/yes, to some extent/no)



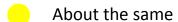
Did you have confidence and trust in the doctors treating you?
(Yes, always/yes, sometimes/no)



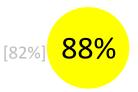
Did you have confidence and trust in the nurses treating you?
(Yes, always/yes, sometimes/no)







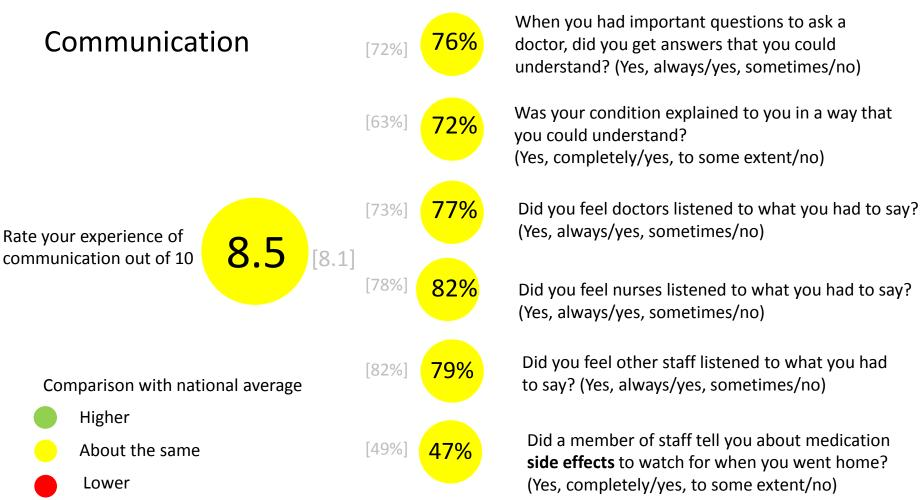




Did you have confidence and trust in the other members of the team treating you? (Yes, always/yes, sometimes/no)

Response rate 25% [26%]



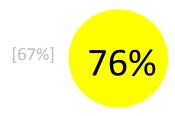


<sup>\*</sup> Excludes N/A

Response rate 26 %

Partnership

Percentage in highest category\*



Were you involved as much as you wanted to be in decisions about your care and treatment? (Yes, definitely/yes, to some extent/no)

Rate your experience of partnership out of 10

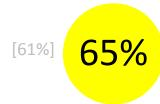


Comparison with national average



About the same



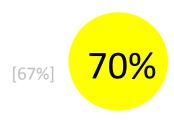


Did the hospital staff include your family/whānau or someone close to you in discussions about your care? (Yes, always/yes, sometimes/no)

Response rate 25% [26%]

Coordination

Percentage in highest category\*




Were you given conflicting information by different staff members eg, one staff member would tell you one thing and then another would tell you something different? (No/yes, sometimes/yes, always)

Rate your experience of coordination out of 10

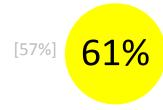


Comparison with national average



About the same





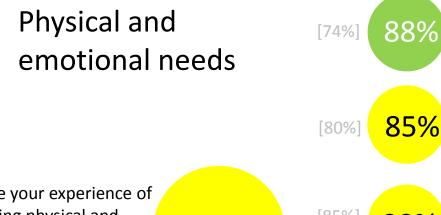
Do you feel you received enough information from the hospital on how to manage your condition after your discharge? (Yes, definitely/yes, to some extent/no)

100%

[72%]

Response rate 25% [26%]



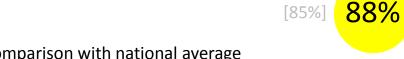


If you needed help from the staff getting to the toilet or using a bedpan, did you get it in time? (Yes, always/yes, sometimes/no)

Do you think the hospital staff did everything they could to help control your pain? (Yes, definitely/yes, to some extent/no)



Overall, did you feel staff treated you with respect and dignity while you were in the hospital? (Yes, always/yes, sometimes/no)



Overall, did you feel staff treated you with kindness and understanding while you were in the hospital? (Yes, always/yes, sometimes/no)

#### Comparison with national average

Higher

About the same

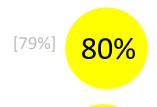
Lower

Was cultural support available when you needed it? (Yes, always/yes, sometimes/no)

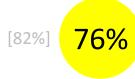
Response rate 25% [26%]

Percentage in highest category\*

# Additional questions

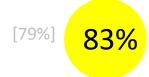


Before the operation did staff explain the risks and benefits in a way you could understand? (Yes, completely/yes, to some extent/no)



Did staff tell you how the operation went in a way you could understand?

(Yes, completely/yes, to some extent/no)



Did you have confidence and trust in the doctors treating you?
(Yes, always/yes, sometimes/no)



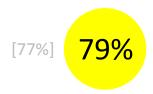
Did you have confidence and trust in the nurses treating you?
(Yes, always/yes, sometimes/no)

Comparison with national average

Higher

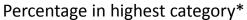
About the same

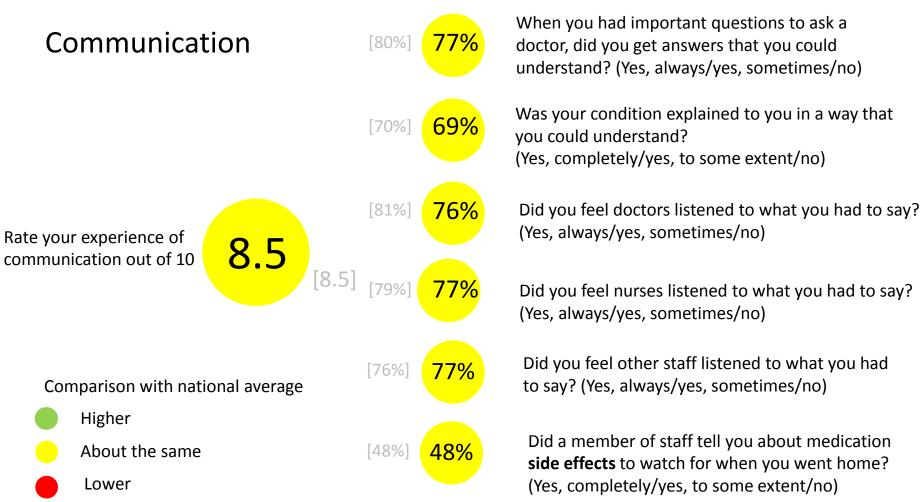
Lower



Did you have confidence and trust in the other members of the team treating you? (Yes, always/yes, sometimes/no)

Response rate 29% [25%]





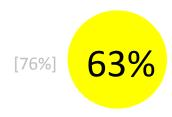
Grey text in current figures indicates fewer than 30 responses August 2014 figures in parenthesis

<sup>\*</sup> Excludes N/A

Response rate 29% [25%]

Partnership

Percentage in highest category\*



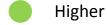
Were you involved as much as you wanted to be in decisions about your care and treatment? (Yes, definitely/yes, to some extent/no)

Rate your experience of partnership out of 10



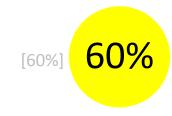
[8.6]

Comparison with national average







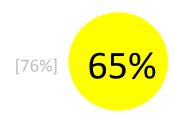


Did the hospital staff include your family/whānau or someone close to you in discussions about your care? (Yes, always/yes, sometimes/no)

Response rate 29% [25%]

### Coordination

Percentage in highest category\*



Were you given conflicting information by different staff members eg, one staff member would tell you one thing and then another would tell you something different? (No/yes, sometimes/yes, always)

Rate your experience of coordination out of 10

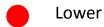


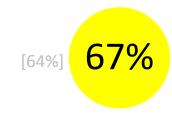
[8.5]

Comparison with national average



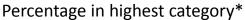
About the same





Do you feel you received enough information from the hospital on how to manage your condition after your discharge? (Yes, definitely/yes, to some extent/no)

Response rate 29% [25%]





Was cultural support available when you needed it? (Yes, always/yes, sometimes/no)

Grey text in current figures indicates fewer than 30 responses August 2014 figures in parenthesis

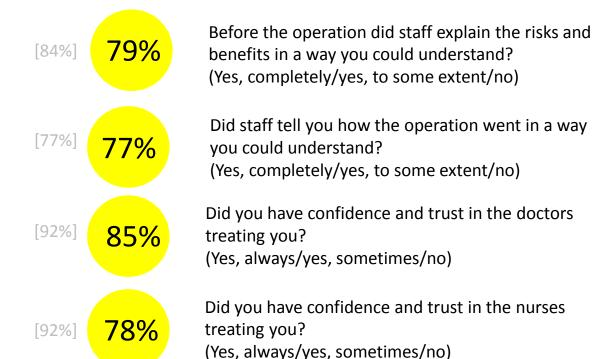
Lower

### Response rate 29% [25%]

# **Hutt Valley DHB**

Percentage in highest category\*

# Additional questions

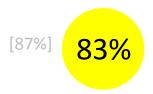


Comparison with national average

Higher

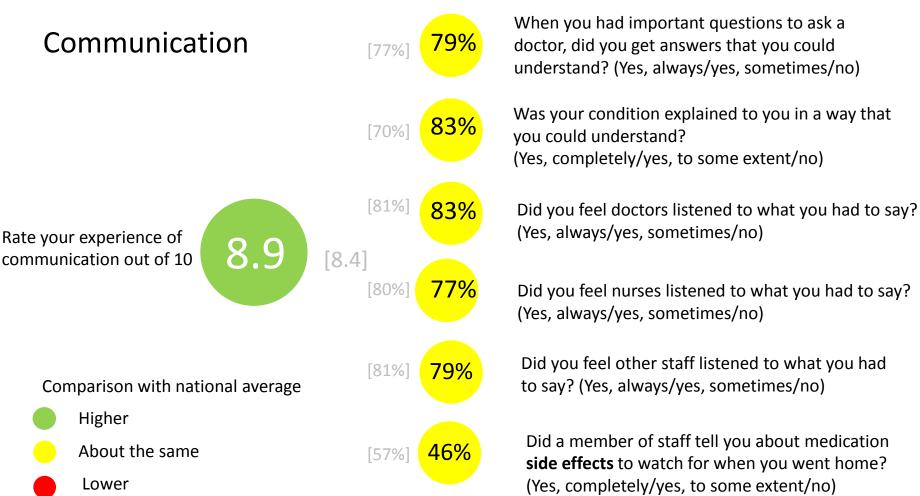
About the same

Lower



Did you have confidence and trust in the other members of the team treating you? (Yes, always/yes, sometimes/no)

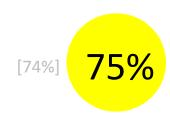
Percentage in highest category\*



<sup>\*</sup> Excludes N/A

### Partnership

Percentage in highest category\*




Were you involved as much as you wanted to be in decisions about your care and treatment? (Yes, definitely/yes, to some extent/no)


Rate your experience of partnership out of 10

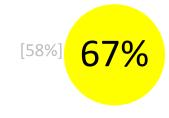


Comparison with national average



About the same

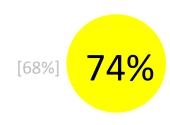




Did the hospital staff include your family/whānau or someone close to you in discussions about your care? (Yes, always/yes, sometimes/no)

### Coordination

Percentage in highest category\*



Were you given conflicting information by different staff members eg, one staff member would tell you one thing and then another would tell you something different? (No/yes, sometimes/yes, always)

Rate your experience of coordination out of 10

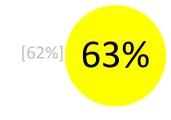


Comparison with national average

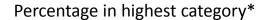



About the same

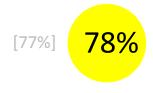




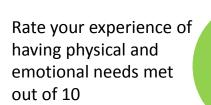
Do you feel you received enough information from the hospital on how to manage your condition after your discharge? (Yes, definitely/yes, to some extent/no)

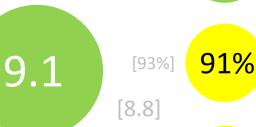






If you needed help from the staff getting to the toilet or using a bedpan, did you get it in time? (Yes, always/yes, sometimes/no)






[85%]

[93%]

Do you think the hospital staff did everything they could to help control your pain? (Yes, definitely/yes, to some extent/no)

Overall, did you feel staff treated you with respect and dignity while you were in the hospital? (Yes, always/yes, sometimes/no)

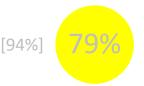
#### Comparison with national average



About the same

Lower



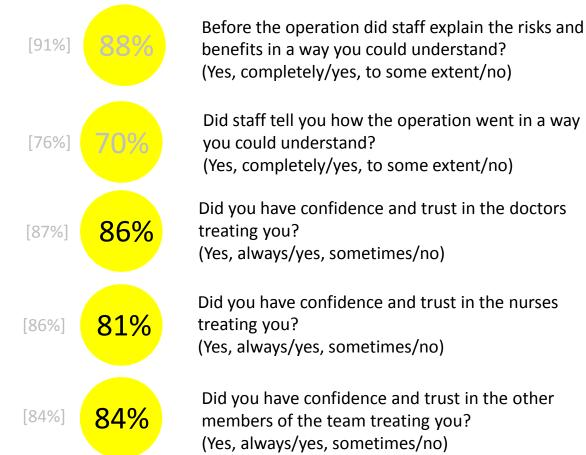


Overall, did you feel staff treated you with kindness and understanding while you were in the hospital? (Yes, always/yes, sometimes/no)

Was cultural support available when you needed it? (Yes, always/yes, sometimes/no)

#### Percentage in highest category\*

# Additional questions



Comparison with national average

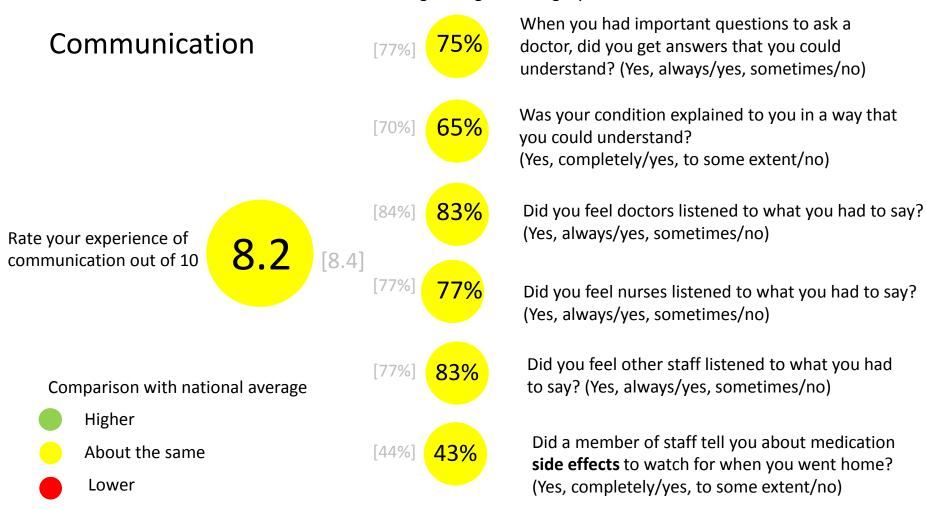
Higher

About the same

Lower

Response rate 49% [49%]



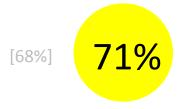


<sup>\*</sup> Excludes N/A

Response rate 49% [49%

Partnership

Percentage in highest category\*



Were you involved as much as you wanted to be in decisions about your care and treatment? (Yes, definitely/yes, to some extent/no)

Rate your experience of partnership out of 10




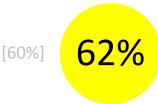
[8.5]

Comparison with national average



About the same



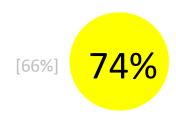


Did the hospital staff include your family/whānau or someone close to you in discussions about your care? (Yes, always/yes, sometimes/no)

Response rate 49% [49%]

### Coordination

Percentage in highest category\*



Were you given conflicting information by different staff members eg, one staff member would tell you one thing and then another would tell you something different? (No/yes, sometimes/yes, always)

Rate your experience of coordination out of 10

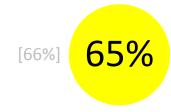


Comparison with national average



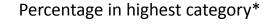
About the same




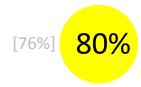


Do you feel you received enough information from the hospital on how to manage your condition after your discharge? (Yes, definitely/yes, to some extent/no)

Response rate 49% [49%]







If you needed help from the staff getting to the toilet or using a bedpan, did you get it in time? (Yes, always/yes, sometimes/no)



Do you think the hospital staff did everything they could to help control your pain? (Yes, definitely/yes, to some extent/no)

having physical and emotional needs met out of 10



Overall, did you feel staff treated you with respect and dignity while you were in the hospital? (Yes, always/yes, sometimes/no)

Comparison with national average

89% [84%]

Overall, did you feel staff treated you with kindness and understanding while you were in the hospital? (Yes, always/yes, sometimes/no)

Higher

74% [73%]

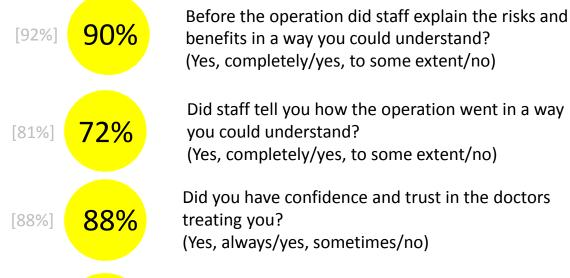
Was cultural support available when you needed it? (Yes, always/yes, sometimes/no)

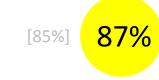
About the same

Lower

#### Percentage in highest category\*

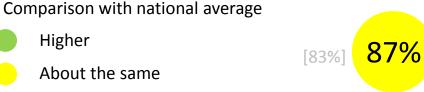
# Additional questions





Did you have confidence and trust in the nurses treating you?

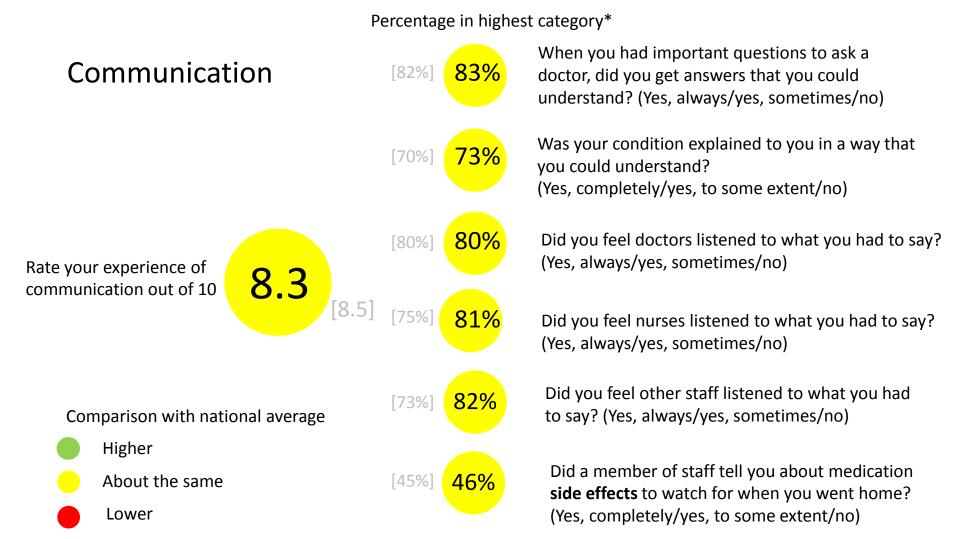
(Yes, always/yes, sometimes/no)



Did you have confidence and trust in the other members of the team treating you? (Yes, always/yes, sometimes/no)

Lower

Response rate 35% [27%]



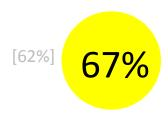
Grey text in current figures indicates fewer than 30 responses August 2014 figures in parenthesis

<sup>\*</sup> Excludes N/A

Response rate 35% [27%]


Partnership

Percentage in highest category\*



Were you involved as much as you wanted to be in decisions about your care and treatment? (Yes, definitely/yes, to some extent/no)


Rate your experience of partnership out of 10

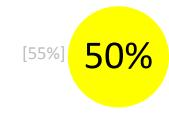


Comparison with national average



About the same



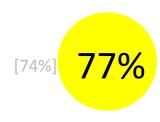


Did the hospital staff include your family/whānau or someone close to you in discussions about your care? (Yes, always/yes, sometimes/no)

Response rate 35% [27%]

### Coordination

Percentage in highest category\*




Were you given conflicting information by different staff members eg, one staff member would tell you one thing and then another would tell you something different? (No/yes, sometimes/yes, always)

Rate your experience of coordination out of 10

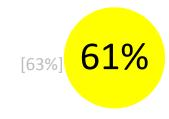


Comparison with national average



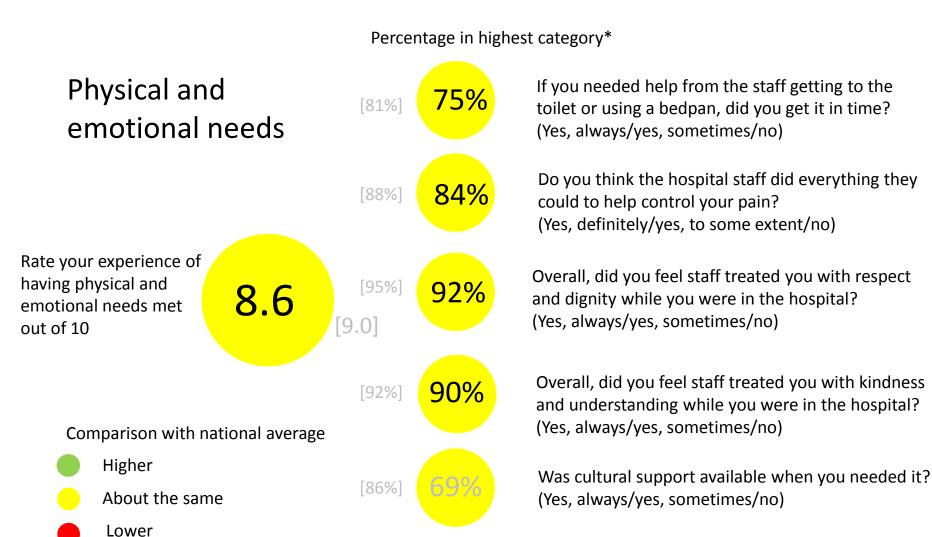
About the same





Do you feel you received enough information from the hospital on how to manage your condition after your discharge? (Yes, definitely/yes, to some extent/no)

Response rate 35% [27%]



Grey text in current figures indicates fewer than 30 responses August 2014 figures in parenthesis

\* Excludes N/A

Percentage in highest category\*

# Additional questions



Before the operation did staff explain the risks and benefits in a way you could understand? (Yes, completely/yes, to some extent/no)

Did staff tell you how the operation went in a way you could understand? (Yes, completely/yes, to some extent/no)

Did you have confidence and trust in the doctors treating you?
(Yes, always/yes, sometimes/no)

Did you have confidence and trust in the nurses treating you?
(Yes, always/yes, sometimes/no)

Did you have confidence and trust in the other members of the team treating you? (Yes, always/yes, sometimes/no)

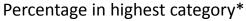
Higher

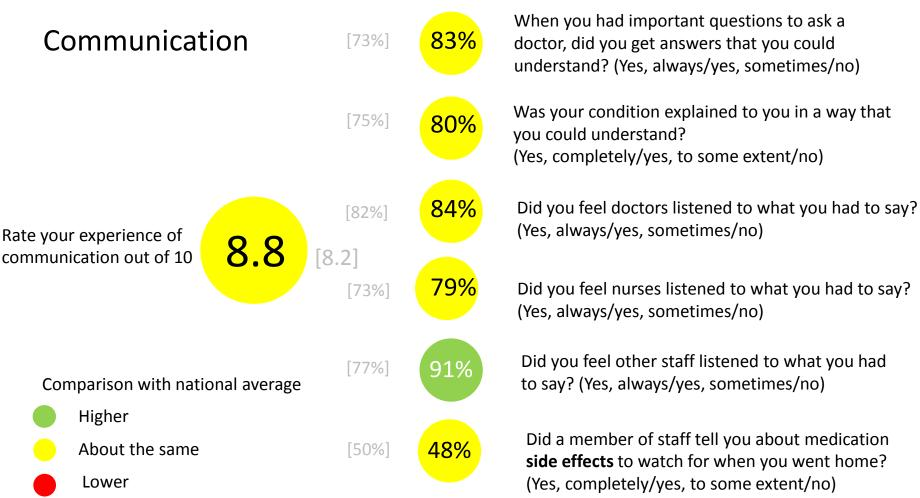
Comparison with national average

About the same

Lower

Response rate 20% [21%]



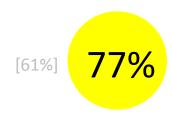


<sup>\*</sup> Excludes N/A

Response rate 20% [21%]

Partnership

Percentage in highest category\*




Were you involved as much as you wanted to be in decisions about your care and treatment? (Yes, definitely/yes, to some extent/no)

Rate your experience of partnership out of 10




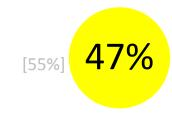
[8.4]

Comparison with national average



About the same



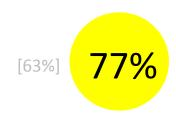


Did the hospital staff include your family/whānau or someone close to you in discussions about your care? (Yes, always/yes, sometimes/no)

Response rate 20% [21%]

### Coordination

Percentage in highest category\*



Were you given conflicting information by different staff members eg, one staff member would tell you one thing and then another would tell you something different? (No/yes, sometimes/yes, always)

Rate your experience of coordination out of 10



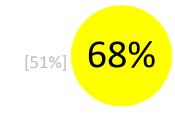
[8.3]

Comparison with national average



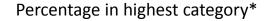
About the same






Do you feel you received enough information from the hospital on how to manage your condition after your discharge? (Yes, definitely/yes, to some extent/no)

Response rate 20% [21%]








[83%]


82%

91%

If you needed help from the staff getting to the toilet or using a bedpan, did you get it in time? (Yes, always/yes, sometimes/no)

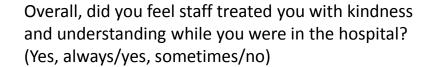


Do you think the hospital staff did everything they could to help control your pain? (Yes, definitely/yes, to some extent/no)



Overall, did you feel staff treated you with respect and dignity while you were in the hospital? (Yes, always/yes, sometimes/no)

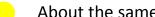
#### Comparison with national average





out of 10

Was cultural support available when you needed it? (Yes, always/yes, sometimes/no)

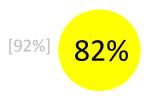


[69%] About the same

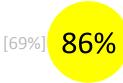
Lower

#### Percentage in highest category\*

# Additional questions



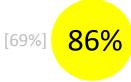
Before the operation did staff explain the risks and benefits in a way you could understand? (Yes, completely/yes, to some extent/no)



Did staff tell you how the operation went in a way you could understand? (Yes, completely/yes, to some extent/no)



Did you have confidence and trust in the doctors treating you?
(Yes, always/yes, sometimes/no)



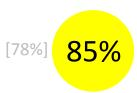
Did you have confidence and trust in the nurses treating you?
(Yes, always/yes, sometimes/no)

Comparison with national average

Higher

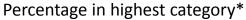
About the same

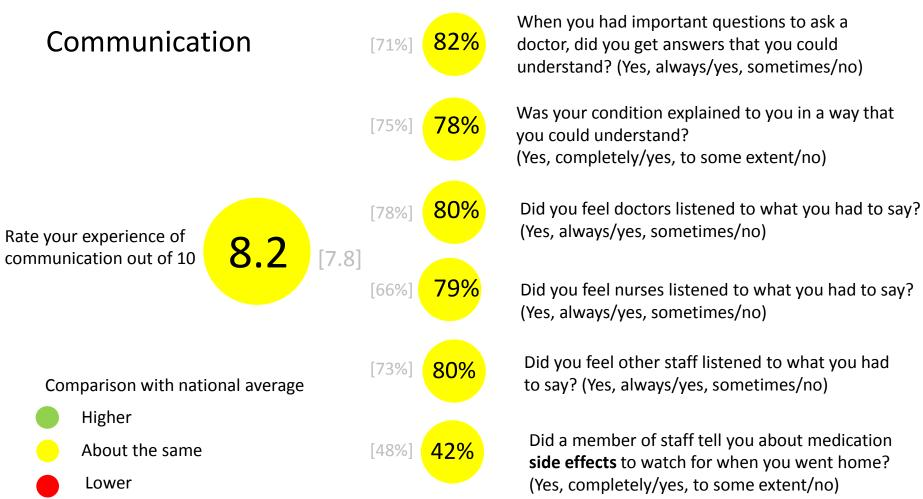
Lower



Did you have confidence and trust in the other members of the team treating you? (Yes, always/yes, sometimes/no)

Response rate 17% [14%]



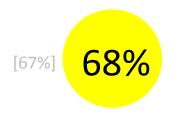


<sup>\*</sup> Excludes N/A

Response rate 17% [14%]

Partnership

Percentage in highest category\*




Were you involved as much as you wanted to be in decisions about your care and treatment? (Yes, definitely/yes, to some extent/no)

Rate your experience of partnership out of 10

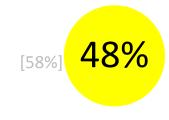


Comparison with national average



About the same



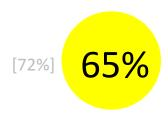


Did the hospital staff include your family/whānau or someone close to you in discussions about your care? (Yes, always/yes, sometimes/no)

Response rate 14 %

Coordination

Percentage in highest category\*



Were you given conflicting information by different staff members eg, one staff member would tell you one thing and then another would tell you something different? (No/yes, sometimes/yes, always)

Rate your experience of coordination out of 10

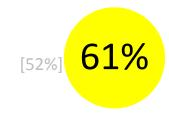


Comparison with national average



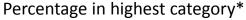
About the same

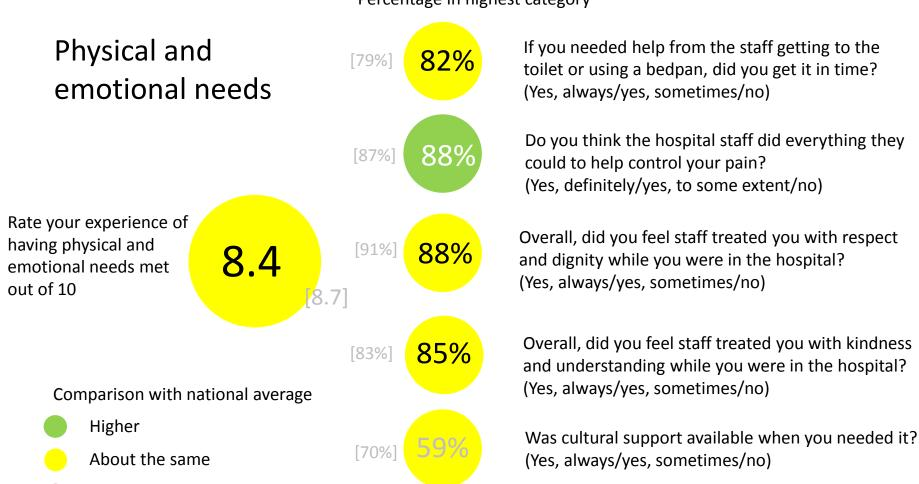




Do you feel you received enough information from the hospital on how to manage your condition after your discharge? (Yes, definitely/yes, to some extent/no)

Response rate 17% [14%]





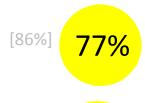
Grey text in current figures indicates fewer than 30 responses August 2014 figures in parenthesis

Lower

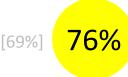
\* Excludes N/A

#### Percentage in highest category\*

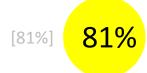
# Additional questions



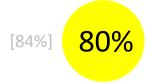
Before the operation did staff explain the risks and benefits in a way you could understand? (Yes, completely/yes, to some extent/no)



Did staff tell you how the operation went in a way you could understand? (Yes, completely/yes, to some extent/no)



Did you have confidence and trust in the doctors treating you?
(Yes, always/yes, sometimes/no)



[86%]

Did you have confidence and trust in the nurses treating you?
(Yes, always/yes, sometimes/no)

#### Comparison with national average

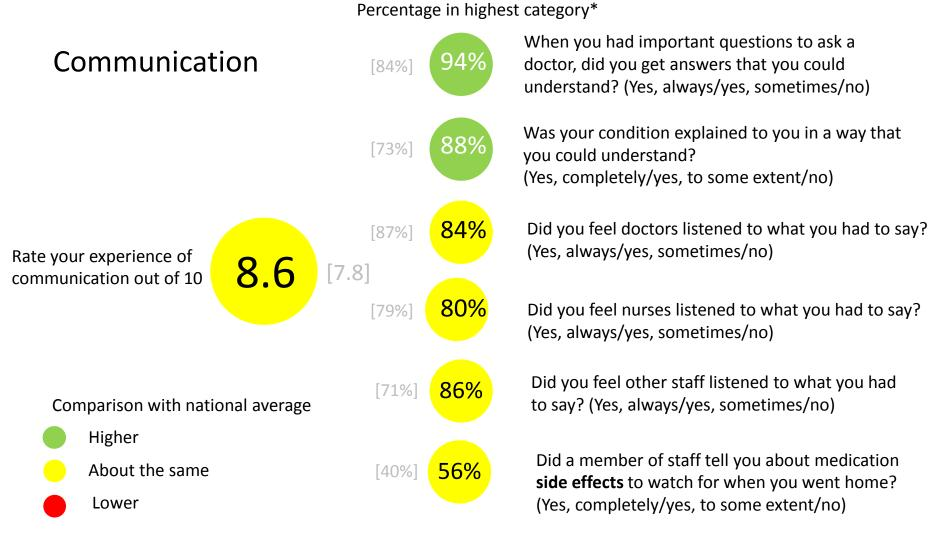
Higher

About the same

Lower

Did you have confidence and trust in the other members of the team treating you? (Yes, always/yes, sometimes/no)

Response rate 30% [29%]



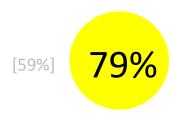
Grey text in current figures indicates fewer than 30 responses August 2014 figures in parenthesis

<sup>\*</sup> Excludes N/A

Response rate 30% [29%]

Partnership

Percentage in highest category\*



Were you involved as much as you wanted to be in decisions about your care and treatment? (Yes, definitely/yes, to some extent/no)

Rate your experience of partnership out of 10

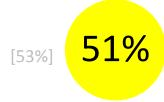


Comparison with national average



About the same



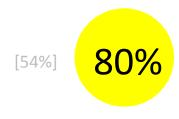


Did the hospital staff include your family/whānau or someone close to you in discussions about your care? (Yes, always/yes, sometimes/no)

Response rate 30% [29%]


### Coordination

Percentage in highest category\*




Were you given conflicting information by different staff members eg, one staff member would tell you one thing and then another would tell you something different? (No/yes, sometimes/yes, always)


Rate your experience of coordination out of 10

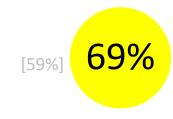


Comparison with national average




About the same

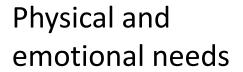


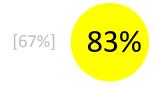


Do you feel you received enough information from the hospital on how to manage your condition after your discharge? (Yes, definitely/yes, to some extent/no)

Response rate 30% [29%]







If you needed help from the staff getting to the toilet or using a bedpan, did you get it in time? (Yes, always/yes, sometimes/no)

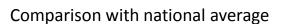




Do you think the hospital staff did everything they could to help control your pain? (Yes, definitely/yes, to some extent/no)



Overall, did you feel staff treated you with respect and dignity while you were in the hospital? (Yes, always/yes, sometimes/no)





Overall, did you feel staff treated you with kindness and understanding while you were in the hospital? (Yes, always/yes, sometimes/no)



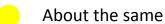
[67%] 100%

[76%]

[80%]

[8.1]

Was cultural support available when you needed it? (Yes, always/yes, sometimes/no)




Lower

Percentage in highest category\*

# Additional questions



Comparison with national average



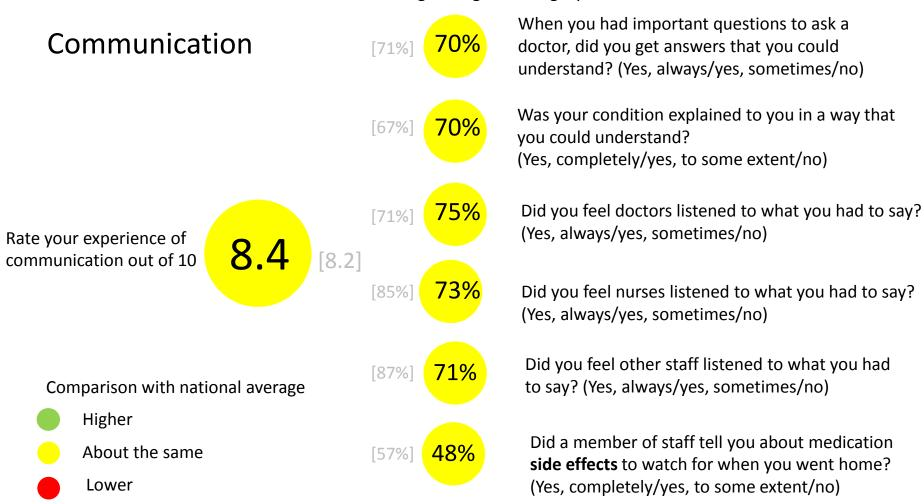
About the same

Lower

## Taranaki DHB

Response rate 28% [28%]

Percentage in highest category\*

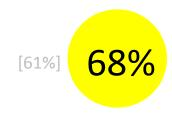


<sup>\*</sup> Excludes N/A

Response rate 28% [28%]

Partnership

Percentage in highest category\*




Were you involved as much as you wanted to be in decisions about your care and treatment? (Yes, definitely/yes, to some extent/no)

Rate your experience of partnership out of 10



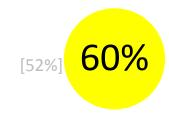
[8.6]

Comparison with national average



About the same



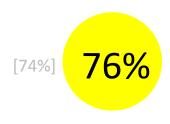


Did the hospital staff include your family/whanau or someone close to you in discussions about your care? (Yes, always/yes, sometimes/no)

Response rate 28% [28%]

Coordination

Percentage in highest category\*



Were you given conflicting information by different staff members eg, one staff member would tell you one thing and then another would tell you something different? (No/yes, sometimes/yes, always)

Rate your experience of coordination out of 10




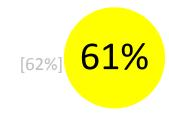
[8.2]

Comparison with national average

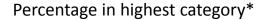


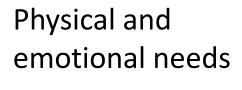
About the same

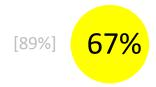




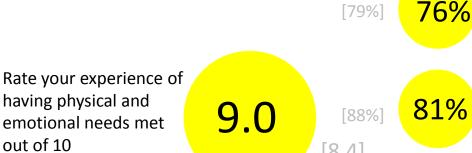
Do you feel you received enough information from the hospital on how to manage your condition after your discharge? (Yes, definitely/yes, to some extent/no)







If you needed help from the staff getting to the toilet or using a bedpan, did you get it in time? (Yes, always/yes, sometimes/no)



Do you think the hospital staff did everything they could to help control your pain? (Yes, definitely/yes, to some extent/no)

having physical and emotional needs met out of 10

81% [8.4]

[86%]

[79%]

Overall, did you feel staff treated you with respect and dignity while you were in the hospital? (Yes, always/yes, sometimes/no)

Comparison with national average

84%

Overall, did you feel staff treated you with kindness and understanding while you were in the hospital? (Yes, always/yes, sometimes/no)

Higher

[74%]

Was cultural support available when you needed it? (Yes, always/yes, sometimes/no)

About the same

Lower

#### Percentage in highest category\*

# Additional questions



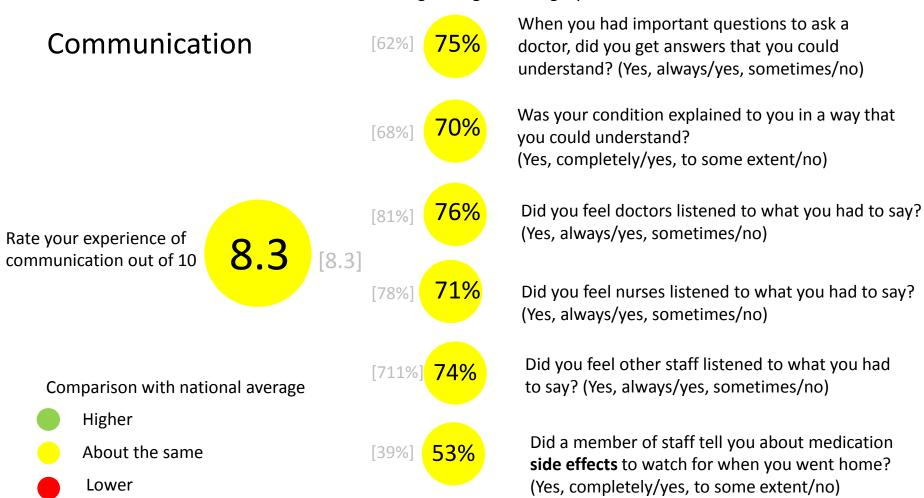
Comparison with national average

Higher

About the same

Lower

Percentage in highest category\*



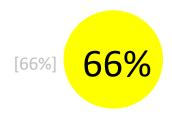
Grey text in current figures indicates fewer than 30 responses August 2014 figures in parenthesis

<sup>\*</sup> Excludes N/A

Response rate 31% [14%]

Partnership

Percentage in highest category\*




Were you involved as much as you wanted to be in decisions about your care and treatment? (Yes, definitely/yes, to some extent/no)

Rate your experience of partnership out of 10



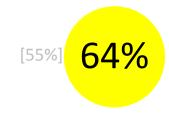
[7.9]

Comparison with national average







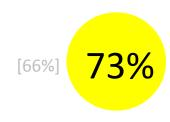


Did the hospital staff include your family/whanau or someone close to you in discussions about your care? (Yes, always/yes, sometimes/no)

Response rate 31% [14%]

### Coordination

Percentage in highest category\*



Were you given conflicting information by different staff members eg, one staff member would tell you one thing and then another would tell you something different? (No/yes, sometimes/yes, always)

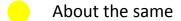
Rate your experience of coordination out of 10



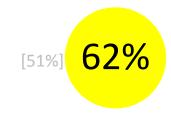
[8.1]

Comparison with national average







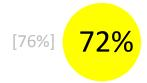




Do you feel you received enough information from the hospital on how to manage your condition after your discharge? (Yes, definitely/yes, to some extent/no)







If you needed help from the staff getting to the toilet or using a bedpan, did you get it in time? (Yes, always/yes, sometimes/no)



Do you think the hospital staff did everything they could to help control your pain? (Yes, definitely/yes, to some extent/no)

Rate your experience of having physical and emotional needs met out of 10



[82%]

Overall, did you feel staff treated you with respect and dignity while you were in the hospital? (Yes, always/yes, sometimes/no)

Comparison with national average

80%

Overall, did you feel staff treated you with kindness and understanding while you were in the hospital? (Yes, always/yes, sometimes/no)

Higher

80% [86%]

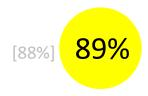
Was cultural support available when you needed it? (Yes, always/yes, sometimes/no)

About the same

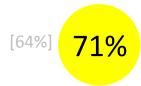
Lower

Percentage in highest category\*

# Additional questions



Before the operation did staff explain the risks and benefits in a way you could understand? (Yes, completely/yes, to some extent/no)

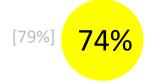


Did staff tell you how the operation went in a way you could understand?

(Yes, completely/yes, to some extent/no)



Did you have confidence and trust in the doctors treating you?
(Yes, always/yes, sometimes/no)



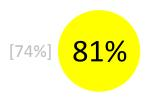
Did you have confidence and trust in the nurses treating you?
(Yes, always/yes, sometimes/no)

Comparison with national average




About the same

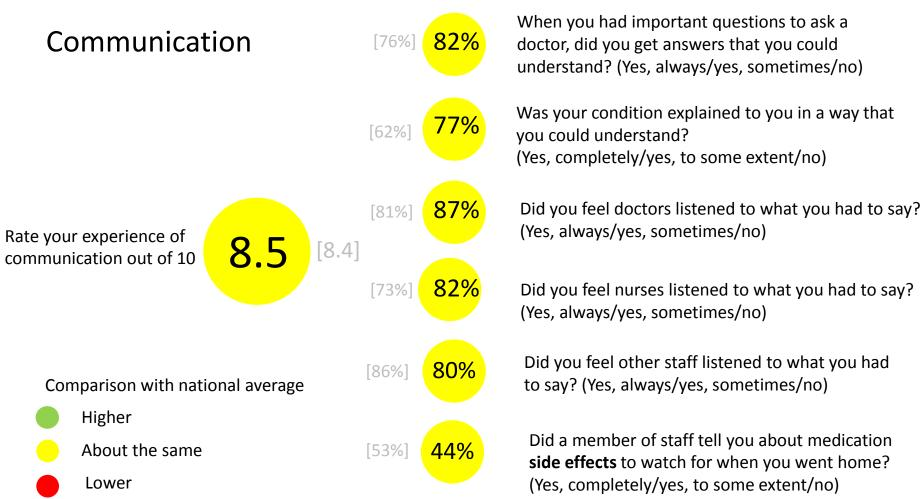




Did you have confidence and trust in the other members of the team treating you? (Yes, always/yes, sometimes/no)

Response rate 41% [40%]



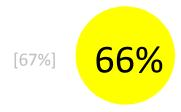


<sup>\*</sup> Excludes N/A

Response rate 41% [40%]

Partnership

Percentage in highest category\*



Were you involved as much as you wanted to be in decisions about your care and treatment? (Yes, definitely/yes, to some extent/no)

Rate your experience of partnership out of 10



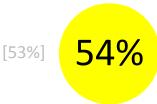
[8.5]

Comparison with national average



About the same

Lower

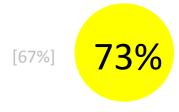


Did the hospital staff include your family/whānau or someone close to you in discussions about your care? (Yes, always/yes, sometimes/no)

Response rate 41% [40%]

Coordination

Percentage in highest category\*




Were you given conflicting information by different staff members eg, one staff member would tell you one thing and then another would tell you something different? (No/yes, sometimes/yes, always)

Rate your experience of coordination out of 10



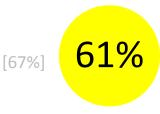
[8.5]

Comparison with national average



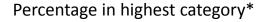
About the same

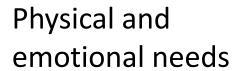


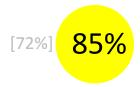


Do you feel you received enough information from the hospital on how to manage your condition after your discharge? (Yes, definitely/yes, to some extent/no)

Response rate 41% [40%]








[85%]

[92%]

100%

If you needed help from the staff getting to the toilet or using a bedpan, did you get it in time? (Yes, always/yes, sometimes/no)



Do you think the hospital staff did everything they could to help control your pain? (Yes, definitely/yes, to some extent/no)

out of 10 [8.7]91% [90%]

Overall, did you feel staff treated you with respect and dignity while you were in the hospital? (Yes, always/yes, sometimes/no)

#### Comparison with national average

Overall, did you feel staff treated you with kindness and understanding while you were in the hospital? (Yes, always/yes, sometimes/no)



Was cultural support available when you needed it? (Yes, always/yes, sometimes/no)

About the same

Lower

#### Response rate 41% [40%]

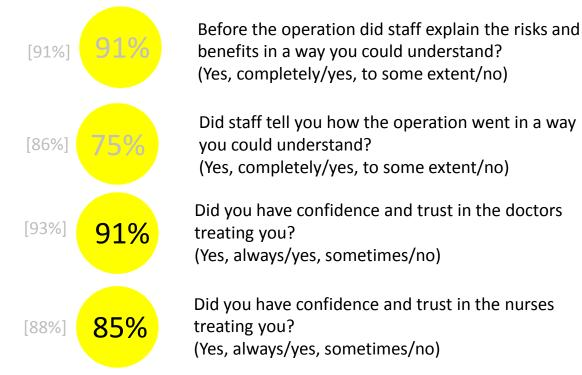
# Wairarapa DHB

Percentage in highest category\*

91%

[87%]

# Additional questions



Comparison with national average




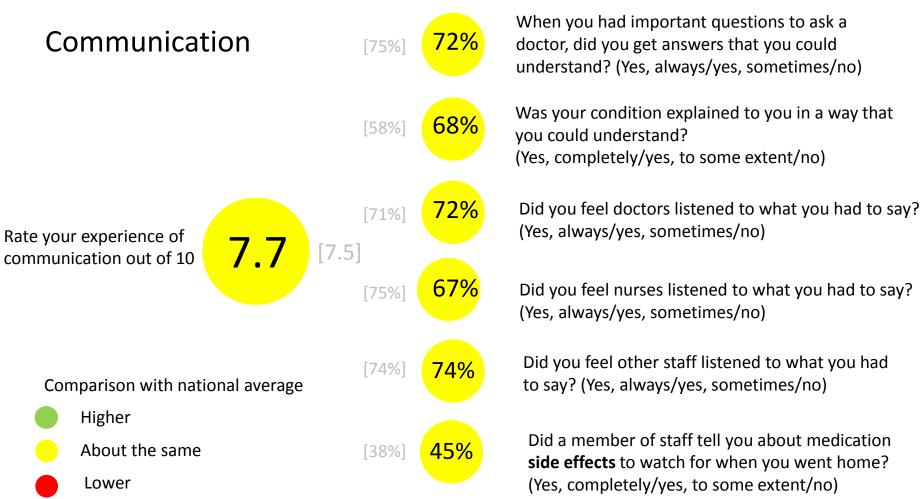
About the same

Lower

Did you have confidence and trust in the other members of the team treating you? (Yes, always/yes, sometimes/no)

Response rate 43% [17%]



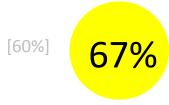


<sup>\*</sup> Excludes N/A

Response rate 43% [17%]

Partnership

Percentage in highest category\*



Were you involved as much as you wanted to be in decisions about your care and treatment? (Yes, definitely/yes, to some extent/no)

Rate your experience of partnership out of 10




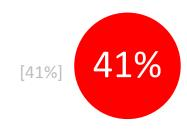
[7.5]

Comparison with national average



About the same





Did the hospital staff include your family/whānau or someone close to you in discussions about your care? (Yes, always/yes, sometimes/no)

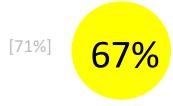
Grey text in current figures indicates fewer than 30 responses August 2014 figures in parenthesis

\* Excludes N/A

Response rate 43% [17%]

Coordination

Percentage in highest category\*




Were you given conflicting information by different staff members eg, one staff member would tell you one thing and then another would tell you something different? (No/yes, sometimes/yes, always)

Rate your experience of coordination out of 10




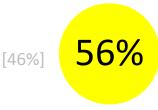
[7.5]

Comparison with national average



About the same

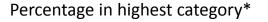


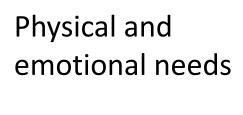


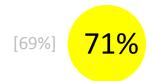
Do you feel you received enough information from the hospital on how to manage your condition after your discharge?

(Yes, definitely/yes, to some extent/no)

Response rate 43% [17%]



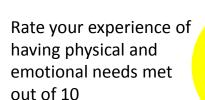


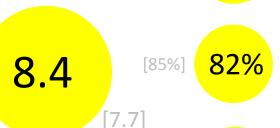


70%

78%

If you needed help from the staff getting to the toilet or using a bedpan, did you get it in time? (Yes, always/yes, sometimes/no)





[82%]

[67%]

[76%]

Do you think the hospital staff did everything they could to help control your pain? (Yes, definitely/yes, to some extent/no)

Overall, did you feel staff treated you with respect and dignity while you were in the hospital? (Yes, always/yes, sometimes no)

#### Comparison with national average



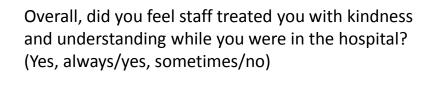
Higher



About the same



Lower



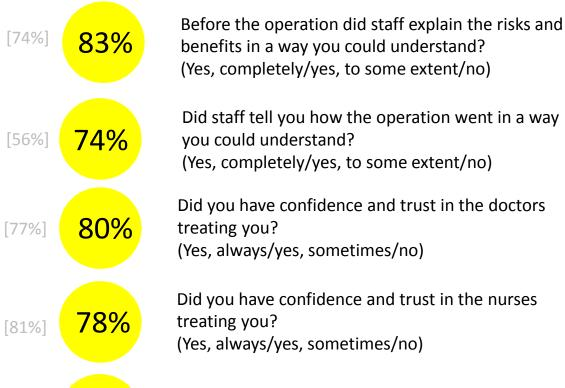
Was cultural support available when you needed it? (Yes, always/yes, sometimes/no)

79%

[76%]

#### Percentage in highest category\*

# Additional questions



Comparison with national average

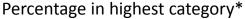


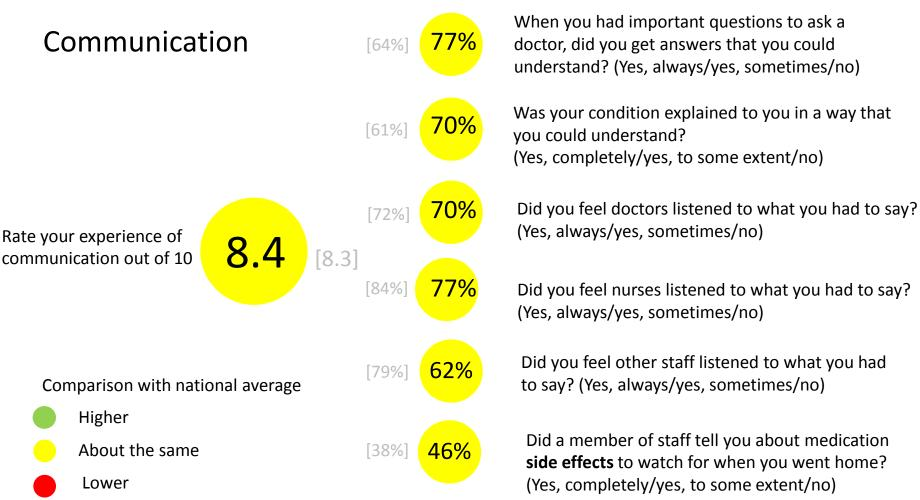
About the same

Lower

Did you have confidence and trust in the other members of the team treating you? (Yes, always/yes, sometimes/no)

Response rate 25% [30%]



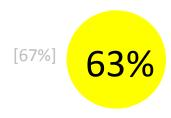


<sup>\*</sup> Excludes N/A

Response rate 25% [30%]

Partnership

Percentage in highest category\*




Were you involved as much as you wanted to be in decisions about your care and treatment? (Yes, definitely/yes, to some extent/no)

Rate your experience of partnership out of 10



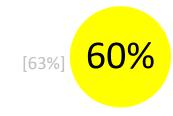
[8.5]

Comparison with national average







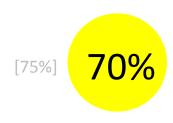


Did the hospital staff include your family/whānau or someone close to you in discussions about your care? (Yes, always/yes, sometimes/no)

Response rate 25% [30%]

Coordination

Percentage in highest category\*




Were you given conflicting information by different staff members eg, one staff member would tell you one thing and then another would tell you something different? (No/yes, sometimes/yes, always)

Rate your experience of coordination out of 10

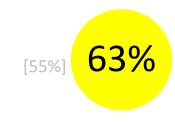


Comparison with national average



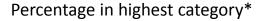
About the same

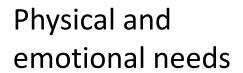


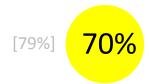


Do you feel you received enough information from the hospital on how to manage your condition after your discharge? (Yes, definitely/yes, to some extent/no)

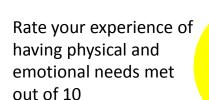
Response rate 25% [30%]

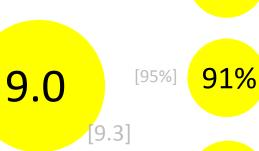






If you needed help from the staff getting to the toilet or using a bedpan, did you get it in time? (Yes, always/yes, sometimes/no)





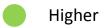
[78%]

[72%]

Do you think the hospital staff did everything they could to help control your pain? (Yes, definitely/yes, to some extent/no)

Overall, did you feel staff treated you with respect and dignity while you were in the hospital? (Yes, always/yes, sometimes/no)

#### Comparison with national average

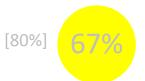


About the same

Lower



88%



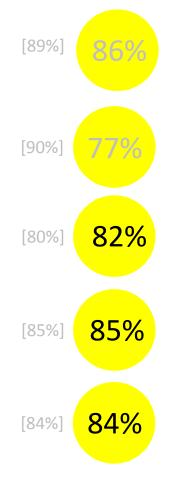
Overall, did you feel staff treated you with kindness and understanding while you were in the hospital? (Yes, always/yes, sometimes/no)

Was cultural support available when you needed it? (Yes, always/yes, sometimes/no)

Response rate 25% [30%]

Percentage in highest category\*

# Additional questions



Before the operation did staff explain the risks and benefits in a way you could understand? (Yes, completely/yes, to some extent/no)

Did staff tell you how the operation went in a way you could understand? (Yes, completely/yes, to some extent/no)

Did you have confidence and trust in the doctors treating you?

(Yes, always/yes, sometimes/no)

Did you have confidence and trust in the nurses treating you?

(Yes, always/yes, sometimes/no)

Did you have confidence and trust in the other members of the team treating you? (Yes, always/yes, sometimes/no)

Grey text in current figures indicates fewer than 30 responses August 2014 figures in parenthesis

Comparison with national average

Higher

Lower


About the same

Percentage in highest category\*

#### Communication



Comparison with national average



About the same

Lower



When you had important questions to ask a doctor, did you get answers that you could understand? (Yes, always/yes, sometimes/no)



Was your condition explained to you in a way that you could understand? (Yes, completely/yes, to some extent/no)



Did you feel doctors listened to what you had to say? (Yes, always/yes, sometimes/no)



Did you feel nurses listened to what you had to say? (Yes, always/yes, sometimes/no)



Did you feel other staff listened to what you had to say? (Yes, always/yes, sometimes/no)



Did a member of staff tell you about medication **side effects** to watch for when you went home? (Yes, completely/yes, to some extent/no)

<sup>\*</sup> Excludes N/A. Grey text indicates fewer than 30 responses

### Partnership

Percentage in highest category\*

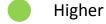


Were you involved as much as you wanted to be in decisions about your care and treatment? (Yes, definitely/yes, to some extent/no)

Rate your experience of partnership out of 10



Comparison with national average



About the same





Did the hospital staff include your family/whānau or someone close to you in discussions about your care? (Yes, always/yes, sometimes/no)

#### Coordination

Percentage in highest category\*

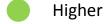


Were you given conflicting information by different staff members eg, one staff member would tell you one thing and then another would tell you something different? (No/yes, sometimes/yes, always)

Rate your experience of coordination out of 10



Comparison with national average



About the same

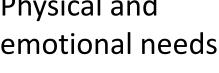
Lower



Do you feel you received enough information from the hospital on how to manage your condition after your discharge? (Yes, definitely/yes, to some extent/no)

Percentage in highest category\*


### Physical and emotional needs



Rate your experience of having physical and emotional needs met out of 10



Comparison with national average



About the same

Lower



If you needed help from the staff getting to the toilet or using a bedpan, did you get it in time? (Yes, always/yes, sometimes/no)



Do you think the hospital staff did everything they could to help control your pain? (Yes, definitely/yes, to some extent/no)



Overall, did you feel staff treated you with respect and dignity while you were in the hospital? (Yes, always/yes, sometimes/no)



Overall, did you feel staff treated you with kindness and understanding while you were in the hospital? (Yes, always/yes, sometimes/no)



Was cultural support available when you needed it? (Yes, always/yes, sometimes/no)

<sup>\*</sup> Excludes N/A. Grey text indicates fewer than 30 responses

Percentage in highest category\*

# Additional questions



Before the operation did staff explain the risks and benefits in a way you could understand? (Yes, completely/yes, to some extent/no)



Did staff tell you how the operation went in a way you could understand? (Yes, completely/yes, to some extent/no)



Did you have confidence and trust in the doctors treating you? (Yes, always/yes, sometimes/no)



Did you have confidence and trust in the nurses treating you?
(Yes, always/yes, sometimes/no)



Did you have confidence and trust in the other members of the team treating you? (Yes, always/yes, sometimes/no)

- Higher
- About the same
- Lower

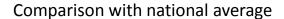
Comparison with national average

<sup>\*</sup> Excludes N/A. Grey text indicates fewer than 30 responses

#### Percentage in highest category\*

### Communication







About the same

Lower



When you had important questions to ask a doctor, did you get answers that you could understand? (Yes, always/yes, sometimes/no)



Was your condition explained to you in a way that you could understand? (Yes, completely/yes, to some extent/no)



Did you feel doctors listened to what you had to say? (Yes, always/yes, sometimes/no)



Did you feel nurses listened to what you had to say? (Yes, always/yes, sometimes/no)



Did you feel other staff listened to what you had to say? (Yes, always/yes, sometimes/no)



Did a member of staff tell you about medication **side effects** to watch for when you went home? (Yes, completely/yes, to some extent/no)

<sup>\*</sup> Excludes N/A. Grey text indicates fewer than 30 responses


### Partnership

Percentage in highest category\*




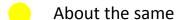
Were you involved as much as you wanted to be in decisions about your care and treatment? (Yes, definitely/yes, to some extent/no)

Rate your experience of partnership out of 10



Comparison with national average









Did the hospital staff include your family/whānau or someone close to you in discussions about your care? (Yes, always/yes, sometimes/no)


### Coordination

Percentage in highest category\*




Were you given conflicting information by different staff members eg, one staff member would tell you one thing and then another would tell you something different? (No/yes, sometimes/yes, always)

Rate your experience of coordination out of 10



Comparison with national average



About the same

Lower



Do you feel you received enough information from the hospital on how to manage your condition after your discharge? (Yes, definitely/yes, to some extent/no)

### Wes Coast DHB

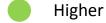
Percentage in highest category\*

# Physical and emotional needs

Rate your experience of having physical and emotional needs met out of 10



Comparison with national average



About the same

Lower



If you needed help from the staff getting to the toilet or using a bedpan, did you get it in time? (Yes, always/yes, sometimes/no)



Do you think the hospital staff did everything they could to help control your pain? (Yes, definitely/yes, to some extent/no)



Overall, did you feel staff treated you with respect and dignity while you were in the hospital? (Yes, always/yes, sometimes/no)



Overall, did you feel staff treated you with kindness and understanding while you were in the hospital? (Yes, always/yes, sometimes/no)



Was cultural support available when you needed it? (Yes, always/yes, sometimes/no)

<sup>\*</sup> Excludes N/A. Grey text indicates fewer than 30 responses

### West Coast DHB

Percentage in highest category\*

# Additional questions



Before the operation did staff explain the risks and benefits in a way you could understand? (Yes, completely/yes, to some extent/no)



Did staff tell you how the operation went in a way you could understand? (Yes, completely/yes, to some extent/no)



Did you have confidence and trust in the doctors treating you?
(Yes, always/yes, sometimes/no)



Did you have confidence and trust in the nurses treating you?

(Yes, always/yes, sometimes/no)



Did you have confidence and trust in the other members of the team treating you? (Yes, always/yes, sometimes/no)

- Higher
- About the same
- Lower

Comparison with national average

<sup>\*</sup> Excludes N/A. Grey text indicates fewer than 30 responses